# **Telecom Regulatory Authority of India**



# The Indian Telecom Services Performance Indicators Apr-Jun'04

# September 2004

TRAI House A-2/14, Safdarjung Enclave, Africa Avenue, New Delhi-110029

Tel. +91-11- 26103466 Fax . +91-11- 26103294 Web: www.trai.gov.in.

#### **CONTENTS**

#### **OBSERVATIONS: -**

(i) Introduction

(ii) Quarterly results at a glance

**Chapter One** : Performance of Fixed Service **Chapter Two** : Performance of Mobile Service

**Chapter Three**: Performance of Internet Service

**Chapter Four**: Performance of Other Value Added Services

(i) PMRTS (ii) VSAT

Chapter Five : Quality of Service (QOS) Performance

#### **TABLES:**

1.1 Subscribers Base of Fixed Services

- 1.2 Details of Public Call Offices (PCO)
- 1.3 Details of Village Public Telephones (VPT)
- 2.1 Subscriber Base of Mobile operators
- 2.2 Market Share of Mobile Service Providers
- 2.3 Growth pattern of Mobile Subscribers Base
- 3.1 Subscribers Base of Internet Service
- 4.1 Subscriber Base of Public Mobile Radio Trunking Service (PMRTS)
- 4.2 Subscriber Base of VSAT Service Providers

#### **ANNEXES:**

- 1.1 Details of Basic Service Licenses issued to private operators
- 2.1 List of Private Unified Access Service Providers
- 3.1 Growth Pattern of Internet subscribers
- 3.2 List of Internet Telephony Service Providers
- 4.1 Growth Rate of PMRTS subscribers
- 4.2 Growth Rate of VSAT Subscribers
- 5.1 Quality of Service Performance for Basic Services
- 5.2 Quality of Service Performance for Cellular Services
- 5.3 Quality of Service Performance for ISPs

#### (i) INTRODUCTION

- 1.1 This report provides an update on the growth trends for the telecom services for the period **April-June 2004.** It presents a broad perspective on the Telecom Services to serve as a reference document for various stakeholders, research agencies and analysts as an update over the previous reports, which pertained to financial year 2002-2003 and first, second, third and fourth quarters of financial year 2003-2004. Due to the Unified Access Service Regime, the details under mobile services combine both GSM & CDMA. The Fixed Service details also include WLL (F) and Village Public Telephones (VPTs). The summary of the growth pattern of Fixed, Mobile and Internet services in form of 'Quarterly results at a Glance' is given at the beginning of this compilation.
- 1.2 The information for this report has been collected from various telecom operators and service providers. TRAI collects performance-oriented data from various service providers on a quarterly basis to monitor the growth trend in the sector and to decide upon pro-active and suo motto measures to fuel the growth of the telecom services in the country. The data provided in this report is purely provisional and subject to change. TRAI regularly conducts review of its data collection programme to ensure that its processes remains appropriate/relevant in the rapidly growing telecom sector and are consistent with changing regulatory framework.
- 1.3 This quarterly report is available on the TRAI website (<a href="www.trai.gov.in">www.trai.gov.in</a>) and is updated on quarterly basis. Some of the suggestions made by stakeholders have been considered for modifying the report. Any further suggestions pertaining to this may please be addressed to S. N. Gupta, Advisor (CN), TRAI; Tel. 26167914, Fax. 26103294 and e-mail: trai09@bol.net.in.

\*\*\*\*\*

# (ii) Quarterly Results at a Glance Performance Indicators of Telecom Services for QE Jun 2004

#### A. Growth of Fixed & Mobile Services:-

A. Growth of Fixed & Mobile	FE 2003	QE Jun	FE 2004	QE Jun 2004	%age growth over Jun 2003 (12 months)	%age growth over last quarter (3 months)
1) Subscriber's Base (in milli	ons)					
i) Fixed Line including WLL(F)	41.48	41.38	42.84	43.51	5.15	1.56
ii) Mobile (GSM + CDMA)	13	17.32	33.69	37.8	118.24	12.20
Gross Total	54.48	58.70	76.53	81.31	38.52	6.25
2) Traffic (MOU) (minutes of	use/ sub/ı	month)				
i) Mobile (GSM)	222	266	322	*		
3) ARPU (Rs./sub/ month)						
i) Mobile (GSM)	537	522	436	*		
ii) Mobile (CDMA)			382	*		
4) Teledensity						
Population in million						
(Estimated)	1047	1050		1070		
i) Fixed including WLL(F)	3.96	3.94		4.07	3.18	
ii) Mobile (GSM + CDMA)	1.24	1.65	3.16	3.53	114.17	11.88
Gross Total	5.20	5.59	7.17	7.60	35.93	5.95

<sup>\*</sup> Information not made available by service providers

#### **B. Growth of Internet Services:-**

	FE 2003	QE Jun 2003	FE 2004		%age growth over Jun 2003 (12 months)	%age growth over last quarter (3 months)
1) Subscriber's Base (in mill	on)					
i) Internet	3.64	3.77	4.55	4.93	30.77	8.35
ii) Broadband	0.08	0.09	0.19	0.23	155.56	21.05
2) Minutes of Use (MOU)/ subs/month)			400			0.00
3) ARPU (Rs/subs/month)			406	250		-38.42
4) Internet Telephony MOU (in Million)			27.15	22.04		-18.82

# C. Performance of service providers during the quarter: -

# (I) Fixed Line including WLL(F) Subscribers Base(in Million)

1) Basic Service Providers	FE 2003	QE Jun 2003	FE 2004	QE Jun 2004	%age growth over Jun 2003 (12 months)	%age growth over last quarter (3 months)
BSNL	35.90	35.73	36.11	36.03	0.84	-0.22
MTNL	4.63	4.55	4.38	4.54	-0.22	3.65
Tata/ Hughes	0.45	0.54	1.00	1.32	144.44	32.00
Bharti	0.37	0.42	0.64	0.70	66.67	9.37
Reliance	0.00	0.0002	0.50	0.68	339900.00	36.00
HFCL	0.08	0.08	0.12	0.14	75.00	16.67
Shyam	0.05	0.06	0.09	0.099	65.00	10.00
Total	41.48	41.38	42.84	43.51	5.14	1.56

## (II) Mobile Services Subscriber Base (in Million)

Service Providers	FE 2003	QE Jun 2003	FE 2004	QE Jun 2004	%age growth over Jun 2003 (12 months)	%age growth over last quarter (3 months)
Reliance	0.54	2.4	7.26	8.18	240.83	12.67
Bharti	3.07	3.75	6.50	7.67	104.53	18.00
BSNL	2.29	3.22	5.53	6.17	91.61	11.57
Hutch	2.16	2.62	5.15	5.77	120.23	12.04
Idea	1.28	1.47	2.73	2.95	100.68	8.06
BPL Group	1.13	1.17	1.88	2.15	83.76	14.36
Others	0.73	0.78	1.29	1.17	50.00	-9.30
Spic						
E	0.64	0.71	1.21	1.30	83.10	7.44
Escotel	0.59	0.59	0.99	1.09	84.75	10.10
Tata/ Hughes	0.16	0.2	0.63	0.71	255.00	12.70
MTNL	0.35	0.35	0.46	0.54	54.29	17.39
HFCL	0.03	0.03	0.03	0.034	13.33	13.33
Shyam	0.03	0.03	0.03	0.027	-10.00	-10.00
Total	13.00	17.32	33.69	37.76	118.02	12.08

#### **Chapter One**

#### PERFORMANCE OF FIXED SERVICES

Subscriber Base crosses 43.5 million

#### 1.1 SUBSCRIBERS BASE: -

1.1.1 As on 30th June 2004, the Fixed lines were provided by 5 private operators in addition to incumbents BSNL and MTNL.

List of Fixed Service provider's along with their area of operation is given below:

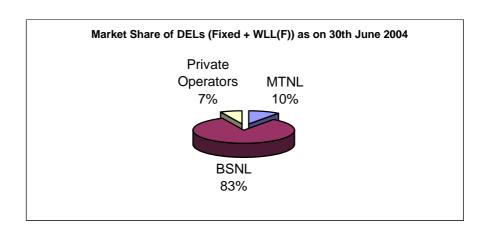
Table 1

S.No.	Name of the Service Provider	Area of Operation
1	BSNL	All India except Delhi & Mumbai
2	MTNL	Delhi & Mumbai
3	Bharti Group	MP, Delhi, Haryana, TN including Chennai, Karnataka
4	Tata Teleservices	Maharastra, AP, TN including Chennai, Karnataka, Gujarat, Delhi
5	HFCL Infotel	Punjab
6	Shyam Telelink	Rajasthan
7	Reliance Infocomm.	AP, Bihar, Delhi, Gujarat Haryana, HP, Karnataka, Kerala, MP, Maharashtra, Mumbai Orissa, Punjab, Rajasthan, TN incl. Chennai UP(E), UP(W), West Bengal, Kolkata

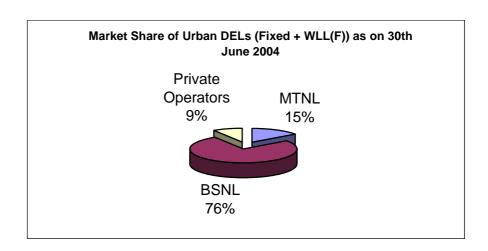
The information in this report is based on the data provided by the Fixed Service Providers. The operator-wise subscriber base is given in Table 1.1.

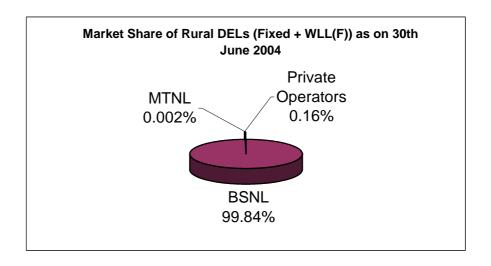
#### 1.1.2 Market Share of DELs

As on 30th June 2004, the total subscriber base of Fixed lines including WLL (F) & VPTs stood at 43.51 million. The incumbents BSNL and MTNL have 83 % and 10% market share respectively of the subscriber base, while all the five private operators have 7% share. In the current quarter the share of private operators have increased by 3% and the share of BSNL has declined by 2%.



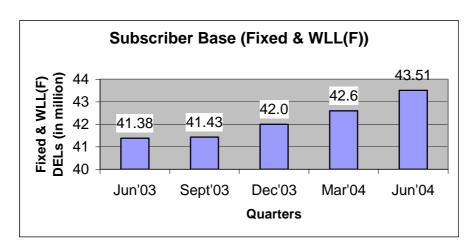
As on 30th June 2004 total urban DELs were 31.18 million and rural DELs including VPTs were 12.32 million. The market share of Fixed Service Providers in Urban DELs and Rural DELs is depicted in the chart below:

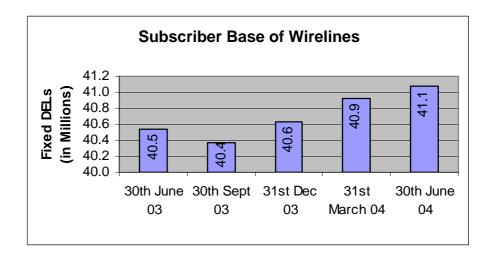


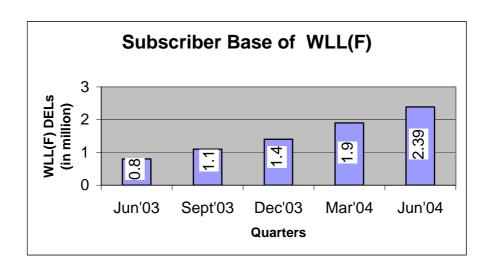


#### 1.1.3 Subscriber Base of Fixed & WLL(F) for last five quarters

The subscriber base of the Fixed service sector (including VPTs) for last five quarters is depicted in the bar chart below:



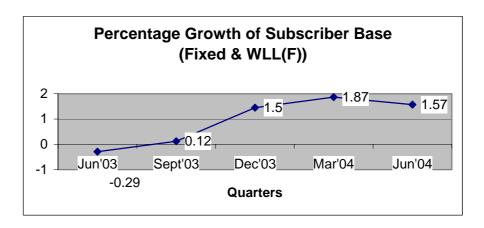


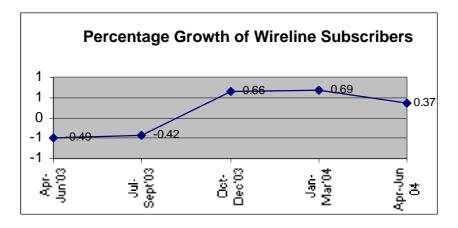


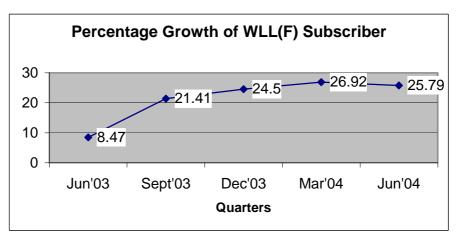
#### 1.1.4 Growth of DELs

The Fixed Service sector has registered a growth of 6,71,480 lines during the Quarter from 1<sup>st</sup> April 2004 to 30th June 2004. The actual number of DELs has increased from 4,28,42,607 as on 31<sup>st</sup> March 2004 to 4,35,14,087 as on 30th June 2004. The overall percentage of growth in subscriber base during the Quarter was 1.57% as depicted in Table below.

Average percentage growth rate of Fixed, Wireline and WLL(F) Subscribers





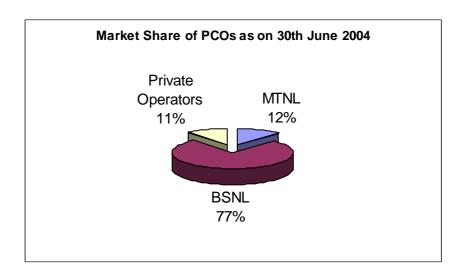


#### 1.2 Other Performance Indicators: -

#### 1.2.1 Public Call Offices:

During the current quarter 1,03,832 new PCOs have been added. Total number of PCOs in the country as on 30th June 2004 was 20,67,287. The contribution of BSNL was 15,97,482 i.e. 77% of the total PCOs. The contribution of MTNL and other private operators was 2,49,642 (12 %) and 2,20,163(11%) respectively.

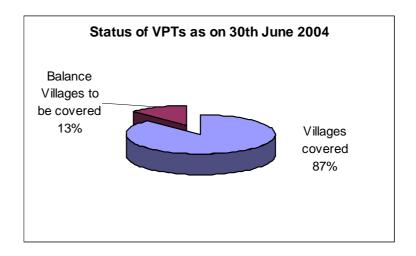
Operator-wise (BSNL / MTNL / Private Operators) market share of PCO is depicted in the chart below. Operator-wise details of PCOs are available at **Table 1.2.** 



#### 1.2.2. Village Public Telephones:

During the quarter ending 31<sup>st</sup> March 2004 there were 5, 22,307 VPTs in the country whereas by the end of this quarter, the total number of VPTs marginally increased to 5,29,263. Thus 6956 VPTs have been added during the current quarter. The total number of villages left uncovered, as on 30th June 2004 were 85228, out of a total of 6,07,491 villages. During the quarter BSNL has added 4278 VPTs. Among the private operators 135 VPTs have been added during the quarter by M/s HFCL Infotel Ltd.

Operator-wise details of Village Public Telephones as on 30<sup>th</sup> June 2004 and additions during the quarter ending 30<sup>th</sup> June 2004 is available at **Table 1.3.** 



\*\*\*\*\*

### **Chapter Two**

#### **Performance of Mobile Services**

Subscriber Base crosses 37.5 million.

#### **PART A**

**2.0 Details of service providers:** - Following operators were providing cellular mobile (GSM) service (in addition to 6 operators as shown in 1.1 of Chapter 1 providing Mobile (CDMA) services) in the respective service areas: -

Service Provider	Service Area	No. of Circles
	Andhra Pradesh, Karnataka, Punjab, Delhi,	
	UP(W), MP, Maharashtra, Gujarat, Himachal	
	Pradesh, Mumbai, Tamil Nadu, Kerala, Haryana,	16
Bharti	Chennai, Kolkata and Rajasthan	
	Delhi, Kolkata, Mumbai, Andhra Pradesh,	
	Karnataka, Chennai, Gujarat, Punjab, Haryana,	
Hutch	Rajasthan, UP(E)	11
MTNL	Delhi, Mumbai	2
	Gujarat, Madhya Pradesh, Andhra Pradesh,	
Idea	Maharashtra, Delhi	5
	Madhya Pradesh, West Bengal, Himachal	
Reliance	Pradesh, Assam, Bihar, Orissa, NE	7
BPL	Mumbai, Maharashtra, Kerala, Tamil Nadu	4
Aircel	Tamil Nadu, Chennai	2
Spice	Punjab, Karnataka	2
	Andhra Pradesh, Karnataka, Punjab, UP(W),	
	Madhya Pradesh, Maharashtra, Gujrat, Himachal	
	Pradesh, Tamil Nadu, Kerala, Haryana, Chennai,	
	Kolkata, UP(E), Rajasthan, West Bengal, Bihar,	21
BSNL	Orissa, North-East, Assam, J&K	
Escotel	Kerala, Haryana, UP(W)	3

In addition, all the Basic Service Operators migrated to Unified Access service & are providing mobile service. Circle-wise details of Private Unified Access Service Providers at the end of the quarter are given at Annex 2.1.

All the service areas of the country have mobile operators ranging from 3 to 7.

#### 2.1 Growth of Subscribers Base: -

#### 2.1.1 **Subscribers Base**

The Mobile service has achieved 37.8 million subscriber mark at the end of quarter ending on 30<sup>th</sup> June 2004, as against 33.7 millions at the end of March 2004.

#### 2.1.2 Addition in Subscribers Base

Approximately 4.10 lakhs subscribers were added during April-June, 2004 quarter as against 5.25 lakhs subscribers added during the previous quarter.

#### 2.1.3 Growth Rate

All India growth rate in the quarter ending June, 2004 was 12.2% as compared to 18.46% during the quarter ending March, 2004.

#### 2.1.4 Company wise Market Share:

a) The Subscriber Base of different Mobile operators is given in Table 2.1. The top five Mobile operators on the basis of market share are as under: -

(in Lakhs)

			(111 = 411110)
Mobile Group	Subscribers on June, 04	Market Share	Technology Used
Reliance Grp	81.79	21.7	GSM & CDMA
Bharti Grp	76.72	20.3	GSM
BSNL	61.72	16.3	GSM & CDMA
Hutchison Grp	57.71	15.3	GSM
IDEA Grp	29.56	7.8	GSM

The details of operator-wise subscribers of GSM and CDMA are given in Table 2.2.

b) Distribution of Subscriber Base and market share as on June'04 among Metros, Circles A to C is given in Table 2.3.

#### 2.1.5 Change in Market Structure

M/s Bharti Televentures Ltd has acquired 67.5% stake in M/s Hexacom India Ltd in Rajasthan and now they are providing services in 16 circles with Unified Access Service License in 22 circles except one circle i.e. North East. Reliance Group is also having Unified Access Service License in 22 circles except one circle i.e. Jammu and Kashmir and is also providing services in all the 22 circles. M/s BSNL is providing Unified Access Services in 21 circles.

#### **PART B**

#### 2.2 Mobile Tariff Trends: -

#### 2.2.1 Minimum tariff in Mobile Services for the quarter ending June 2004

Trends in tariffs on the basis of known weights for key parameters: - The minimum charge (amongst tariffs reported from all circles) available for local calls for Mobile service have been calculated for pots-paid assuming 400 minutes of usage (both incoming and outgoing) per month.

#### 2.2.7 Minimum effective charge for local calls (Rs. per minute)

Service	Mar-04	Jun-04	% decline over the last quarter
Mobile	0.44	0.44	0

#### Assumptions:

- 1) Outgoing usage has been distributed in 70:25:5 for Fixed: Cellular: WLL (M).
- 2) 70:30 ratio has been applied for peak: off-peak hours.
- 3) 60% of the total usage has been attributed to incoming calls.
- 4) Average holding time for local calls has been taken as 2 minutes.
- 5) Interest on security deposit & advance month rental has been take @ 8% p.a.

There has been no change in the minimum effective charge for mobile services during the quarter under review as compared to the previous quarter.

\*\*\*\*\*

#### **Chapter Three**

#### **Performance of Internet Services**

Subscribers base nears 5 million mark

#### 3.1 Service Providers & Subscribers Base: -

Around 189 Internet Service Providers were operational during quarter ending June 2004. Bharat Sanchar Nigam Ltd (BSNL) has retained its top position and reported a subscriber base of 12,75,522 against 11,28,172 during the last quarter. Videsh Sanchar Nigam Limited has moved up to second position from fourth position with a subscriber base of 9,25,062 against 6,00,509. Mahanagar Telephone Nigam Limited (MTNL) moved down to third position and reported a subscriber's base of 8,48,267 against 6,91,717 subscribers during the last quarter. (ref Table 3.1).

The reported subscriber base has touched 49.26 lakhs as on quarter ending 30<sup>th</sup> June, 2004 as compared to 45.49 lakhs during the preceding quarter registering an increase of 8.28 % during the quarter.

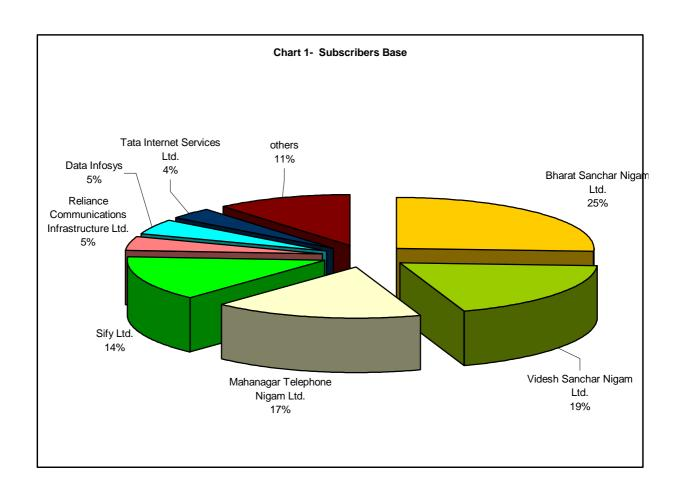
#### 3.2 Internet Telephony: -

The Internet Telephony was thrown open for Internet service provider's w.e.f 1<sup>st</sup> April'02. DOT has given permission to 121 ISPs to offer Internet Telephony services as on June,2004, and as per the report submitted to TRAI, 43 ISPs have started Internet Telephony services, the list of these is enclosed at Annex 3.2. Total minutes of the use for Internet Telephony during the quarter were 22.04 million.

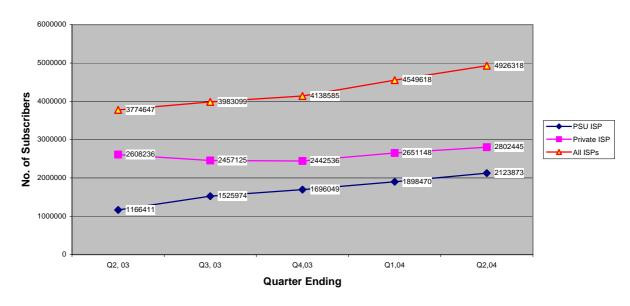
#### 3.3 Market Share: -

Bharat Sanchar Nigam Ltd (BSNL) has retained its top position and reported a subscriber base of 12,75,522 against 11,28,172 during the last quarter. Videsh Sanchar Nigam Limited has moved up to second position from fourth position with a subscriber base of 9,25,062 against 6,00,509. Mahanagar Telephone Nigam Limited (MTNL) moved down to third position and reported a subscriber's base of 8,48,267 against 6,91,717 subscribers during the last quarter. M/s Sify Ltd. moved down from third to fourth position during the quarter and has reported a subscriber base of 6,93,181. Reliance Infocomm has reported a subscriber base of 2,24,345 and remained at fifth place during the quarter ending 30<sup>th</sup> June,2004.

Among PSU owned ISPs, M/s BSNL has reported a subscriber's base of 12,75,522 during the quarter ending 30<sup>th</sup> June,2004 as against 11,28,172 during the previous quarter registering an increase of 13.06%. M/s MTNL have reported a subscriber base of 8,48,267 against the subscriber base of 7,69,434 reported during the previous quarter, registering an increase of 10.24 %.



**Chart-2 Growth Trends** 



### 3.4 Leased Lines Connectivity: -

The number of Leased Lines connections was 11,581 during quarter ending 30<sup>th</sup> June,2004.

#### 3.5 Cyber Cafes/Community Internet Centres (CIC): -

There existed 10417 Cyber Cafes during the quarter ending 30<sup>th</sup> June,2004, out of which 9237 have been franchised by the ISPs and 1090 are non-franchised.

#### 3.6 High Speed Connectivity: -

The number of 'Always-On' highspeed subscribers has reached 2,26,203 showing a growth of 21% over the previous quarter.

#### 3.7 Minutes of use per subscriber: -

As reported by 44 ISPs the average minutes of use per subscriber/ month was approximately 400.

#### 3.8 Average Revenue Per User (ARPU) for ISPs: -

A total of approx. Rs 339 crores revenue has been reported during the quarter. The Average Revenue Per User (ARPU) per month for Internet usage was of the order of Rs 250.

#### 3.9 International connectivity: -

The bandwidth owned by various IGSP for their ISP operations and Leased lines was reported to be 3.5 GB for downlink and 3.2 GB for uplink.

\*\*\*\*\*

#### **Chapter Four**

#### **Performance of Other Value Added Services**

Growth trend continues

#### 4.1 Public Mobile Radio Trunked Service (PMRTS): -

Public Mobile Radio Trunked Service (PMRTS) is being provided by 15 operators in 19 service areas.

#### 4.1.1 Performance during the Quarter Ending 30<sup>th</sup> June 2004:

- ➤ The subscriber base of PMRTS decreased from 25474 in March 2004 to 25409 in June 2004 registering a negative growth rate of 0.26%.
- ➤ After a gap of 4 quarters from Sept.,2002,the PMRTS industry has registered a modest growth in the last three quarters.
- ➤ Delhi, Mumbai, Bangalore and Chennai together account for 70% of market share of the total subscribers. Delhi leads the tally with the market share of 8650 subscribers followed by Mumbai and Bangalore with the market share of 3526 and 3486 subscribers respectively.
- Procall Ltd. leads the tally of subscribers with a subscriber base of 7596 followed by Arvind Mills and Quick Calls Pvt. Ltd with a subscriber base of 6524 and 3593 respectively.
- In the present quarter Mumbai has added maximum number of subscribers (387). This is followed by Bangalore (139)
- In the present quarter, Iconet Communication Pvt. Ltd. has terminated their services.
- ➤ Hofintel and ITI Ltd. have not submitted their report since quarter ending June, 2003.

The subscriber base of service providers of PMRTS is given in Table 4.1.

#### 4.2 VSAT services: -

VSAT services are being provided by 11 VSAT service providers.

- 4.2.1 Performance during the quarter ending 30<sup>th</sup> June 2004:
  - In the present quarter, there was an addition of 3026 new subscribers. The total number of subscribers increased from 27601 in March, 2004 to 30627 in June 2004 registering a growth of 10.96% against the growth rate of 18.31% in quarter ending March, 2004.
  - ➤ Hughes Escorts Communications Ltd. (HECL) remained the market leader with 9955 VSAT subscribers followed by HCL Comnet with 9581, Comsat Max with 4085 and Bharti BT with 4053 VSAT subscribers respectively.
  - > Hughes Escorts Communications Ltd. (HECL) added the maximum number of new connections 1560 with a percentage growth rate of 18.58%.
  - Comsat Max had negative growth of 2.97% in this quarter.

The number of subscribers of each service providers from quarter ending 30<sup>th</sup> Sep, 2003 to 30<sup>th</sup> June 2004 along with the Market Share in terms of percentage of subscribers as on 30.06.2004 is given in Table 4.2.

\*\*\*\*\*\*

#### **Chapter Five**

#### **Quality of Service (QOS) Performance**

# 5.1 Quality of Service performance of Basic Service Operators for the Quarter Ending June 2004: -

Based on Quality of Service Parameters reported by Basic Service Operators for the quarter ending June 2004, the information on QoS parameters is attached to this report as Annex 5.1.

From perusal of the report (Annex 5.1) following points emerge: -

(1) Provision of telephone within 7 days for exchange areas declared "On Demand".

Only Shyam Telelink (Rajasthan) and Reliance Infocom Limited have met the TRAI's benchmark. The performance of MTNL (Mumbai), Tata (KTK) and BSNL (Most of the circles) is way below the benchmark of 100%.

(2) Fault incidences per month per 100 telephones (should be less than 3 Fault per 100 phones per month)

Only Bharti (Delhi & Haryana) and Tata (except Maharashtra & mumbai) have met the prescribed benchmark of <3 in all service areas.

(3) Percentage of faults repaired by next working day ( should be >90%)

16 out of 26 circles of BSNL have met the TRAI's QoS benchmark on Fault Repair by next working day. MTNL (Delhi & Mumbai) has failed to meet the specified QoS benchmarks. Among the private service providers except Tata (Karnataka) and HFCL (Punjab), all others have met the stipulated benchmark.

(4) Mean Time to repair (MTTR) (should be <8hrs.)

Only 6 out of 26 circles of BSNL have met the benchmark. MTNL (Delhi & Mumbai) have failed to meet the benchmark. All private BSOs have met the benchmark in their respective circles.

(5) Grade of Service for junction between local exchanges (should be < 0.002)

Grade of Service not reported by BSNL. MTNL (Delhi & Mumbai) have achieved the desired benchmark. Among the private operators, Tata (Gujarat) and Bharti (Delhi & Haryana) have not met the stipulated benchmark.

#### (6) Call Completion Rate in local network (should be >65%)

11 out of 26 of BSNL and MTNL (Delhi and Mumbai) have not met the OoS benchmark. Among the private Operators HFCL (PB), Shyam Telelink (RJ), Bharti (TN), Tata (AP, chennai) & Reliance (except Orissa, UP-E, UP-W, HR, RJ, PB, DL, BR) have achieved the desired QoS benchmark.

# (7) Metering and Billing credibility (Not more than 0.1% of bills should be disputed over a billing cycle

Only 6 out of 26 circles of BSNL have not met the overall QOS benchmark on disputed bills. These circles are Gujarat, MP, NE-I, Orissa, HP & Chennai. MTNL (Delhi & Mumbai) has also not met the same. Among the Private Operators, TATA and Bharti (except in TN & KTK) have not met the QoS benchmark.

# (8) Operator assisted Trunk Calls ( Urgent calls should be answered within 1 hr and Ordinary calls within 2 Hrs.)

For urgent operator assisted Trunk calls BSNL and MTNL have failed to meet the benchmark in all the circles. Among the private operators TATA (MP) and Bharti, (TN) have met the QoS benchmark.

For Operator assisted ordinary trunk calls BSNL (All circles ) and MTNL (Delhi, Mumbai) have failed to meet the QOS benchmark. Among the private operators only TATA has met the benchmark in MH, KTK & Gujarat circles. Reliance has not reported this parameter.

# (9) Customer Care: Promptness in attending 95% of customers requests (Benchmarks for Shifts, Closures and providing additional facilities are <3 days, <24 hours and <24hours respectively)

#### (i) Shifts:-

BSNL (Except in A&N) have failed to meet the requirement on customer care in all circles (Shifts). MTNL(Delhi, Mumbai) have also failed to meet the requirement on Customer care. Among the private operators only Shyam Telelink and Reliance (all circles) have met the QOS benchmark on Customer Care (Shifts).

#### (ii) Closures:-

As regards 'Closures' these figures are not available for BSNL. MTNL (Delhi & Mumbai) has met the benchmark. Among the private operators except Bharti (KTK, Delhi), Tata (KTK, Mumbai, MH, Delhi, AP) and HFCL, (Punjab) have met the stipulated benchmark.

#### (iii) Additional Facility:-

BSNL has not reported the figure for additional facility. MTNL(Delhi and Mumbai) have failed to meet the QOS benchmark. Bharti (MP, TN, HR, KTK, Delhi), Tata & Shyam (RJ), have not met the QoS benchmark.

M/s Reliance has reported 100% promptness in all circles for attending customer requests regarding shifts, closers and additional facilities.

#### (10) Percentage of repeat faults (should be <1%)

In case of Repeat faults, BSNL in all circles (except in Assam, TN, UTTR) & MTNL (Delhi & Mumbai) have failed to meet the QOS benchmark. Among the private Operators Reliance, HFCL, Bharti and Tata (except Delhi, Gujarat, TN) are within TRAI's benchmark limits.

#### 5.2 Quality of Service performance of Cellular Mobile Service Providers: -

- a) In this quarter all Cellular Mobile Service Providers have submitted their QoS report to TRAI.
- b) Tata indicom WLL (M) has migrated to 10 digits numbering plan, in 8 service areas and submitted the PMR on the format prescribed for Cellular Mobile Service Providers. Hence, Tata indicom has been included in the list of CMSPs in this quarter.

The summary of status of the service providers who have not met the benchmarks in this quarter as compared to previous quarter is given in the following table:

Sr. No.	Parameter	Benchmark	No. of ope	
			This	Previous
			Quarter	Quarter
			Out of 78	Out of 69
1.	No. of faults (per 100 subscribers per	<1	16	9
2	Faults cleared within 24 hrs	100.00%	29	26
3	Accumulated down time of	<24 hrs	11	13
	community isolation			
4	Call Success Rate (within licensee's own network)	>99%	35	24
5	Service Access Delay	Between 9 to 20 Sec	0	0
6	Call Drop Rate	<3.0%	1	1
7	% of connection with good voice quality	>95%	11	8
8	Complaints per 100 bills issued	<0.1%	35	23
9	% of complaints resolved with 4 weeks	100.00%	9	10
10	Period of all refunds/payment due to customers from the date of resolution of complaints as in (ii) above	<4 weeks	4	3

#### 5.2.1 The analysis of QoS of 78 CMSPs is as under: -

- i) From the table, it is observed that out of ten only three parameters namely Accumulated down time of community isolation, Call Drop Rate, and %age of complaints resolved within 4 weeks are showing improvement in the performance as compared to previous quarter.
- ii) No. of faults (per 100 subscribers) for BSNL, Kolkata is 3.90%, which is way beyond the stipulated benchmark of TRAI <1%.
- For the parameter "Fault cleared within 24 hrs" the performance of BSNL (MH, UP (W), HP, KOLKATA) Haxacom (RAJ), BPL (MH) and TATA (AP, Delhi) are 71%, 82%, 71.30%, 73.70%, 54.13%, 62% and 84%, 84% respectively, which is way below the stipulated benchmark of 100%.
- The Call Success Rate for BSNL (MH, KR) and Bharti cellular (MH & Goa) are 85.60%, 87.40% and 89.14% respectively, which is much below the benchmark of 99%.
- v) No. of Complaints per 100 bills issued for BSNL (MH, KTK, KR, PB, RJ, HP, KOLKATA), Hutchison Essar (AP) and TATA (GJ, Mumbai) are 1.6%, 3.1%, 1.6%, 6.7%, 1.2%, 1.2%, 1.5%), 2.13%, 1.82% and 3.12% respectively, which is way beyond the benchmark of 0.1%.

#### **5.2.2 Details of Quality of service:**

**Detail of performance related to** fault incidence and repair, network performance and billing complaints **are available at** Annex 5.2.

#### 5.3 Quality of Service Performance of Internet Service Providers: -

- 5.3.1 The annex 5.3 indicates the Quality of Service achieved by Top 20 ISPs during the quarter: It is observed that most of the ISPs are able to meet the benchmarks, barring one or two cases.
- 5.3.2 The observations on QOS Benchmarks is as follows:

#### 5.3.2.1 **Service Activation Time:**

All the ISPs have met the benchmark of 6 hrs.

#### **5.3.2.2** Time to Access:

ISPs are required to achieve the benchmark 30 sec. All ISPs except one have met this target in this quarter.

#### 5.3.2.3 Probability of Accessing the ISP Node:

ISPs are required to maintain the parameter of 80% for the first attempt, 90% for the second attempt and 99% for the third attempt. All the ISPs are able to meet this benchmark.

#### 5.3.2.4 **ISP Node unavailability**:

ISP Nodes unavailability should not exceed 30 minutes in a month. All the ISPs are able to achieve this benchmark.

#### 5.3.2.5 **Grade of Service**:

ISPs are required to maintain the Grade of Service on the link connecting PSTN node to the ISP node as 1 in 100. One ISP (Trak Online Net India Pvt. Ltd.) has not able to meet the target, another ISP (Reliance Communications Infrastructure Ltd.) has informed that the information regarding the above mentioned benchmark can not be provided as the BSO has not given the information to them.

#### 5.3.2.6 **Mean Time to Restore (MTTR):**

As per clause 1.9 schedule 'C' of ISP license, ISPs are required to rectify 90% of faults resulting due to subscriber complaints within 24 hours and 99% within three days.

All the ISPs have been rectifying the fault within stipulated period of three days.

\*\*\*\*\*

Table 1.1 Subscriber Base of Fixed Services

	Operator wise details of Subscriber base as on 30 <sup>th</sup> June 2004								
Sr. No.	BSO	Area of Operation	30t	h June 2004					
			Urban	Rural	Total				
1	BSNL	All India (except Delhi & Mumbai)	23719306	12313020	36032326				
2	MTNL	Delhi & Mumbai	4543464	191	4543655				
3	Bharti Group	MP, Delhi, Haryana, Tamil Nadu including Chennai, Karnataka	703823	607	704430				
4	Tata Teleservices	Maharastra, AP, Tamil Nadu, Karnataka, Gujarat, Delhi, Chennai	1315481	4061	1319542				
5	HFCL Infotel	Punjab	138284	968	139252				
6	Shyam Telelink	Rajasthan	96248	3010	99258				
7	Reliance Infocom	AP, Bihar, Delhi, Gujarat, Haryana, HP, Karnataka, Kerala, MP, Maharashtra, Mumbai, Orissa, Punjab, Rajasthan, Tamil Nadu incl. Chennai UP(E), UP(W), West Bengal, Kolkata	663662	11962	675624				
	6	Frand Total	31180268	12333819	43514087				

Table 1.2

Details of Public Call Offices (PCO)

S. No	Service Providers	Area of Operation	PCOs as on 30.06.04	PCOs Added during the quarter
1	BSNL	All India (except Delhi & Mumbai)	1597482	77796
2	MTNL	Delhi & Mumbai	249642	9988
3	Bharti	MP, Delhi, Haryana, Tamil Nadu Including Chennai, Karnataka	78577	4708
4	HFCL	Punjab	23707	1444
5	Tata Teleservices	Maharastra, AP, Tamil Nadu Including Chennai, Karnataka, Gujarat, Delhi	58110	6288
6	Reliance Infocom	AP, Bihar, Delhi, Gujarat, Haryana, HP, Karnataka, Kerala, MP, Maharashtra, Mumbai, Orissa, Punjab, Rajasthan, Tamil Nadu (incl. Chennai), UP(E), UP(W), WB, Kolkata	45266	3452
7	Shyam Telelink	Rajasthan	14503	156
	TOTAL		2067287	103832

<sup>\*</sup> Source - Operators

**Details of Village Public Telephones (VPT)** 

S. No	Service Providers	Area of Operation	VPTs * as on 30.6.04	Quarter
	DONII		540700	(Apr-June 04)
1	BSNL	All India (except Delhi & Mumbai)	513769	4278
2	MTNL	Delhi & Mumbai	191	0
3	Bharti	MP, Delhi, Haryana, Tamil Nadu including Chennai, Karnataka	607	0
4	HFCL	Punjab	968	135
5	Tata Teleservices	Maharastra, AP, Tamil Nadu Including Chennai, Karnataka, Gujarat, Delhi	4061	0
6	Reliance Infocom	AP, Bihar, Delhi, Gujarat, Haryana, HP, Karnataka, Kerala, MP, Maharashtra, Mumbai, Orissa, Punjab, Rajasthan, Tamil Nadu (incl. Chennai), UP(E), UP(W), WB, Kolkata	6657	2543
7	Shyam Telelink	Rajasthan	3010	0
	TOTAL		529263	6956

Table 1.3

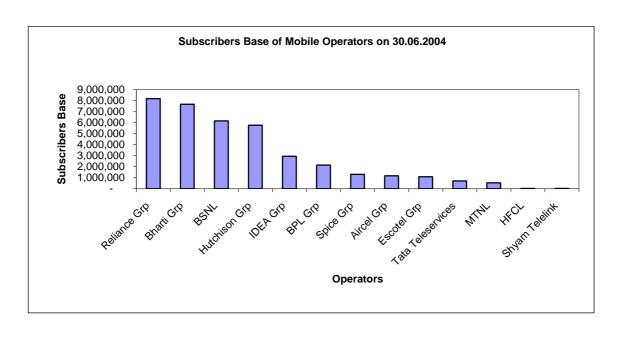
<sup>\*</sup> Source - Operators
\* VPTs figures shown above are also included in Rural DELs shown in Table 1.1

Table 2.1

### **Subscriber Base of Mobile operators**

Mobile Groups and	Mobile Groups and their market share					
Mobile Group	Subscribers on June, 04	Market Share	Technology Used			
Reliance Grp	8,179,429	21.7	GSM & CDMA			
Bharti Grp	7,672,123	20.3	GSM			
BSNL	6,171,736	16.3	GSM & CDMA			
Hutchison Grp	5,770,593	15.3	GSM			
IDEA Grp	2,955,528	7.8	GSM			
BPL Grp	2,148,393	5.7	GSM			
Spice Grp	1,302,997	3.4	GSM			
Aircel Grp	1,171,814	3.1	GSM			
Escotel Grp	1,089,945	2.9	GSM			
Tata Teleservices	709,332	1.9	CDMA			
MTNL	537,169	1.4	GSM & CDMA			
HFCL	33,983	0.1	CDMA			
Shyam Telelink	27,124	0.1	CDMA			
Total Subscribers	37,770,166	100	GSM & CDMA			

\* Source - Operators



## Market Share of Mobile (GSM + CDMA) Service Providers

a) The market share of different GSM operators is given below:

	No of	Market
Cellular Group	Subscribers	Share
Bharti Group	7672123	26.3
BSNL	5793800	19.8
Hutchison Group	5770593	19.8
ldea Group	2955528	10.1
BPL	2148393	7.4
Spice Group	1302997	4.5
Escotel	1089945	3.7
Reliance Group	881710	3.0
MTNL	416873	1.4
Others - Aircel Group	1171814	4.0
Total	29203776	100

b) The market share of different CDMA operators is given below:

CDMA Group	No of Subscribers	Market Share
Reliance Infocomm	7297719	85.19
Tata Teleservices	709332	8.28
BSNL	377936	4.41
MTNL	120296	1.40
HFCL	33983	0.40
Shyam Telelink	27124	0.32
Total	8566390	100

#### **Growth Pattern of Mobile Subscriber Base**

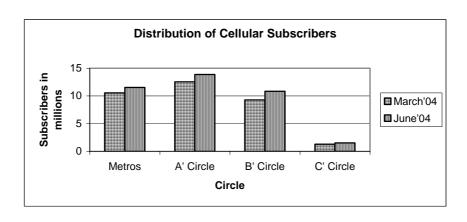
#### **Cellular Subscribers Base**

The market share distribution among Metros & Circles A to C is given below:

<u>Circle</u>	No. of Subscribers	Market Share
Metros	11.53 million	30.53%
Circles 'A'	13.86 million	36.71%
Circles 'B'	10.84 million	28.79%
Circles 'C'	1.53 million	4.06%

The details are given below:

Category	March'04	June'04
Metros	10.55	11.53
A' Circle	12.55	13.86
B' Circle	9.29	10.84
C' Circle	1.31	1.53



# Table 3.1

### **Subscribers Base of Internet Services**

S.	Name of ISP	1000.	Area of Operation	Total	Total
NO.	Name of 15F	<u>~</u>	Area of Operation	subscribers	subscribers
140.		g		as on 31st	as on 30th
		Category		March 2004	June 2004
		Ö			
1	Bharat Sanchar Nigam Ltd.	Α	All India	1128172	1275522
2	Videsh Sanchar Nigam Ltd.	Α	All India	600509	925062
3	Mahanagar Telephone Nigam Ltd.	В	Mumbai & Delhi	766585	848267
4	Sify Ltd.	Α	All India	658192	693181
	Reliance Communications Infrastructure				
5	Limited	Α	All India	174038	224345
6	Data Infosys	Α	All India	198993	223850
7	Tata Internet Services Ltd.	Α	All India	179224	179477
	Bharti Infotel Ltd. (Bharati Broadband				
8	Network Ltd.(Bharti BT Internet Ltd))	Α	All India	73872	64430
9	HCL Infinet Ltd.	Α	All India	55242	56135
			Punjab, Karnal&		
10	Sab Infotech	В	Dharamshala	29839	31660
11	ICENET.NET Ltd.	В	Gujarat	28937	31317
12	Shyam Internet Service Pvt. Ltd.	Α	All India	24335	30788
13	BG Broadband India Pvt. Ltd.	В	Surat SSA, Mumbai	30367	30367
14	Trak Online Net India	Α	All India	31210	25588
15	Hathway Cable & Data Pvt Ltd.	Α	All India	19447	23172
	Tata Teleservices (Maharashtra) Ltd.			1011	
16	(Hughes Telecom)	Α	All India	20483	21594
17	Data Access Pvt. Ltd.	Α	All India	40769	20398
18	Fascel Ltd.	В	Gujarat	18001	18001
19	WWW Communications Ltd.	В	Delhi	11988	13032
20	Rolta India Ltd.	В	Mumbai	12783	12042
21	Broadband Pacenet (I) Pvt. Ltd.	В	Mumbai	12700	10800
22	Emmsons Infotech Ltd.	В	Punjab	10200	10200
23	HFCL Infotel Ltd.	В	Punjab	8534	9852
24	Asianet Sattelite Communications Ltd.	В	Kerala	7242	9050
25	S. S. net Com Pvt Ltd.	В	North East	6759	6968
26	Wilnet Communications	В	Gujarat	6073	6192
27	Primus Telecommunications India Ltd.	A	All India	5940	5940
28	RPG Infotech Ltd. (Sprint RPG India)	A	All India	5047	5299
20	Kro iniciech Liu. (Sprint Kro india)	<del>  ^</del>		5047	3299
29	Seven Star Dot Com Pvt. Ltd.	В	Khar(w), Jogeshwari (w)	4297	5101
30		_	All India	4433	
31	In 2 Cable.com(India) pvt. Ltd.	A B		3803	5003 4332
	Space Online (P) Ltd. Southern Online Services Ltd.	В	Gujarat Andhra Pradesh		
32				5063 2124	4263
33	Nettlinx Ltd.	В	Andhra Pradesh		4102
34	Jindal Online.com Ltd.	В	Gujarat	3177	3177
35	E-Comm Opportunities Pvt. Ltd.	В	Gujarat	2802	3124
	City Online Comitees Det 141	_	Andhra Pradesh &	0505	0000
36	City Online Services Pvt. Ltd.	В	Karnataka	6525	3033
37	Spectra Net Ltd	A	All India	1941	2940
38	Narmada Cyberzone Pvt. Ltd.	В	Gujarat	2910	2910
39	Forum Infotech (P) Ltd.	С	Srinagar SSA	2882	2882
40	Blazenet Pvt. Ltd.	В	Gujarat	2774	2809
	West Bengal Electronics Industry				
41	Development Corporation Ltd.	В	Kolkata	2475	2745
42	Data Link Impex Pvt. Ltd.	В	Gujarat	2709	2709

14   Navin.com (i) Pvt. Ltd.	43	Sixth Sense Informatics Pvt. Ltd.	В	Mumbai	2550	2550
46   Hughes Escorts Communications Ltd.   C   Vadodara   2021   2199     46   Hughes Escorts Communications Ltd.   A   All India   1286   2027     47   Primener Global Ltd.   A   All India   2056   2001     48   IPath India Pvt. Ltd.   C   Ernakulam   2275   1983     49   Ankhinet Information Pvt. Ltd.   B   Mumbal   1691   1977     50   Trikon Electronics   B   Mumbal   1433   1750     51   HCL Comnet   A   All India   1227   1718     52   Kelnet Communication Services (P) Ltd.   C   Trivendrum   1715   1715     53   Pioneer Online Service Pvt. Ltd.   B   Andhra Pradesh   1609   1630     54   Tawi e.com   C   Jammu Tawi   1611   1611     55   Descon Ltd.   C   Bengal   1682   1555     66   Pacific Internet India   A   All India   1732   1400     57   Orte Communications Ltd.   C   Brubaneshwar   987   1382     58   Vasnet Communications Pvt. Ltd.   C   Brubaneshwar   987   1382     56   Vasnet Communications Evt.   B   Chennai   1251   1275     50   Online Media Solutions Ltd.   B   Andhra Pradesh   1201   1201     61   Swiftmail Communications Ltd.   B   Andhra Pradesh   1201   1201     62   Multimedia Ltd.   A   All India   1256   1169     63   Weikfleid Mnemonix Infonetworks Pvt. Ltd.   A   All India   1256   1169     64   Comsat Max Ltd.   A   All India   3245   1028     65   Spat Cable Network (Zee Interactive Multimedia Ltd.   A   All India   3245   1028     66   Jain Indio net Pvt. Ltd.   B   Rajasthan   916   986     67   Patriot Automation   A   All India   3245   1028     68   Spectrum softech Solutions   C   Ernakulam SSA   929   955     69   Hathway Bhawani Cable & Datacom   B   Mumbal   721   721     77   Broadlane Network Pvt. Ltd.   C   C   Aligarh   1291   733     77   Broadlane Network Pvt. Ltd.   C   C   Aligarh   1291   733     78   Drangaband Ltd.   C   C   Aligarh   1291   733     79   Value Heathcare Ltd.   C   C   Aligarh   1291   733     79   Value Heathcare Ltd.   C   C   Aligarh   1291   733     79   Value Heathcare Ltd.   C   C   C   Aligarh   1291   733     70   Value Heathcare Lt						
Hughes Escorts Communications Ltd.						
48   Pertinent Global Ltd.   A   All India   2056   2001     48   Pertinent Global Ltd.   C   Ernakulam   2275   1983     49   Ankhinet Information Pvt. Ltd.   B   Mumbai   1691   1977     50   Trikon Electronics   B   Mumbai   1433   1750     51   HCL Comnet   A   All India   1227   1718     52   Kelnet Communication Services (P) Ltd.   C   Trivendrum   1715   1715     53   Pioneer Online Service Pvt. Ltd.   B   Andhra Pradesh   1609   1630     54   Tawi e.com   C   Jammu Tawi   1611   1611     55   Descon Ltd.   C   Bengal   1682   1555     56   Pacific Internet India   A   All India   1732   1400     57   Ortel Communications Ltd.   C   Bhubaneshwar   987   1382     58   Vasnet Communication System Pvt. Ltd.   C   Mangalore SSA   5008   1320     Mylai Karpagamba Information System Pvt. Ltd.   B   Chennai   1251   1275     60   Online Media Solutions Ltd.   A   All India   1256   1169     53   Stit Cable Network (Zee Interactive   Multimedia Ltd.)   A   All India   1256   1169     54   Comman Max Ltd.   A   All India   1113   1153     65   Weikfield Mnemonix Infonetworks Pvt. Ltd.   B   All India   1256   1169     66   Jain Info net Pvt. Ltd.   A   All India   3245   1028     67   Patriot Automation   A   All India   3245   1028     68   Spectrum softech Solutions   C   Ernakulam SSA   929   955     69   Hattway Bhawani Cable & Datacom   B   Mumbai   856   949     70   Micky Online Pvt. Ltd.   C   Naintial   1105   850     71   ERNET India Ltd.   C   Rajket   655   719     72   Speed Online.net Pvt. Ltd.   C   C   Rajket   655   719     73   Bhasinstoft India Ltd.   C   C   C   Rajket   655   719     74   Rida Communications Pvt. Ltd.   C   C   Rajket   655   719     75   Speed Online.net Pvt. Ltd.   C   C   Rajket   655   719     76   Rida Communications Pvt. Ltd.   C   C   Rajket   655   719     77   Sujan Engineering Pvt. Ltd.   C   C   Rajket   655   719     78   Rida Communications Pvt. Ltd.   C   C   Rajket   655   719     79   Value Heathcare Ltd.   B   Mumbai   721   721   721     76   Speed Online.						
Authority   Auth						
Ankhnet Information Pvt. Ltd.						
Trikon Electronics						
551         HCL Comnet         A         All India         1227         1718           522         Kelnet Communication Services (P) Ltd.         C         Trivendrum         1715         1715           53         Pioneer Online Service Pvt. Ltd.         B         Andhra Pradesh         1609         1630           54         Tawi e.com         C         Jammu Tawi         1611         1611           55         Descon Ltd.         C         Bengal         1682         1555           56         Pacific Internet India         A         All India         1732         1406           57         Ortel Communications Ltd.         C         Bubaneshwar         987         1382           58         Vasnet Communications Ltd.         C         Mangalore SSA         5008         1320           Mylai Karpagamba Information System Pvt. Ltd.         B         Chennai         1251         1275           60         Online Media Solutions Ltd.         A         All India         1251         1275           61         Swittmail Communications Ltd.         A         All India         1251         1275           63         Welkfleid Mnemonix Infonetworks Pvt. Ltd.         B. Pune         1150         1150 </td <td></td> <td></td> <td></td> <td></td> <td></td> <td></td>						
53   Pioneer Online Service Pvt. Ltd.   B   Andhra Pradesh   1609   1630						
State   Com						
Descon Ltd.	53	Pioneer Online Service Pvt. Ltd.		Andhra Pradesh		
55         Descon Ltd.         C         Bengal         1682         1555           56         Pacific Intermet India         A         A         All India         1732         1400           57         Ortel Communications Ltd.         C         Bubbaneshwar         987         1382           58         Vasnet Communications Pvt. Ltd.         C         Mangalore SSA         5008         1320           59         Ltd.         C         Mangalore SSA         5008         1320           59         Ltd.         C         Mangalore SSA         5008         1320           60         Online Media Solutions Ltd.         B         Andhra Pradesh         1201         1201           61         Swiffmail Communications Ltd.         A         All India         1256         1169           51         Lid.         A         All India         1256         1169           62         Multimedia Ltd.         A         All India         1256         1169           63         Titt Ltd.         A         All India         1256         11169           64         Comsat Max Ltd.         A         All India         3245         1028           65         GTL Ltd	54	Tawi e.com		Jammu Tawi	1611	1611
Table   Pacific Internet India			B&	Kolkata, West		
57         Ortel Communications Ltd.         C         Bhubaneshwar         987         1382           58         Vasnet Communications Pvt. Ltd.         C         Mangalore SSA         5008         1320           Mylai Karpagamba Information System Pvt.         B         Chennai         1251         1275           60         Online Media Solutions Ltd.         A         All India         1256         1169           61         Swiftmail Communications Ltd.         A         All India         1256         1169           51         Siti Cable Network (Zee Interactive         A         All India         1113         1153           62         Multimedia Ltd.         A         All India         1150         1150           64         Comsat Max Ltd.         A         All India         382         1042           65         GTL Ltd.         A         All India         3245         1028           66         Jain Info net Pvt Ltd.         B         Rajasthan         916         986           67         Patriot Automation         A         All India         3245         929           68         Spectrum softech Solutions         C         Ernakulam SSA         929         955 <tr< td=""><td>55</td><td>Descon Ltd.</td><td>С</td><td>Bengal</td><td>1682</td><td>1555</td></tr<>	55	Descon Ltd.	С	Bengal	1682	1555
58         Vasnet Communications Pvt. Ltd.         C         Mangalore SSA         5008         1320           Mylal Karpagamba Information System Pvt. 50         Ltd.         B         Chennai         1251         1275           60         Online Media Solutions Ltd.         B         Andhra Pradesh         1201         1201           61         Swiftmail Communications Ltd.         A         All India         1256         1169           62         Multimedia Ltd.)         A         All India         1150         1150           63         Weikfield Mnemonix Infonetworks Pvt. Ltd.         B         Pune         1150         1150           64         Comsat Max Ltd.         A         All India         3245         1028           65         GTL Ltd.         A         All India         3245         1028           66         Jain Info net Pvt Ltd.         B         Rajasthan         916         986           67         Patriot Automation         A         All India         3245         1028           68         Spectrum softech Solutions         C         Ernakulam SSA         929         955           68         Hathway Bhawani Cable & Datacom         B         Murbai         856	56	Pacific Internet India	Α	All India	1732	1400
68         Vasnet Communications Pvt. Ltd.         C         Mangalore SSA         5008         1320           Mylai Karpagamba Information System Pvt. Ltd.         B         Chennai         1251         1275           60         Online Media Solutions Ltd.         B         Andhra Pradesh         1201         1201           61         Swiftmail Communications Ltd.         A         All India         1256         1169           62         Multimedia Ltd.)         A         All India         1150         1150           63         Weikfield Mnemonix Infonetworks Pvt. Ltd.         B         Pune         1150         1150           64         Comsat Max Ltd.         A         All India         982         1042           65         GTL Ltd.         A         All India         3245         1028           66         Jain Info net Pvt Ltd.         B         Rajasthan         916         986           67         Patriot Automation         A         All India         3245         1028           69         Hathway Bhawani Cable & Datacom         B         Murbai         856         949           70         Micky Online Pvt. Ltd.         C         Ernakulam SSA         929         955	57	Ortel Communications Ltd.	С	Bhubaneshwar	987	1382
Mylai Karpagamba Information System Pvt. Ltd.	58	Vasnet Communications Pvt. Ltd.	С		5008	
59         Ltd.         B         Chennai         1251         1275           60         Online Media Solutions Ltd.         B         Andhra Pradesh         1201         1201           61         Swiftmail Communications Ltd.         A         All India         1256         1169           62         Multimedia Ltd.)         A         All India         1113         1153           63         Weikfield Mnemonix Infonetworks Pvt. Ltd.         B         Pune         1150         1150           64         Comsat Max Ltd.         A         All India         982         1042           65         GTL Ltd.         A         All India         3245         1028           66         Jain Info net Pvt Ltd.         B         Rajasthan         9916         986           67         Patriot Automation         A         All India         3245         1028           67         Patriot Automation         A         All India         956         956           68         Spectrum softech Solutions         C         Ernakulam SSA         929         955           69         Hathway Bhawani Cable & Datacom         B         Mumbai         856         949           70						
60         Online Media Solutions Ltd.         B         Andhra Pradesh         1201         1201           61         Swiftmail Communications Ltd.         A         A         All India         1256         1169           Siti Cable Network (Zee Interactive         B         All India         1113         1153           63         Weikfield Mnemonix Infonetworks Pvt. Ltd.         B         Pune         1150         1150           64         Consat Max Ltd.         A         All India         3245         1028           65         GTL Ltd.         A         All India         3245         1028           66         Jain Info net Pvt Ltd.         B         Rajasthan         916         986           67         Patriot Automation         A         All India         3245         1028           68         Spectrum softech Solutions         C         Ernakulam SSA         929         955           69         Hathway Bhawani Cable & Datacom         B         Mumbai         856         949           70         Micky Online Pvt. Ltd.         C         Ernakulam SSA         929         955           69         Hathway Bhawani Cable & Datacom         B         Mumbai         856         949	59		В	Chennai	1251	1275
61         Swiftmail Communications Ltd.         A         All India         1256         1169           Siti Cable Network (Zee Interactive         A         All India         1113         1153           63         Weikfield Mnemonix Infonetworks Pvt. Ltd.         B         Pune         1150         1150           64         Comsat Max Ltd.         A         All India         982         1042           65         GTL ttd.         A         All India         3245         1028           66         Jain Info net Pvt Ltd.         B         Rajasthan         916         986           67         Patriot Automation         A         All India         956         956           68         Spectrum softech Solutions         C         Ernakulam SSA         929         955           69         Hathway Bhawani Cable & Datacom         B         Mumbai         366         949           70         Micky Online Pvt. Ltd.         C         Kanital         1105         850           71         ERNET India Ltd.         A         All India         780         837           72         Broadlane Network Pvt. Ltd.         C         Kalyan SSA         617         774           73						
Siti Cable Network (Zee Interactive Multimedia Ltd.)						
62         Multimedia Ltd.)         A         All India         1113         1153           63         Weikfield Mnemonix Infonetworks Pvt. Ltd.         B         Pune         1150         1150           64         Comsat Max Ltd.         A         All India         982         1042           65         GTL Ltd.         A         All India         3245         1028           66         Jain Info net Pvt Ltd.         B         Rajasthan         916         986           67         Patriot Automation         A         All India         956         956           68         Spectrum softech Solutions         C         Ernakulam SSA         929         955           69         Hathway Bhawani Cable & Datacom         B         Mumbai         856         949           70         Micky Online Pvt. Ltd.         C         Nainital         1105         850           71         ERNET India Ltd.         A         All India         780         837           72         Broadlane Network Pvt. Ltd.         C         Kalyan SSA         617         774           73         Bhasinsoft India Ltd.         B         Kumataka         922         761           74         <	<u> </u>		, ,	7 III III GIG	1200	1100
63         Weikfield Mnemonix Infonetworks Pvt. Ltd.         B         Pune         1150         1150           64         Comsat Max Ltd.         A         All India         982         1042           65         GTL Ltd.         A         All India         3245         1028           66         Jain Info net Pvt Ltd.         B         Rajasthan         916         986           67         Patriot Automation         A         All India         956         956           68         Spectrum softech Solutions         C         Ernakulam SSA         929         955           69         Hathway Bhawani Cable & Datacom         B         Muradabad,         856         949           70         Micky Online Pvt. Ltd.         C         Nainital         1105         850           71         ERNET India Ltd.         A         All India         780         837           71         Broadlane Network Pvt. Ltd.         C         Kalyan SSA         617         774           73         Bhasinsoft India Ltd.         B         Karnataka         922         761           10L Broadband Ltd. (India Online Network         B         Karnataka         922         761           75	62		Α	All India	1113	1153
64         Comsat Max Ltd.         A         All India         982         1042           65         GTL Ltd.         A         All India         3245         1028           66         Jain Info net Pvt Ltd.         B         Rajasthan         916         986           67         Patriot Automation         A         All India         956         956           68         Spectrum softech Solutions         C         Ernakulam SSA         929         955           69         Hathway Bhawani Cable & Datacom         B         Mumbai         856         949           70         Micky Online Pvt. Ltd.         C         C Nainital         1105         850           71         ERNET India Ltd.         A         All India         780         837           72         Broadlane Network Pvt. Ltd.         C         Kalyan SSA         617         774           73         Bhasinsoft India Ltd.         B         Karnataka         922         761           10L Broadband Ltd. (India Online Network         Ltd.)         B         Mumbai         721         721           74         Ltd.)         C         Rajkot         655         719         761           75						
65         GTL Ltd.         A         All India         3245         1028           66         Jain Info net Pvt Ltd.         B         Rajasthan         916         986           67         Patriot Automation         A         All India         956         956           68         Spectrum softech Solutions         C         Ernakulam SSA         929         955           69         Hathway Bhawani Cable & Datacom         B         Mumbai         856         949           70         Micky Online Pvt. Ltd.         C         Nainital         1105         850           71         ERNET India Ltd.         A         All India         780         837           72         Broadlane Network Pvt. Ltd.         C         Kalyan SSA         617         774           73         Bhasinsoft India Ltd.         B         Kamataka         922         761           10L Broadband Ltd. (India Online Network         B         Mumbai         721         774           75         Speed Online.net Pvt. Ltd.         C         Rajkot         655         719           75         Speed Online.net Pvt. Ltd.         C         Allgarh         1291         703           77         Suja						
66         Jain Info net Pvt Ltd.         B         Rajasthan         916         986           67         Patriot Automation         A         All India         956         956           68         Spectrum softech Solutions         C         Ernakulam SSA         929         955           69         Hathway Bhawani Cable & Datacom         B         Mumbai         856         949           70         Micky Online Pvt. Ltd.         C         Nainital         1105         850           71         ERNET India Ltd.         A         All India         780         837           72         Broadlane Network Pvt. Ltd.         C         Kalyan SSA         617         774           73         Bhasinsoft India Ltd.         B         Kamataka         922         761           74         Itdl. (India Online Network         B         Kamataka         922         761           75         Speed Online.net Pvt. Ltd.         C         Rajkot         655         719           75         Speed Online.net Pvt. Ltd.         C         Aligarh         1291         703           77         Sujan Engineering Pvt. Ltd.         C         Valdodra SSA         667         665						
67         Patriot Automation         A         All India         956         956           68         Spectrum softech Solutions         C         Ernakulam SSA         929         955           69         Hathway Bhawani Cable & Datacom         B         Mumbai         856         949           70         Micky Online Pvt. Ltd.         C         Nainital         1105         850           71         ERNET India Ltd.         A         All India         780         837           72         Broadlane Network Pvt. Ltd.         C         Kalyan SSA         617         774           73         Bhasinsoft India Ltd.         B         Karnataka         922         761           10L Broadband Ltd. (India Online Network         Ltd.         C         Kalyan SSA         617         774           74         Ltd.)         B         Mumbai         721         721         721           75         Speed Online.net Pvt. Ltd.         C         Rajkot         655         719           75         Speed Online.net Pvt. Ltd.         C         Aligarh         1291         703           77         Sujan Engineering Pvt. Ltd.         C         Valigarh         1291         703						
68         Spectrum softech Solutions         C         Ernakulam SSA         929         955           69         Hathway Bhawani Cable & Datacom         B         Mumbai         856         949           70         Micky Online Pvt. Ltd.         C         Nainital         1105         850           71         ERNET India Ltd.         A         All India         780         837           72         Broadlane Network Pvt. Ltd.         C         Kalyan SSA         617         774           73         Bhasinsoft India Ltd.         B         Karnataka         922         761           10L Broadband Ltd. (India Online Network Ltd.)         B         Mumbai         721         721           75         Speed Online.net Pvt. Ltd.         C         Rajkot         655         719           76         Rida Communications Pvt. Ltd.         C         Aligarh         1291         703           77         Sujan Engineering Pvt. Ltd.         C         Vadodara SSA         667         667           78         Bohra Prastithan Pvt. Ltd.         C         Udaipur SSA         675         665           79         Value Heathcare Ltd.         B         Mumbai         476         630				•		
Micky Online Pvt. Ltd.						
To   Micky Online Pvt. Ltd.						
70         Micky Online Pvt. Ltd.         C         Nainital         1105         850           71         ERNET India Ltd.         A         All India         780         837           72         Broadlane Network Pvt. Ltd.         C         Kalyan SSA         617         774           73         Bhasinsoft India Ltd.         B         Karnataka         922         761           73         Bhasinsoft India Ltd. (India Online Network         B         Karnataka         922         761           74         Ltd.)         B         Mumbai         721         721         721           75         Speed Online.net Pvt. Ltd.         C         Rajkot         655         719         76         Rida Communications Pvt. Ltd.         C         Aligarh         1291         703         77         721 </td <td>69</td> <td>Hathway Bhawani Cable &amp; Datacom</td> <td>В</td> <td></td> <td>856</td> <td>949</td>	69	Hathway Bhawani Cable & Datacom	В		856	949
71         ERNET India Ltd.         A         All India         780         837           72         Broadlane Network Pvt. Ltd.         C         Kalyan SSA         617         774           73         Bhasinsoft India Ltd.         B         Karnataka         922         761           74         Ltd.)         B         Mumbai         721         721           75         Speed Online.net Pvt. Ltd.         C         Rajkot         655         719           76         Rida Communications Pvt. Ltd.         C         Aligarh         1291         703           77         Sujan Engineering Pvt. Ltd.         C         Vadodara SSA         667         667           78         Bohra Prastithan Pvt. Ltd.         C         Udaipur SSA         675         665           79         Value Heathcare Ltd.         B         Mumbai         476         630           80         Opto Networks Pvt.Ltd.         C         SSA         624         624           81         CJ Online Pvt. Ltd.         C         Ghaziabad SSA         402         594           82         Kappa Infotech Pvt Ltd.         C         Kota SSA         594         594           84         C	70	Miala: Oplina Dut 1 td			4405	050
72         Broadlane Network Pvt. Ltd.         C         Kalyan SSA         617         774           73         Bhasinsoft India Ltd.         B         Karnataka         922         761           IOL Broadband Ltd. (India Online Network         B         Mumbai         721         721           74         Ltd.)         C         Rajkot         655         719           76         Rida Communications Pvt. Ltd.         C         Aligarh         1291         703           77         Sujan Engineering Pvt. Ltd.         C         Vadodara SSA         667         667           78         Bohra Prastithan Pvt. Ltd.         C         Udaipur SSA         675         665           79         Value Heathcare Ltd.         B         Mumbai         476         630           80         Opto Networks Pvt.Ltd.         C         SSA         624         624           81         C.J Online Pvt. Ltd.         C         SSA         624         624           82         Kappa Infotech Pvt Ltd.         C         Kota SSA         594         594           83         Growth Compusoft Exports Ltd.         B         Gujarat         603         559           Chanchalan Electronics Pvt. Ltd.<						
73         Bhasinsoft India Ltd.         B         Karnataka         922         761           74         Ltd.)         B         Mumbai         721         721           75         Speed Online.net Pvt. Ltd.         C         Rajkot         655         719           76         Rida Communications Pvt. Ltd.         C         Aligarh         1291         703           77         Sujan Engineering Pvt. Ltd.         C         Vadodara SSA         667         667           78         Bohra Prastithan Pvt. Ltd.         C         Udaipur SSA         675         665           79         Value Heathcare Ltd.         B         Mumbai         476         630           80         Opto Networks Pvt.Ltd.         C         SSA         624         624           81         CJ Online Pvt. Ltd.         C         SSA         624         624           81         CJ Online Pvt. Ltd.         C         Kota SSA         594         594           82         Kappa Infotech Pvt Ltd.         C         Kota SSA         594         594           83         Growth Compusoft Exports Ltd.         B         Gujarat         603         559           Chanchalan Electronics Pvt. Ltd.						
IOL Broadband Ltd. (India Online Network   T21   T21   T21   T25   Speed Online.net Pvt. Ltd.   C   Rajkot   G55   T19   T6   Rida Communications Pvt. Ltd.   C   Aligarh   1291   T03   T75   Sujan Engineering Pvt. Ltd.   C   Vadodara SSA   G67   G67						
74         Ltd.)         B         Mumbai         721         721           75         Speed Online.net Pvt. Ltd.         C         Rajkot         655         719           76         Rida Communications Pvt. Ltd.         C         Aligarh         1291         703           77         Sujan Engineering Pvt. Ltd.         C         Vadodara SSA         667         667           78         Bohra Prastithan Pvt. Ltd.         C         Udaipur SSA         675         665           79         Value Heathcare Ltd.         B         Mumbai         476         630           80         Opto Networks Pvt.Ltd.         C         SSA         624         624           81         CJ Online Pvt. Ltd.         C         Ghaziabad SSA         402         594           82         Kappa Infotech Pvt Ltd.         C         Kota SSA         594         594           83         Growth Compusoft Exports Ltd.         B         Gujarat         603         559           Chanchalan Electronics Pvt. Ltd.         C         Ranchi         531         531           84         C         Ranchi         531         531           85         Antriksh Technologies Pvt. Ltd.         C	/3		В	Karnataka	922	761
75         Speed Online.net Pvt. Ltd.         C         Rajkot         655         719           76         Rida Communications Pvt. Ltd.         C         Aligarh         1291         703           77         Sujan Engineering Pvt. Ltd.         C         Vadodara SSA         667         667           78         Bohra Prastithan Pvt. Ltd.         C         Udaipur SSA         675         665           79         Value Heathcare Ltd.         B         Mumbai         476         630           80         Opto Networks Pvt.Ltd.         C         SSA         624         624           81         CJ Online Pvt. Ltd.         C         SSA         624         624           81         CJ Online Pvt. Ltd.         C         Kota SSA         402         594           82         Kappa Infotech Pvt Ltd.         C         Kota SSA         594         594           83         Growth Compusoft Exports Ltd.         B         Gujarat         603         559           Chanchalan Electronics Pvt. Ltd.         C         Ranchi         531         531           85         Antriksh Technologies Pvt. Ltd.         C         Jammu SSA         489         516           86         V						
76         Rida Communications Pvt. Ltd.         C         Aligarh         1291         703           77         Sujan Engineering Pvt. Ltd.         C         Vadodara SSA         667         667           78         Bohra Prastithan Pvt. Ltd.         C         Udaipur SSA         675         665           79         Value Heathcare Ltd.         B         Mumbai         476         630           80         Opto Networks Pvt. Ltd.         C         SSA         624         624           81         CJ Online Pvt. Ltd.         C         Ghaziabad SSA         402         594           82         Kappa Infotech Pvt Ltd.         C         Kota SSA         594         594           83         Growth Compusoft Exports Ltd.         B         Gujarat         603         559           Chanchalan Electronics Pvt. Ltd.         C         Ranchi         531         531           84         C         Ranchi         531         531           85         Antriksh Technologies Pvt. Ltd.         C         Jaipur SSA         489         516           86         Viraj Telecom Ltd.         B         Karnataka         502         502           87         Bhaskar Multinet Pvt. Ltd.		,				
77         Sujan Engineering Pvt. Ltd.         C         Vadodara SSA         667         667           78         Bohra Prastithan Pvt. Ltd.         C         Udaipur SSA         675         665           79         Value Heathcare Ltd.         B         Mumbai         476         630           80         Opto Networks Pvt.Ltd.         C         SSA         624         624           81         CJ Online Pvt. Ltd.         C         Ghaziabad SSA         402         594           82         Kappa Infotech Pvt Ltd.         C         Kota SSA         594         594           83         Growth Compusoft Exports Ltd.         B         Gujarat         603         559           Chanchalan Electronics Pvt. Ltd.         C         Ranchi         531         531           84         C         Ranchi         531         531           85         Antriksh Technologies Pvt. Ltd.         C         Jammu SSA         489         516           86         Viraj Telecom Ltd.         B         Karnataka         502         502           87         Bhaskar Multinet Pvt. Ltd.         C         Jaipur SSA         465         465           88         Quest Consultancy Pvt. Ltd.		•				
78         Bohra Prastithan Pvt. Ltd.         C         Udaipur SSA         675         665           79         Value Heathcare Ltd.         B         Mumbai         476         630           80         Opto Networks Pvt.Ltd.         C         SSA         624         624           81         CJ Online Pvt. Ltd.         C         Ghaziabad SSA         402         594           82         Kappa Infotech Pvt Ltd.         C         Kota SSA         594         594           83         Growth Compusoft Exports Ltd.         B         Gujarat         603         559           Chanchalan Electronics Pvt. Ltd.         C         Ranchi         531         531           84         C         Ranchi         531         531           85         Antriksh Technologies Pvt. Ltd.         C         Jammu SSA         489         516           86         Viraj Telecom Ltd.         B         Karnataka         502         502           87         Bhaskar Multinet Pvt. Ltd.         C         Jaipur SSA         465         465           88         Quest Consultancy Pvt. Ltd.         C         Bhuvaneshwar         423         422           90         deLaila Industry Pvt. Ltd.						
79         Value Heathcare Ltd.         B         Mumbai         476         630           80         Opto Networks Pvt.Ltd.         C         SSA         624         624           81         CJ Online Pvt. Ltd.         C         Ghaziabad SSA         402         594           82         Kappa Infotech Pvt Ltd.         C         Kota SSA         594         594           83         Growth Compusoft Exports Ltd.         B         Gujarat         603         559           Chanchalan Electronics Pvt. Ltd.         C         Ranchi         531         531           84         C         Ranchi         531         531           85         Antriksh Technologies Pvt. Ltd.         C         Jammu SSA         489         516           86         Viraj Telecom Ltd.         B         Karnataka         502         502           87         Bhaskar Multinet Pvt. Ltd.         C         Jaipur SSA         465         465           88         Quest Consultancy Pvt. Ltd.         C         Bhuvaneshwar         423         422           90         deLaila Industry Pvt. Ltd.         C         Srinagar SSA         416         416           91         Silicon Mountains (I) Ltd.				i e		
80         Opto Networks Pvt.Ltd.         C         SSA         624         624           81         CJ Online Pvt. Ltd.         C         Ghaziabad SSA         402         594           82         Kappa Infotech Pvt Ltd.         C         Kota SSA         594         594           83         Growth Compusoft Exports Ltd.         B         Gujarat         603         559           Chanchalan Electronics Pvt. Ltd.         C         Ranchi         531         531           85         Antriksh Technologies Pvt. Ltd.         C         Jammu SSA         489         516           86         Viraj Telecom Ltd.         B         Karnataka         502         502           87         Bhaskar Multinet Pvt. Ltd.         C         Jaipur SSA         465         465           88         Quest Consultancy Pvt. Ltd.         C         Valsad         454         439           89         Lee & Nee Softwares (Exports) Ltd.         C         Bhuvaneshwar         423         422           90         deLaila Industry Pvt. Ltd.         C         Srinagar SSA         416         416           91         Silicon Mountains (I) Ltd.         B         Maharashtra         409         409						
80         Opto Networks Pvt.Ltd.         C         SSA         624         624           81         CJ Online Pvt. Ltd.         C         Ghaziabad SSA         402         594           82         Kappa Infotech Pvt Ltd.         C         Kota SSA         594         594           83         Growth Compusoft Exports Ltd.         B         Gujarat         603         559           Chanchalan Electronics Pvt. Ltd.         C         Ranchi         531         531           85         Antriksh Technologies Pvt. Ltd.         C         Jammu SSA         489         516           86         Viraj Telecom Ltd.         B         Karnataka         502         502           87         Bhaskar Multinet Pvt. Ltd.         C         Jaipur SSA         465         465           88         Quest Consultancy Pvt. Ltd.         C         Valsad         454         439           89         Lee & Nee Softwares (Exports) Ltd.         C         Bhuvaneshwar         423         422           90         deLaila Industry Pvt. Ltd.         C         Srinagar SSA         416         416           91         Silicon Mountains (I) Ltd.         B         Maharashtra         409         409	79	Value Heathcare Ltd.	В		476	630
81         CJ Online Pvt. Ltd.         C         Ghaziabad SSA         402         594           82         Kappa Infotech Pvt Ltd.         C         Kota SSA         594         594           83         Growth Compusoft Exports Ltd.         B         Gujarat         603         559           Chanchalan Electronics Pvt. Ltd.         C         Ranchi         531         531           85         Antriksh Technologies Pvt. Ltd.         C         Jammu SSA         489         516           86         Viraj Telecom Ltd.         B         Karnataka         502         502           87         Bhaskar Multinet Pvt. Ltd.         C         Jaipur SSA         465         465           88         Quest Consultancy Pvt. Ltd.         C         Valsad         454         439           89         Lee & Nee Softwares (Exports) Ltd.         C         Bhuvaneshwar         423         422           90         deLaila Industry Pvt. Ltd.         C         Srinagar SSA         416         416           91         Silicon Mountains (I) Ltd.         B         Maharashtra         409         409						
82       Kappa Infotech Pvt Ltd.       C       Kota SSA       594       594         83       Growth Compusoft Exports Ltd.       B       Gujarat       603       559         Chanchalan Electronics Pvt. Ltd.       C       Ranchi       531       531         84       C       Ranchi       531       531         85       Antriksh Technologies Pvt. Ltd.       C       Jammu SSA       489       516         86       Viraj Telecom Ltd.       B       Karnataka       502       502         87       Bhaskar Multinet Pvt. Ltd.       C       Jaipur SSA       465       465         88       Quest Consultancy Pvt. Ltd.       C       Valsad       454       439         89       Lee & Nee Softwares (Exports) Ltd.       C       Bhuvaneshwar       423       422         90       deLaila Industry Pvt. Ltd.       C       Srinagar SSA       416       416         91       Silicon Mountains (I) Ltd.       B       Maharashtra       409       409						
83         Growth Compusoft Exports Ltd.         B         Gujarat         603         559           Chanchalan Electronics Pvt. Ltd.         C         Ranchi         531         531           84         C         Ranchi         531         531           85         Antriksh Technologies Pvt. Ltd.         C         Jammu SSA         489         516           86         Viraj Telecom Ltd.         B         Karnataka         502         502           87         Bhaskar Multinet Pvt. Ltd.         C         Jaipur SSA         465         465           88         Quest Consultancy Pvt. Ltd.         C         Valsad         454         439           89         Lee & Nee Softwares (Exports) Ltd.         C         Bhuvaneshwar         423         422           90         deLaila Industry Pvt. Ltd.         C         Srinagar SSA         416         416           91         Silicon Mountains (I) Ltd.         B         Maharashtra         409         409						
Chanchalan Electronics Pvt. Ltd.           84         C         Ranchi         531         531           85         Antriksh Technologies Pvt. Ltd.         C         Jammu SSA         489         516           86         Viraj Telecom Ltd.         B         Karnataka         502         502           87         Bhaskar Multinet Pvt. Ltd.         C         Jaipur SSA         465         465           88         Quest Consultancy Pvt. Ltd.         C         Valsad         454         439           89         Lee & Nee Softwares (Exports) Ltd.         C         Bhuvaneshwar         423         422           90         deLaila Industry Pvt. Ltd.         C         Srinagar SSA         416         416           91         Silicon Mountains (I) Ltd.         B         Maharashtra         409         409	82	Kappa Infotech Pvt Ltd.		Kota SSA	594	594
84         C         Ranchi         531         531           85         Antriksh Technologies Pvt. Ltd.         C         Jammu SSA         489         516           86         Viraj Telecom Ltd.         B         Karnataka         502         502           87         Bhaskar Multinet Pvt. Ltd.         C         Jaipur SSA         465         465           88         Quest Consultancy Pvt. Ltd.         C         Valsad         454         439           89         Lee & Nee Softwares (Exports) Ltd.         C         Bhuvaneshwar         423         422           90         deLaila Industry Pvt. Ltd.         C         Srinagar SSA         416         416           91         Silicon Mountains (I) Ltd.         B         Maharashtra         409         409	83		В	Gujarat	603	559
85Antriksh Technologies Pvt. Ltd.CJammu SSA48951686Viraj Telecom Ltd.BKarnataka50250287Bhaskar Multinet Pvt. Ltd.CJaipur SSA46546588Quest Consultancy Pvt. Ltd.CValsad45443989Lee & Nee Softwares (Exports) Ltd.CBhuvaneshwar42342290deLaila Industry Pvt. Ltd.CSrinagar SSA41641691Silicon Mountains (I) Ltd.BMaharashtra409409		Chanchalan Electronics Pvt. Ltd.				
86         Viraj Telecom Ltd.         B         Karnataka         502         502           87         Bhaskar Multinet Pvt. Ltd.         C         Jaipur SSA         465         465           88         Quest Consultancy Pvt. Ltd.         C         Valsad         454         439           89         Lee & Nee Softwares (Exports) Ltd.         C         Bhuvaneshwar         423         422           90         deLaila Industry Pvt. Ltd.         C         Srinagar SSA         416         416           91         Silicon Mountains (I) Ltd.         B         Maharashtra         409         409	84			Ranchi	531	531
86       Viraj Telecom Ltd.       B       Karnataka       502       502         87       Bhaskar Multinet Pvt. Ltd.       C       Jaipur SSA       465       465         88       Quest Consultancy Pvt. Ltd.       C       Valsad       454       439         89       Lee & Nee Softwares (Exports) Ltd.       C       Bhuvaneshwar       423       422         90       deLaila Industry Pvt. Ltd.       C       Srinagar SSA       416       416         91       Silicon Mountains (I) Ltd.       B       Maharashtra       409       409	85	Antriksh Technologies Pvt. Ltd.	С	Jammu SSA	489	516
88Quest Consultancy Pvt. Ltd.CValsad45443989Lee & Nee Softwares (Exports) Ltd.CBhuvaneshwar42342290deLaila Industry Pvt. Ltd.CSrinagar SSA41641691Silicon Mountains (I) Ltd.BMaharashtra409409	86	Viraj Telecom Ltd.	В	Karnataka	502	502
88Quest Consultancy Pvt. Ltd.CValsad45443989Lee & Nee Softwares (Exports) Ltd.CBhuvaneshwar42342290deLaila Industry Pvt. Ltd.CSrinagar SSA41641691Silicon Mountains (I) Ltd.BMaharashtra409409	87	Bhaskar Multinet Pvt. Ltd.	С	Jaipur SSA	465	465
89Lee & Nee Softwares (Exports) Ltd.CBhuvaneshwar42342290deLaila Industry Pvt. Ltd.CSrinagar SSA41641691Silicon Mountains (I) Ltd.BMaharashtra409409	88	Quest Consultancy Pvt. Ltd.	С	Valsad	454	439
90deLaila Industry Pvt. Ltd.CSrinagar SSA41641691Silicon Mountains (I) Ltd.BMaharashtra409409	89	<u> </u>			423	
91 Silicon Mountains (I) Ltd. B Maharashtra 409 409	_					

30	93	Gateway Systems Pvt. Ltd.	Α	All India	353	393
95   My Not Services Pvt						
96   Mac Info Pvt. Ltd.						
97   ISP Solutions India pvt. Ltd.						
98         My Guru Online         B         Andhra Pradesh         329         329           99         Rajasthan Telematics Ltd.         B         Rajasthan         325         325           100         GUJ Info Petro Ltd.(GIPL)         A         All India         311         311           101         Excel Infotech Ltd.         B         Punjab         308         308           102         Excel media Pvt Ltd.         B         Andhra Pradesh         308         308           102         Excel media Pvt Ltd.         B         Andhra Pradesh         308         308           103         Digital Nagpur Online Pvt Ltd.         C         Nagpur         315         304           104         Vital Continuity Electronics Pvt Ltd.         C         Nagpur         315         304           105         SpaceCom Broadband Network Ltd.         B         Delhi         476         292           105         SpaceCom Broadband Network Ltd.         C         B arelily SSA         290         290           107         Sanchar Telenetwork Pvt. Ltd.         C         Barelily SSA         293         283           107         Andragar         Andragar         Andragar         283         283						
99   Rajasthan Telematics Ltd.   B   Rajasthan   325   325   325   326   326   326   326   327   326   327   327   328						
101		,				
101   Excel Infotech Ltd.						
102   Excel media Pvt Ltd.						
103   Digital Nagpur Online Pvt. Ltd.						
104						
105	103	Digital Nagpur Online Pvt. Ltd.	С	Nagpur	315	304
105						
106						
107						
108						
109   Diksha Cyber city (P) Ltd.   C   Sri Ganganagar   199   237						
110   CJM Consultancy Services Pvt. Ltd.   B   Delhi   Emtici Engineering Itd.   C   Khera SSA   207   207   207   112   Plante Internet Satellite Pvt. Ltd.   C   Naciad SSA   221   203   113   NetMagic Solutions (P) Ltd.   B   Mumbai   167   198   114   Swastik netvision telecom pvt. Ltd.   B   Gujrat   175   178						
111   Emtici Engineering Itd.	109	Diksha Cyber city (P) Ltd.		Sri Ganganagar	199	
111   Emtici Engineering Itd.				Delhi		
113   NetMagic Solutions (P) Ltd.   B   Mumbai   167   198     114   Swastik netvision telecom pvt. Ltd.   B   Gujrat   175   178     115   Starnet Online Services Ltd.   C   Visakhapatnam SSA   294   154     116   Surevin Internet Services Ltd.   C   Ghaziabad SSA   157   150     117   Trans Virtual Pvt. Ltd.   C   Guwahati   150   150     118   Dialnet Communications Ltd.   B   Delhi   159   145     119   Assured Web Technologies Pvt.   C   Bhopal SSA   143   143     120   Srishti Open systems Pvt Itd.   C   Trivendrum   142   143     121   North East Online Services Pvt. Ltd.   C   Guwahati   126   141     122   Aksh Broadband Ltd.   C   Jaipur SSA   140   140     123   Chandra net Pvt. Ltd.   B   Gujrat   140   140     124   del DSL Internet Pvt. Ltd.   B   Gurgaon   124   139     125   Trident Netcom Solutions Pvt. Ltd.   A   All India   136   136     136   Data Electronic Commerce Ltd.   Manipal Control     126   Data Electronic Commerce Ltd.   B   Karnataka   111   127     127   A-Team Information Technology Ltd.   C   Erode   125   125     128   Bhupati Hotels Pvt. Ltd.   A   All India   138   123     129   Estel Comm. Pvt. Ltd.   A   All India   105   120     130   Q Tel Comtech Ltd.   A   All India   50   105     131   Reach Network India Pvt. Ltd.   A   All India   50   105     132   Development Centre of India (ER&DC)   C   Ghaziabad   76   76     133   Amber Online Services Ltd.   B   Hydrabad   86   86     134   Gujrat State Petroleum Corp Ltd.   A   All India   36   65     135   Micromap Satcom Pvt. Ltd.   A   All India   60   61     139   Micromap Satcom Pvt. Ltd.   C   Lucknow   60   60     141   Shreedhar Infosys Ltd.   C   Varanasi SSA   61   54	111	Emtici Engineering Itd.		Khera SSA	207	207
113	112		С	Nadiad SSA	221	203
114   Swastik netvision telecom pvt. Ltd.   B   Gujrat   175   178   178   175   Starnet Online Services Ltd.   C   Visakhapatnam SSA   294   154   176	113	NetMagic Solutions (P) Ltd.	В		167	198
115   Starnet Online Services Ltd.   C   Visakhapatnam SSA   294   154     116   Surevin Internet Services Ltd   C   Ghaziabad SSA   157   150     117   Trans Virtual Pvt. Ltd.   C   Guwahati   150   150     118   Dialnet Communications Ltd.   B   Delhi   159   145     119   Assured Web Technologies Pvt.   C   Bhopal SSA   143   143     120   Srishti Open systems Pvt ltd.   C   Trivendrum   142   143     121   North East Online Services Pvt. Ltd.   C   Guwahati   126   141     122   Aksh Broadband Ltd.   C   Jaipur SSA   140   140     123   Chandra net Pvt. Ltd.   B   Gujrat   140   140     124   del DSL Internet Pvt. Ltd.   B   Gurgaon   124   139     125   Trident Netcom Solutions Pvt. Ltd.   A   All India   136   136     136   Manipal Ecommerce Ltd. (Manipal Control   Data Electronic Commerce Ltd. )   B   Karnataka   111   127     127   A-Team Information Technology Ltd.   C   Erode   125   125     128   Bhupati Hotels Pvt. Ltd.   A   All India   105   120     130   Q Tel Comtech Ltd.   C   Qurgaon   109   109     131   Reach Network India Pvt. Ltd.   A   All India   50   105     132   Networks Solutions Pvt. Ltd.   B   Gujrat   86   86     133   Amber Online Services Ltd.   B   Hydrabad   86   86     134   Gujrat State Petroleum Corp Ltd.   B   Gujarat   86   86     135   Development Centre of India (ER&DC)   C   Online State Petroleum Corp Ltd.   C   Nizamabad   72   72     137   12 Enterprise Ltd.   A   All India   36   65     138   L&T Finance Ltd. (L&T Netcom Ltd.)   A   All India   60   61     139   Micromap Satcom Pvt. Ltd.   B   Delhi   56   56     141   Shreedhar Infosys Ltd.   C   Varanasi SSA   61   54			В			
116   Surevin Internet Services Ltd						
117         Trans Virtual Pvt. Ltd.         C         Guwahati         150         150           118         Dialnet Communications Ltd.         B         Delhi         159         145           119         Assured Web Technologies Pvt.         C         Bhopal SSA         143         143           120         Srishti Open systems Pvt Itd.         C         Bhopal SSA         143         143           120         Srishti Open systems Pvt Itd.         C         Guwahati         126         141           121         North East Online Services Pvt. Ltd.         C         Guwahati         126         141           121         Ash Broadband Ltd.         C         Jajpur SSA         140         140           122         Aksh Broadband Ltd.         C         Jajpur SSA         140         140           123         Chandra net Pvt. Ltd.         B         Gurgat         140         140           124         del DSL Internet Pvt. Ltd.         B         Gurgat         140         140           124         del DSL Internet Pvt. Ltd.         A         All India         136         136           125         Trident Netcom Solutions Pvt. Ltd.         A         All India         136         138						
118         Dialnet Communications Ltd.         B         Delhi         159         145           119         Assured Web Technologies Pvt.         C         Bhopal SSA         143         143           120         Srishti Open systems Pvt Itd.         C         Trivendrum         142         143           121         North East Online Services Pvt. Ltd.         C         Guwahati         126         141           122         Aksh Broadband Ltd.         C         Jaipur SSA         140         140           122         Aksh Broadband Ltd.         C         Jaipur SSA         140         140           123         Chandra net Pvt. Ltd.         B         Gujrat         140         140           124         del DSL Internet Pvt. Ltd.         B         Gurgaon         124         139           125         Trident Netcom Solutions Pvt. Ltd.         A         All India         136         136           125         Trident Netcom Solutions Pvt. Ltd.         A         All India         136         136           126         Data Electronic Commerce Ltd.         B         Karnataka         111         127           127         A-Team Information Technology Ltd.         C         Erode         125 </td <td></td> <td></td> <td></td> <td></td> <td></td> <td></td>						
119						
120						
121         North East Online Services Pvt. Ltd.         C         Guwahati         126         141           122         Aksh Broadband Ltd.         C         Jajpur SSA         140         140           123         Chandra net Pvt. Ltd.         B         Gujrat         140         140           124         del DSL Internet Pvt. Ltd.         B         Gurgaon         124         139           125         Trident Netcom Solutions Pvt. Ltd.         A         All India         136         136           Manipal Ecommerce Ltd. (Manipal Control         B         Karnataka         111         127           126         Data Electronic Commerce Ltd.)         B         Karnataka         111         127           127         A-Team Information Technology Ltd.         C         Erode         125         125           128         Bhupati Hotels Pvt. Ltd.         C         Visakhapatnam         138         123           129         Estel Comm. Pvt. Ltd.         A         All India         105         120           130         Q Tel Comtech Ltd.         C         Gurgaon         109         109           131         Reach Network India Pvt. Ltd.         A         All India         50         105	113	Assured Web Technologies TVt.	+	Briopai OOA	140	170
121         North East Online Services Pvt. Ltd.         C         Guwahati         126         141           122         Aksh Broadband Ltd.         C         Jajpur SSA         140         140           123         Chandra net Pvt. Ltd.         B         Gujrat         140         140           124         del DSL Internet Pvt. Ltd.         B         Gurgaon         124         139           125         Trident Netcom Solutions Pvt. Ltd.         A         All India         136         136           Manipal Ecommerce Ltd. (Manipal Control         B         Karnataka         111         127           126         Data Electronic Commerce Ltd.)         B         Karnataka         111         127           127         A-Team Information Technology Ltd.         C         Erode         125         125           128         Bhupati Hotels Pvt. Ltd.         C         Visakhapatnam         138         123           129         Estel Comm. Pvt. Ltd.         A         All India         105         120           130         Q Tel Comtech Ltd.         C         Gurgaon         109         109           131         Reach Network India Pvt. Ltd.         A         All India         50         105	120	Srighti Onen systems Pyt Itd	C	Trivendrum	142	143
122		North Fast Online Services Pvt 1 td				
123   Chandra net Pvt. Ltd.						
124   del DSL Internet Pvt. Ltd.						
124         del DSL Internet Pvt. Ltd.         B         Gurgaon         124         139           125         Trident Netcom Solutions Pvt. Ltd.         A         All India         136         136           Manipal Ecommerce Ltd. (Manipal Control Data Electronic Commerce Ltd.)         B         Karnataka         111         127           126         Data Electronic Commerce Ltd.)         B         Karnataka         111         127           127         A-Team Information Technology Ltd.         C         Erode         125         125           128         Bhupati Hotels Pvt. Ltd.         C         Visakhapatnam         138         123           129         Estel Comm. Pvt. Ltd.         A         All India         105         120           130         Q Tel Comtech Ltd.         C         Gurgaon         109         109           131         Reach Network India Pvt. Ltd.         A         All India         50         105           Broad Range Application Integrated         Broad Range Application Integrated         A         All India         88         88           132         Networks Solutions Pvt. Ltd.         C         Bokaro SSA         88         88           133         Amber Online Services Ltd.	123	Chandra het F vt. Ltd.	10		140	140
125         Trident Netcom Solutions Pvt. Ltd.         A         All India         136         136           126         Manipal Ecommerce Ltd. (Manipal Control Data Electronic Commerce Ltd.)         B         Karnataka         111         127           127         A-Team Information Technology Ltd.         C         Erode         125         125           128         Bhupati Hotels Pvt. Ltd.         C         Visakhapatnam         138         123           129         Estel Comm. Pvt. Ltd.         A         All India         105         120           130         Q Tel Comtech Ltd.         C         Gurgaon         109         109           131         Reach Network India Pvt. Ltd.         A         All India         50         105           Broad Range Application Integrated         Broad Range Application Integrated         A         All India         50         105           132         Networks Solutions Pvt. Ltd.         C         Bokaro SSA         88         88           133         Amber Online Services Ltd.         B         Hydrabad         86         86           134         Gujrat State Petroleum Corp Ltd.         B         Gujarat         86         86           135         Development Centre of India	124	dal DSI Internet But I td	ь		124	120
Manipal Ecommerce Ltd. (Manipal Control Data Electronic Commerce Ltd.)         B         Karnataka         111         127           127         A-Team Information Technology Ltd.         C         Erode         125         125           128         Bhupati Hotels Pvt. Ltd.         C         Visakhapatnam         138         123           129         Estel Comm. Pvt. Ltd.         A         All India         105         120           130         Q Tel Comtech Ltd.         C         Gurgaon         109         109           131         Reach Network India Pvt. Ltd.         A         All India         50         105           Broad Range Application Integrated         A         All India         50         105           Broad Range Application Integrated         B         Hydrabad         86         86           132         Networks Solutions Pvt. Ltd.         C         Bokaro SSA         88         88           133         Amber Online Services Ltd.         B         Hydrabad         86         86           134         Gujrat State Petroleum Corp Ltd.         B         Gujarat         86         86           135         Development Centre of India (ER&DC)         C         Ghaziabad         76         76 <td></td> <td></td> <td></td> <td></td> <td></td> <td></td>						
126         Data Electronic Commerce Ltd.)         B         Karnataka         111         127           127         A-Team Information Technology Ltd.         C         Erode         125         125           128         Bhupati Hotels Pvt. Ltd.         C         Visakhapatnam         138         123           129         Estel Comm. Pvt. Ltd.         A         All India         105         120           130         Q Tel Comtech Ltd.         C         Gurgaon         109         109           131         Reach Network India Pvt. Ltd.         A         All India         50         105           Broad Range Application Integrated           132         Networks Solutions Pvt. Ltd.         C         Bokaro SSA         88         88           133         Amber Online Services Ltd.         B         Hydrabad         86         86           134         Gujrat State Petroleum Corp Ltd.         B         Gujarat         86         86           134         Gujrat State Petroleum Corp Ltd.         B         Gujarat         86         86           135         Development Centre of India (ER&DC)         C         Ghaziabad         76         76           136         Master Chip	125		A	All India	130	130
127         A-Team Information Technology Ltd.         C         Erode         125         125           128         Bhupati Hotels Pvt. Ltd.         C         Visakhapatnam         138         123           129         Estel Comm. Pvt. Ltd.         A         All India         105         120           130         Q Tel Comtech Ltd.         C         Gurgaon         109         109           131         Reach Network India Pvt. Ltd.         A         All India         50         105           Broad Range Application Integrated         Broad Range Application Integrated         Bokaro SSA         88         88           132         Networks Solutions Pvt. Ltd.         C         Bokaro SSA         88         88           133         Amber Online Services Ltd.         B         Hydrabad         86         86           134         Gujrat State Petroleum Corp Ltd.         B         Gujarat         86         86           135         Development Centre of India (ER&DC)         C         Ghaziabad         76         76           136         Master Chip         C         Nizamabad         72         72           137         izi Enterprise Ltd.         A         All India         60         65 <td>126</td> <td></td> <td>R</td> <td>Karnataka</td> <td>111</td> <td>127</td>	126		R	Karnataka	111	127
128         Bhupati Hotels Pvt. Ltd.         C         Visakhapatnam         138         123           129         Estel Comm. Pvt. Ltd.         A         All India         105         120           130         Q Tel Comtech Ltd.         C         Gurgaon         109         109           131         Reach Network India Pvt. Ltd.         A         All India         50         105           Broad Range Application Integrated         Broad Range Application Integrated         Bokaro SSA         88         88           132         Networks Solutions Pvt. Ltd.         C         Bokaro SSA         88         88           133         Amber Online Services Ltd.         B         Hydrabad         86         86           134         Gujrat State Petroleum Corp Ltd.         B         Gujarat         86         86           135         Development of Advanced Computing, C-DAC (Electronics Research and Computing, C-DAC (Electronics Resea						
129         Estel Comm. Pvt. Ltd.         A         All India         105         120           130         Q Tel Comtech Ltd.         C         Gurgaon         109         109           131         Reach Network India Pvt. Ltd.         A         All India         50         105           Broad Range Application Integrated         Broad Range Application Integrated         88         88           132         Networks Solutions Pvt. Ltd.         C         Bokaro SSA         88         88           133         Amber Online Services Ltd.         B         Hydrabad         86         86           134         Gujrat State Petroleum Corp Ltd.         B         Gujarat         86         86           Centre for Development of Advanced Computing, C-DAC (Electronics Research and Development Centre of India (ER&DC)         C         Ghaziabad         76         76           135         Development Centre of India (ER&DC)         C         Nizamabad         72         72           137         izi Enterprise Ltd.         A         All India         36         65           138         L&T Finance Ltd. (L&T Netcom Ltd.)         A         All India         60         61           139         Micromap Satcom Pvt. Ltd.         C         Lu	_					
130Q Tel Comtech Ltd.CGurgaon109109131Reach Network India Pvt. Ltd.AAll India50105Broad Range Application IntegratedBroad Range Application IntegratedBroad Range Application Integrated132Networks Solutions Pvt. Ltd.CBokaro SSA8888133Amber Online Services Ltd.BHydrabad8686134Gujrat State Petroleum Corp Ltd.BGujarat8686Centre for Development of Advanced Computing, C-DAC (Electronics Research and Computing, C-DAC (Electronics Research and Development Centre of India (ER&DC)CGhaziabad7676136Master ChipCNizamabad7272137i2i Enterprise Ltd.AAll India3665138L&T Finance Ltd. (L&T Netcom Ltd.)AAll India6061139Micromap Satcom Pvt. Ltd.CLucknow6060140Direct Internet Pvt. Ltd.BDelhi5656141shreedhar Infosys Ltd.CVaranasi SSA6154						
131Reach Network India Pvt. Ltd.AAll India50105Broad Range Application IntegratedBroad Range Application IntegratedBroad Range Application IntegratedBroad Range Application Integrated132Networks Solutions Pvt. Ltd.CBokaro SSA8888133Amber Online Services Ltd.Brydrabad8686134Gujrat State Petroleum Corp Ltd.Brydrabad8686Centre for Development of Advanced Computing, C-DAC (Electronics Research and Povelopment Centre of India (ER&DC)Crylical Graph						
Broad Range Application Integrated  132 Networks Solutions Pvt. Ltd.  133 Amber Online Services Ltd.  134 Gujrat State Petroleum Corp Ltd.  135 Centre for Development of Advanced						
132Networks Solutions Pvt. Ltd.CBokaro SSA8888133Amber Online Services Ltd.BHydrabad8686134Gujrat State Petroleum Corp Ltd.BGujarat8686Centre for Development of Advanced Computing, C-DAC (Electronics Research andCGhaziabad7676135Development Centre of India (ER&DC)CNizamabad7272137i2i Enterprise Ltd.AAll India3665138L&T Finance Ltd. (L&T Netcom Ltd.)AAll India6061139Micromap Satcom Pvt. Ltd.CLucknow6060140Direct Internet Pvt. Ltd.BDelhi5656141shreedhar Infosys Ltd.CVaranasi SSA6154	131		A	Ali india	50	105
133Amber Online Services Ltd.BHydrabad8686134Gujrat State Petroleum Corp Ltd.BGujarat8686Centre for Development of Advanced Computing, C-DAC (Electronics Research andCGhaziabad7676135Development Centre of India (ER&DC)CNizamabad7272136Master ChipCNizamabad7272137i2i Enterprise Ltd.AAll India3665138L&T Finance Ltd. (L&T Netcom Ltd.)AAll India6061139Micromap Satcom Pvt. Ltd.CLucknow6060140Direct Internet Pvt. Ltd.BDelhi5656141shreedhar Infosys Ltd.CVaranasi SSA6154	400	0 11		D. I 00.4		22
134Gujrat State Petroleum Corp Ltd.BGujarat8686Centre for Development of Advanced Computing, C-DAC (Electronics Research and 135CGhaziabad7676136Master ChipCNizamabad7272137i2i Enterprise Ltd.AAll India3665138L&T Finance Ltd. (L&T Netcom Ltd.)AAll India6061139Micromap Satcom Pvt. Ltd.CLucknow6060140Direct Internet Pvt. Ltd.BDelhi5656141shreedhar Infosys Ltd.CVaranasi SSA6154						
Centre for Development of Advanced Computing, C-DAC (Electronics Research and Development Centre of India (ER&DC)  C Ghaziabad  76  76  76  78  136 Master Chip C Nizamabad  72  72  137 i2i Enterprise Ltd. A All India 36  65  138 L&T Finance Ltd. (L&T Netcom Ltd.) A All India 60  61  139 Micromap Satcom Pvt. Ltd. C Lucknow 60  60  140 Direct Internet Pvt. Ltd. B Delhi 56  56  141 shreedhar Infosys Ltd. C Varanasi SSA				1 -		
Computing, C-DAC (Electronics Research and 135 Development Centre of India (ER&DC)         C Ghaziabad         76         76           136 Master Chip         C Nizamabad         72         72           137 i2i Enterprise Ltd.         A All India         36         65           138 L&T Finance Ltd. (L&T Netcom Ltd.)         A All India         60         61           139 Micromap Satcom Pvt. Ltd.         C Lucknow         60         60           140 Direct Internet Pvt. Ltd.         B Delhi         56         56           141 shreedhar Infosys Ltd.         C Varanasi SSA         61         54	134		В	Gujarat	86	86
135         Development Centre of India (ER&DC)         C         Ghaziabad         76         76           136         Master Chip         C         Nizamabad         72         72           137         i2i Enterprise Ltd.         A         All India         36         65           138         L&T Finance Ltd. (L&T Netcom Ltd.)         A         All India         60         61           139         Micromap Satcom Pvt. Ltd.         C         Lucknow         60         60           140         Direct Internet Pvt. Ltd.         B         Delhi         56         56           141         shreedhar Infosys Ltd.         C         Varanasi SSA         61         54						
136         Master Chip         C         Nizamabad         72         72           137         i2i Enterprise Ltd.         A         All India         36         65           138         L&T Finance Ltd. (L&T Netcom Ltd.)         A         All India         60         61           139         Micromap Satcom Pvt. Ltd.         C         Lucknow         60         60           140         Direct Internet Pvt. Ltd.         B         Delhi         56         56           141         shreedhar Infosys Ltd.         C         Varanasi SSA         61         54	40-					
137       i2i Enterprise Ltd.       A       All India       36       65         138       L&T Finance Ltd. (L&T Netcom Ltd.)       A       All India       60       61         139       Micromap Satcom Pvt. Ltd.       C       Lucknow       60       60         140       Direct Internet Pvt. Ltd.       B       Delhi       56       56         141       shreedhar Infosys Ltd.       C       Varanasi SSA       61       54						
138         L&T Finance Ltd. (L&T Netcom Ltd.)         A         All India         60         61           139         Micromap Satcom Pvt. Ltd.         C         Lucknow         60         60           140         Direct Internet Pvt. Ltd.         B         Delhi         56         56           141         shreedhar Infosys Ltd.         C         Varanasi SSA         61         54						
139         Micromap Satcom Pvt. Ltd.         C         Lucknow         60         60           140         Direct Internet Pvt. Ltd.         B         Delhi         56         56           141         shreedhar Infosys Ltd.         C         Varanasi SSA         61         54						
140Direct Internet Pvt. Ltd.BDelhi5656141shreedhar Infosys Ltd.CVaranasi SSA6154						
141shreedhar Infosys Ltd.CVaranasi SSA6154						
	140				56	56
142Czars Oleoresin Pvt. Ltd.CGulbarga9049	141	shreedhar Infosys Ltd.		Varanasi SSA	61	54
	142	Czars Oleoresin Pvt. Ltd.	С	Gulbarga	90	49

	Total			4549618	4926318
189	Vebtel Obconic Internet Protocol Pvt. Ltd.	В	Andhra Pradesh		1
188	Tata Power Broadband Company Ltd.	В	Mumbai	-	
187	(Broadband Solutions)	Α	All India	1	1
100	Reliance Engineering Associates Pvt. Ltd.	P	Aliulia Flauesii	14	1
186	Nomus Internet Systems	B	Andhra Pradesh	14	1
184	iServe India Pvt Ltd.	A	All India	1	1 1
183 184	Bharat Connect Ltd.	A B	Delhi	2	<u>2</u> 1
182	Bharti Aquanet Ltd. CMC Ltd.	A	All India All India	2	2
181	Worldwide com Pvt. Ltd.	C	Saharanpur	3 2	3 2
180	Surana Telecom Ltd.	В	Andhra Pradesh	3	3
179	Compucom (I) Ltd.	С	Jaipur SSA	3	3
178	Godrej Infotech Ltd.	В	Mumbai	4	4
177	Tandem Infotech Pvt. Ltd.,	С	Trivandrum	5	5
176	Punjab Cybernet pvt. Ltd.	В	Punjab	_	5
175	Punjab Communications Ltd	В	Punjab	5	5
174	Orissa Network Pvt. Ltd.	В	Orissa	5	5
173		В	Madhya Pradesh	5	5
172	Kushagra Telecom Pvt Ltd.	С	Ghaziabad SSA	16	5
171	Kerala communication Network Pvt. Ltd.	В	Kerala	5	5
170	Infomagic Services Pvt. Ltd.	В	Mumbai	5	5
169	Indus ind Cable Television Pvt. Ltd.	В	Mumbai	5	5
168	Haryana Cybernet Pvt. Ltd.	В	Haryana	5	5
167	Giga Solutions Pvt. Ltd.	В	Maharashtra	5	5
166	Bihar Network Pvt. Ltd.	В	Bihar	5	5
165	Software Technology Park of India	Α	All India	8	8
164	Samkhya Networks (P) Ltd.	С	Gurgaon	8	8
163	Cyquator Technologies Ltd.	Α	All India	7	9
162	World tel TamilNadu Pvt. Ltd.	В	excluding Chennai	10	10
161	Uttar Pradesh Network Pvt. Ltd.	В	(E&W) Tamilnadu circle	10	10
100	Deacon Dibaubanu Networks FVI. Ltd.		Uttar Pradesh	10	10
160	Beacon Broadband Networks Pvt. Ltd.	C	Durg SSA	10	10
158	RailTel Corporation of India Ltd.	A	All India	13	13
157 158	Astro Network India Pvt. Ltd.	A	All India	13	15 13
156	Ice Network (P) Ltd. World Phone Internet services (P) Ltd.	B A	Bangalore All India	15 15	15
155	Astra Infonets Pvt. Ltd.	В	Hydrabad	12	15
154	MX Solutions Pvt. Ltd.	В	Kerala	17	17
153	GNFC	A	All India	21	18
152	Essel Shyam Communication Ltd,	Α	All India	18	18
151	Paya Computers Services (P) Ltd.	С	Dhanbad	19	19
150	Sree Sree Infotainment Pvt. Ltd.	С	Vishakapatnam	20	20
149	PBC Venture Ltd. (earlier Chemical & Metallurgical Design Co. Ltd0)	В	Delhi	14	20
140	Karvy Consultant Ltd.		Aliulia Flaucsii	30	30
148	Karvy Consultant Ltd.	В	Andhra Pradesh	30	30
146	Indian Quotations Systems Pvt. Ltd.	В	Mumbai	32	32
145 146	Tata Power Company Ltd. Arun Girija Communications Pvt Ltd.	A C	All India Patna SSA	66 42	37 36
144	Access Online Pvt. Ltd.	В	Mumbai	49	45
				1	
143	Apna Telelink Pvt LTD	С	Jalandhar SSA	46	46

Table 4.1

# **Subscriber Base of Public Mobile Radio Trunking Service (PMRTS)**

Total number of operators: 15 Number of operators who submitted reports: 13

Sr. No.	Name of the Service Provider	Operative Area	Subscriber Base as on 31-03-2003	Subscriber Base as on 30-06-004
1	Aryadoot Transport Pvt Limited	Vishakhapatnam	930	939
	Total		930	939
2	Jet-Aiu Skyline Transport Pvt Ltd.	Indore	377	370
	Total		377	370
3	Container Movement (Bombay) Transport Pvt Ltd.	Delhi	239	239
	Total		239	239
4	Arya Offshore Services Pvt Ltd.	Mumbai	944	901
		Chennai	828	717
	Total		1772	1618
5	Hapag Llyod (German Express Shipping Agency (India) Pvt Ltd.	Navi Mumbai (Belapur)	474	396
		Delhi	343	353
	Total		817	749
6	United Liner Agencies of India (Pvt) Ltd	Delhi	815	569
		Jamnagar	0	0
		Calcutta	1039	953
	Total		1854	1522
7	Procall Limited	Delhi	6237	6475
		Jaipur	220	219
		Gurgaon	605	629
		Faridabad	299	273
	Total		7361	7596
8	The Arvind Mills Ltd.	Delhi	984	948
		Faridabad	1	1

		Mumbai	1118	1182
		Vashi	46	46
		Ahmedabad	311	305
		Baroda	635	668
		Surat	871	920
		Chennai	1069	1022
		Bangalore	1146	1432
Total			6181	6524
9 Iconet Cor Pvt. Ltd	mmunication	Kotagiri	License Surrendered	License Surrendered
		Yercaud	License Surrendered	License Surrendered
		Kodaikanal	License Surrendered	License Surrendered
Total			0	0
10 Smartalk	Pvt Limited	Pune	442	449
		Vashi	433	420
		Mumbai	290	303
Total			1165	1172
11 QuickCall		Bangalore	1776	1794
		Hyderabad	935	925
		Chennai	879	874
Total			3590	3593
12 Bhilwara 1 Services F	Telenet Pvt Limited	Mumbai	787	744
		Delhi	0	0
Total			787	744
13 Mobilkom	India Limited	New Delhi	66	66
		Shimla	17	17
		Dhanbad	0	0
Total			83	83
14 India Sato	om Ltd.	Bangalore	318	260
			318	260

ITI LTD.	Madurai		
15			
	Hyderabad	Report Not	Report Not
	Chennai	Submitted	Submitted
	Ahmedabad		
	Vadodra		
Total		NA	NA
16 Hofintel Ltd.	Hyderabad	Report Not	Report Not
		Submitted	Submitted
	Chennai		
Total		NA	NA
Grand Total		25474	25409

Table 4.2
Subscriber Base of VSAT Service Providers

S.No.	Service Provider	30.9.2003	31.12.2003	31.03.2004	30.6.2004	Percentage of
						Market Share
						(%) as on
						31.06.2004
1	Hughes	5928	7263	8395	9955	32.50%
2	HCL Comnet	4578	5833	8376	9581	31.28%
3	Comsat Max	3700	3833	4210	4085	13.34%
4	Bharti BT	3462	3824	3829	4053	13.23%
5	Essel Shyam	1631	2005	2040	2066	6.75%
6	Tata Services	90	176	367	503	1.64%
7	Telstra Vishesh*	156	159	159	159	0.52%
8	RPG Satellite	87	91	79		0.26%
	Communications					
	Pvt. Ltd.				79	
9	HFCL*	67	67	67	67	0.22%
10	ITI	53	53	53	53	0.17%
11	GNFC*	26	26	26	26	0.08%
	Total	19778	23330	27601	30627	100%

<sup>\*</sup> The Service Providers have not provided the data so the last quarter data have been retained.

Annex 1.1

Details of Basic Service Licenses issued to private operators

Service	Service	DoT. Letter. Reference	License No.	Date
Provider	Area	No.		
	MΡ			28.02.97
HFCL	Punjab	10-10-2003-BS-II / Vol-II	,	07.11.97
	Maharashtra	10-10-2003-BS-II	17-11/95-BS-II	30.09.97
	including			
Tata	Mumbai			
		10-10-2003-BS-II / Vol-II	17-16/95-BS-	04.03.98
Shyam	Rajasthan		II/Rajasthan	
		10-10-2003-BS-II	17-1/95-BS-II/Andra	04.11.97
Tata	ΑP		Pradesh	
Tata	TN	10-10-2003-BS-II	18-61/2001-BS-II	31.08.2001
Tata	Karnataka	10-10-2003-BS-II	18-59/2001-BS-II	31.08.2001
Tata	Delhi	10-10-2003-BS-II	18-57/2001-BS-II/Delhi	31.08.2001
Tata	Gujarat	10-10-2003-BS-II	18-58/2001- BS-II	31.08.2001
		10-10-2003-BS-II / Vol-II	18-113/2001-BS-II	20.07.2001
Reliance				
Reliance	Delhi	10-10-2003-BS-II / Vol-II	18-32/2001-BS-II	20.07.2001
Reliance	Gujarat	10-10-2003-BS-II / Vol-II	17-6/95-BS-II	18.03.97
Reliance	Haryana	10-10-2003-BS-II / Vol-II	18-30/2001-BS-II	20.07.2001
Reliance	HP	10-10-2003-BS-II / Vol-II	18-116/2001-BS-II	20.07.2001
Reliance	Karnataka	10-10-2003-BS-II / Vol-II	18-35/2001-BS-II	20.07.2001
Reliance	Kerala	10-10-2003-BS-II / Vol-II	18-38/2001-BS-II	20.07.2001
Reliance	MP	10-10-2003-BS-II / Vol-II	18-32/2001-BS-II	20.07.2001
Reliance	Maharashtra	10-10-2003-BS-II / Vol-II	18-36/2001-BS-II	20.07.2001
Reliance	Orissa	10-10-2003-BS-II / Vol-II	18-11 <mark>2/2001-BS-II</mark>	20.07.2001
Reliance	Punjab	10-10-2003-BS-II / Vol-II	18-31/2001-BS-II	20.07.2001
Reliance	Rajasthan	10-10-2003-BS-II / Vol-II	18-115/2001-BS-II	20.07.2001
Reliance	Tamil Nadu	10-10-2003-BS-II / Vol-II	18-29/2001-BS-II	20.07.2001
Reliance	UP(East)	10-10-2003-BS-II / Vol-II	18-34/2001-BS-II	20.07.2001
Reliance	UP(West)	10-10-2003-BS-II / Vol-II	18-39/2001-BS-II	20.07.2001

## Annex 2.1

## **List of Private Unified Access Service Providers**

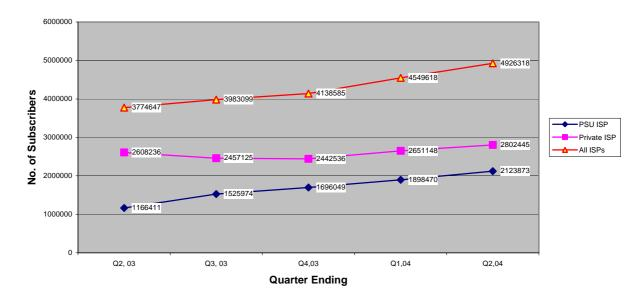
SERVICE AREA	Name of Service Provider
	Metro and Category A Service Areas
Delhi	Reliance Infocomm Ltd., Tata Teleservices Ltd., Bharti Cellular Ltd.
Mumbai	Reliance Infocomm Ltd., Tata Teleservices (Maharashtra) Ltd.,
IVIUITIDAI	Bharti Cellular Ltd.
Chennai	Reliance Infocomm Ltd., Tata Teleservices Ltd., Bharti Cellular Ltd.
Kolkata	Reliance Infocomm Ltd., Tata Teleservices Ltd., Bharti Cellular Ltd.
Andhra Pradesh	Reliance Infocomm Ltd., Tata Teleservices Ltd., Bharti Mobile Ltd.
Gujarat	Reliance Infocomm Ltd., Tata Teleservices Ltd., Bharti Cellular Ltd.
Karnataka	Reliance Infocomm Ltd., Tata Teleservices Ltd., Bharti Mobile Ltd.
Maharashtra	Reliance Infocomm Ltd., Tata Teleservices (Maharashtra) Ltd.,
	Bharti Cellular Ltd.
Tamil Nadu	Reliance Infocomm Ltd., Tata Teleservices Ltd., Bharti Cellular Ltd.
	Category B Service Areas
Haryana	Reliance Infocomm Ltd., Tata Teleservices Ltd., Bharti Cellular Ltd.
Kerala	Reliance Infocomm Ltd., Tata Teleservices Ltd., Bharti Cellular Ltd.
Madhua Dradach	Bharti Infotel Ltd., Reliance Infocomm Ltd., Tata Tele Service Ltd.,
Madhya Pradesh	Bharti Cellular Ltd.
Punjab	HFCL Infotel Ltd., Reliance Infocomm Ltd., Tata Teleservices Ltd.,
Fulljab	Bharti Mobile Ltd., Spice Communication Pvt. Ltd.
Rajasthan	Reliance Infocomm Ltd., Shyam Telelink Ltd., Tata Teleservices
Тајазитан	Ltd.
U.P. (West)	Hutchison Essar South Ltd., Reliance Infocomm Ltd., Tata
, ,	Teleservices Ltd., Bharti Cellular Ltd.
U.P. (East)	Bharti Cellular Ltd., Reliance Infocomm Ltd., Tata Teleservices Ltd.
West Bengal	Bharti Cellular Ltd., Reliance Infocomm Ltd., Tata Teleservices
- vvest berigar	Ltd., Hutchison Essar South Ltd., Dishnet DSL Ltd.
	Category C Service Areas
Assam	Dishnet DSL Ltd.
Bihar	Bharti Cellular Ltd., Reliance Infocomm Ltd., Tata Teleservices
	Ltd., Dishnet DSL Ltd.
Himachal	Reliance Infocomm Ltd., Tata Teleservices Ltd., Bharti Cellular
Pradesh	Ltd., Dishnet DSL Limited
Jammu &	Bharti Cellular Ltd., Dishnet DSL Ltd.
Kashmir	,
North-East	Dishnet DSL Ltd.
Orissa	Bharti Cellular Ltd., Reliance Infocomm Ltd., Tata Teleservices
011000	Ltd., Dishnet DSL Ltd.

Source: DOT

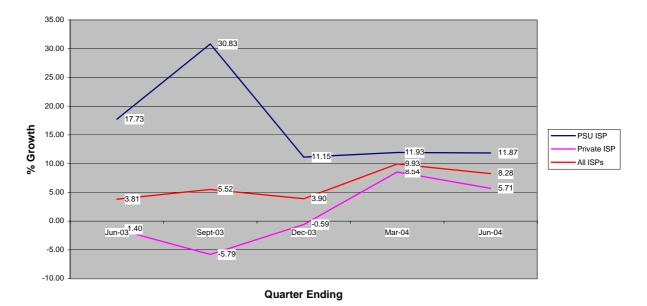
### Annex 3.1

### **Growth Pattern of Internet Subscribers**

#### **Growth Trends- Subscribers Base**



#### **Growth Trends-Rate**



# **List of Internet Telephony Service Providers**

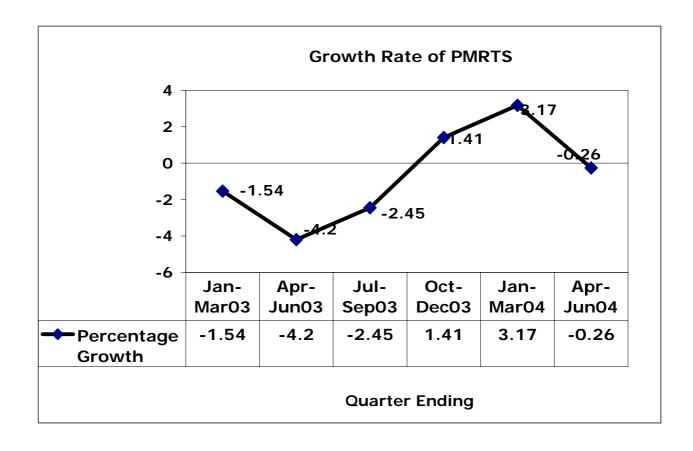
S.No.	Name of ISPs
1	Apna Telelink Pvt. Ltd.
2	Asianet Satellite Communications Ltd.
3	BG Broadband India Pvt. Ltd.
3	Bharti Broadband Network Ltd.
4	BSNL
5	City Online Services Pvt. Ltd.
6	Data Infosys Ltd.
7	Data Link Impex Pvt. Ltd.
8	Digital2Virtual SP Pvt. Ltd.
9	Dishnet DSL Ltd.
10	Estel Communications Pvt. Ltd.
10	
	Gateway Systems (I) pvt. Ltd.
12	Growth Compusoft Exports Ltd.
13	GTL Limited
14	Hathway Cable & Datacom Pvt. Ltd.
15	HCL Infinet Ltd.
16	Icenet.net Limited
17	In2Cable.Com(India) Ltd
18	iServe India Solutions Pvt. Ltd.
19	Jain Infonet Pvt. Ltd.
20	Karuturi Networks Ltd.
21	MTNL
22	Narmada Cyberzone Pvt. Ltd.
23	NetMagic Solutions(P) Ltd.
24	Nettlinx Ltd.
25	Online Media Solution Ltd.
26	Opto network Pvt. Ltd.
27	Ortel Communications Ltd.
28	PBC Venutres Ltd.
29	Primus Telecommunication India Ltd.
30	Rolta India Limited
31	SAB Infotech Pvt. Ltd.
32	Seven Star Dot Com
33	Sify Ltd.
34	Southern Online Services Ltd.
35	Surana Telecom Ltd.
36	Swiftmail Communications Ltd.
37	Trak Online Net India Pvt.Ltd
38	Trikon electronics Pvt. Ltd.
39	Value Healthcare Ltd.
40	VSNL
41	Wilnet Communications Pvt. Ltd.
40	World Dhone Internet Convince (D) Ltd

World Phone Internet Services (P) Ltd.

42

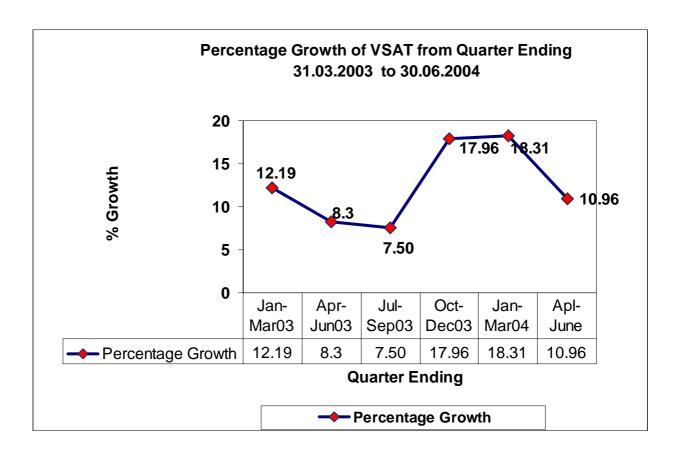
## Annex 4.1

## **Growth Rate of PMRTS subscribers**



Annex 4.2

## **Growth Rate of VSAT Subscribers**



Annex 5.1

# **Quality of Service Performance for Basic Services**

(Page 1)

																		(. 45	,,
	QoS Para	meters	New connections after registration of demand*	pel		Fault repair by next working day		Mean Time to Repair (MTTR)	Grade of service (calls per thousand)	Call completion rate in local network	Metering & billing credibility- % of bills disputed		Operator Assisted Trunk calls (% answered within time norm)	Shifts	Closures	Additional facility		Percentage of repeat faults	
				Faul	1)	2)	3)			5	Mete	3: △	calls: r	95%	of reque	ests			
S. No	Service Area	Service Providers	100% in < 7days	<3	>90% (Month-1)	>90% (Month-2)	>90% (Month-3)	<8 hrs	between local exchange (2/1000)	>65%	<0.1%,	Urgent calls: hr	Ordinary c	< 3 days		< 24hours	<1% (Month-1)	<1% (Month-2)	<1% (Month-3)
	ANDRA	BSNL	65.78	7.42	92.50	89.52	86.80	12.00	NA	55.90%	0.05	86.77	86.54	61.88	NA	NA	11.6 1	14.10	14.5
	PRADESH	RELIANCE	100.00	0.00	100.00	100.00	100.00	2.80	0.002	67.44%	0.07	N/App	N/App	100.00	100.00	100.00			0.00
1		TATA	93.30	2.04	96.17	98.28	83.15	9.20	0.001	78.48%	0.61	N/App	N/App	55.49	0.00	74.15	5.76	5.59	3.02
	BIHAR	BSNL	38.33	7.27	86.12	88.95	90.23	12.00	NA	54.90%	0.02	81.74	85.88	44.18	NA	NA	2.42	2.40	2.34
2	DITIAN	RELIANCE	100.00	0.01	100.00	100.00	100.00	2.10	0.002	59.87%	0.09	N/App	N/App	100.00	100.00	100.00		0.00	0.00
		MTNL	80.67	22.36	80.66	77.28	65.10	14.88	0.002	43.40%	0.14	80.91	77.61	74.23	99.74	91.56	11.9 1	11.59	11.4
	DELHI	RELIANCE	100.00	0.00	100.00	100.00	100.00	0.80	0.002	63.22%	0.09	N/App	N/App	100.00	100.00	100.00			0.00
		BHARTI	71.53	3.75	98.37	99.28	98.24	4.50	0.15	50.08%	0.06	55.03	63.00	20.35	74.00		8.66		8.25
3		TATA	98.97	0.24	99.59	96.49	35.26	14.00	0.001	46.00%	0.50	N/App	N/App	80.00	11.06	52.76	0.00	0.00	0.00

		BSNL	76.24	9.82	96.15	95.04	96.48	9.00	NA	60.60%	0.07	87.16	85.09	85.80	NA	NA	5.69	5.97	3.51
	GUJARAT	RELIANCE	100.00	0.00	100.00	100.00	100.00	2.60	0.002	64.98%	0.09	N/App	N/App	100.00	100.00	100.00	0.00	0.00	0.00
4		TATA	87.68	0.54	99.67	99.22	99.13	2.10	0.0059	56.31%	0.51	100.00	100.00	53.82	100.00	88.16	0.00	0.00	0.00
		BSNL(MP)	41.65	8.28	89.38	88.01	87.60	11.33	NA	67.70%	0.10	86.30	83.97	80.87	NA	NA	0.31	2.56	2.78
		BSNL(Chattis		40.40	04.00	E4 0E	75.00	40.00	NIA	00.000/	0.44	00.70	00.07	05.00	NIA	NIA	4.40	4 55	0.40
	CHATTISG ARH	garh)	66.16	16.13	84.23	51.05	75.66	19.00	NA 0.000	60.80%	0.11	99.79	99.87	65.09	NA NA		1.13		3.43
_	AMI	RELIANCE	100.00	0.01	100.00	100.00	100.00	3.80	0.002	67.57%	0.08	N/App	N/App	100.00	NA	NA	0.00		0.00
5		BHARTI	98.54	1.67	98.27	97.00	95.62	5.00	0.000	64.10%	0.06	93.72	N/App	56.29	100.00	94.89	2.73		1.89
	MAHARAS	BSNL	64.16	7.75	85.06	90.27	85.61	16.00	NA	58.80%	0.04	84.94	91.23	77.83	NA		5.02		4.43
	HTRA	RELIANCE	100.00	0.00	100.00	100.00	100.00	1.80	0.002	66.78%	0.06	N/App	N/App	100.00	100.00	100.00			0.00
6		TATA	91.81	5.03	100.00	100.00	99.01	3.00	0.001	61.05%	2.35	N/App	N/App	51.84	0.00	17.51	7.23	9.33	7.98
		BSNL	93.19	12.53	93.21	93.49	94.10	14.00	NA	65.50%	0.05	87.03	20.19	93.93	NA	NA	1.49	1.54	1.75
	PUNJAB	RELIANCE	100.00	0.00	100.00	100.00	100.00	2.50	0.002	57.64%	0.09	N/App	N/App	100.00	100.00	100.00	0.00	0.00	0.00
7		HFCL	95.90	7.11	94.15	88.74	65.41	9.74	0.000	74.69%	0.06	N/App	N/App	62.76	93.97	98.98	6.27	8.50	9.20
	RAJASTHA	BSNL	34.15	10.43	91.66	85.56	100.00	11.00	NA	60.50%	0.05	89.16	100.00	42.90	NA	NA	3.62	2.90	2.50
	N N	RELIANCE	100.00	0.01	100.00	100.00	100.00	2.10	0.002	64.21%	0.08	N/App	N/App	100.00	100.00	100.00	0.00	0.00	0.00
8		SHYAM	100.00	3.71	94.90	96.58	99.80	5.20	0.001	66.00%	0.03	N/App	N/App	95.18	100.00	94.76	0.59	0.57	0.44
		BSNL	70.53	5.93	96.57	96.27	96.54	8.00	NA	69.10%	0.03	99.00	98.88	80.16	NA	NA	0.17	1.64	0.99
	TAMILNAD	RELIANCE	100.00	0.00	100.00	100.00	100.00	0.60	0.002	65.71%	0.07	N/App	N/App	100.00	100.00	100.00	0.00	0.00	0.00
	U	BHARTI	87.12	1.86	100.00	99.94	100.00	1.80	0.001	67.46%	0.26	100.00	100.00	49.89	100.00	37.31	0.98	2.04	2.12
9		TATA	87.12	0.10	92.68	100.00	95.03	4.50	0.0018	64.69%	0.19	N/App	N/App	15.59	100.00	70.72	0.00	0.00	0.55
		BSNL	64.45	8.88	92.58	93.26	93.40	13.67	NA	69.40%	0.06	54.49	78.37	39.86	NA	NA	3.70	3.75	3.89
	HARYANA	RELIANCE	100.00	0.01	100.00	100.00	100.00	2.60	0.002	57.02%	0.06	54.49	78.37	100.00	100.00	100.00	0.00	0.00	0.00
10		BHARTI	91.58	3.27	99.70	99.34	98.75	5.80	0.100	47.43%	0.04	64.78	64.56	38.07	96.68	87.84	7.57	7.26	7.75
		BSNL	69.52	7.42	95.09	94.60	95.67	3.00	NA	58.60%	0.06	94.95	96.96	69.91	NA	NA	6.23	6.92	7.54
	KARNATA	RELIANCE	100.00	0.00	100.00	100.00	100.00	1.60	0.002	69.52%	0.07	N/App	N/App	100.00	100.00	100.00			0.00
	KA	BHARTI	94.49	0.56	99.86	99.67	97.77	3.10	0.000	60.04%	0.25	Nil	40.37	21.52	10.05	89.99	4.27		5.09
11		TATA	17.61	0.25	88.04	97.46	84.51	11.31	0.0003	57.51%	0.62	N/App	N/App	58.64	37.49		5.43		4.48

Operator not meeting prescribed benchmark

NA Not available N/App

Not Applicable

(Page 2)

	QoS Paran	neters	New connections after registration of demand*	Fault incidences per 100/sub/mth)		Fault repair by next working day		Mean Time to Repair (MTTR)	en Grade of service (calls per thousand)	Call completion rate in local network	Metering & billing credibility- % of bills disputed		Operator Assisted Trunk calls (% answered within time norm)		Closures	Addi		Percentage of repeat faults	(Fage 2)
S. No	Service Area	Service Provider	100% in < 7days	<3	>90% (Month-1)	>90% (Month-2)	>90% (Month-3)	<8 hrs	a) Junction between local exchange (2/1000)	>65%	<0.1%,	Urgent calls: <1 hr	Ordinary calls: (c	s s s s s	S		<1% (Month-1)	<1% (Month-2)	<1% (Month-3)
12	A&N	BSNL	80.35	14.91	91.42	89.69	94.13	13.00	NA	44.40%	0.08	90.91	74.96	100.00	NA	NA	1.86	2.32	2.89
13	Assam	BSNL	72.07	7.96	97.07	97.03	96.96	24.00	NA	72.70%	0.09	80.95	80.95	44.18	NA	NA	0.83	0.84	0.56
14		BSNL	34.84	10.77	92.41	81.81	93.05	20.00	NA	74.80%	0.06	84.14	83.21	64.69	NA	NA	20.00	26.97	20.00
	Chennai	Reliance	100.00	0.00	100.00	100.00	100.00	1.20	0.002	68.07%	0.08	N/App	N/App	100.00	100.00	100.00	0.00	0.00	0.00
		TATA	71.48	0.29	94.71	99.57	89.07	5.27	0.0002	65.42%	0.31	54.16	N/App	28.22	100.00	58.71	1.76	11.74	1.52
	ПР	BSNL	12.63	10.07	96.54	96.79	97.35	6.00	NA	63.50%	0.15	83.81	81.75	57.96	NA	NA	0.74	1.12	1.26
15		RELIANCE	100.00	0.18	100.00	100.00	100.00	0.50		69.52%	0.00	N/App	N/App	100.00	Nil	100.00	0.00	0.00	0.00
16	Jhar khand	BSNL	17.57	8.70	82.98	75.21	90.45	17.00	NA	29.40%	0.09	94.95	96.96	5.54	NA	NA	1.20	1.22	1.54
17	J&K	BSNL	1.86	14.58	68.81	82.32	69.73	12.00	NA	46.20%	0.03	66.38	74.06	42.93	NA	NA	7.42	8.19	8.18
	Kerala	BSNL	54.21	10.12	88.35	84.97	85.30	20.00	NA	65.80%	0.03	91.65	58.29	58.29	NA	NA	7.67	10.28	10.54
18		RELIANCE	100.00	0.00	100.00	100.00	100.00	2.20	0.002	65.91%	0.09	N/App	N/App	100.00	100.00	100.00	0.00	0.00	0.00
	Kolkata	RELIANCE	100.00	0.00	100.00	100.00	100.00	1.50	0.002	65.98%	0.09	N/App	N/App	100.00	100.00	100.00	0.00	0.00	0.00

19		BSNL	42.81	6.15	90.80	90.80	90.80	23.00	NA	48.10%	0.07	37.55	79.23	51.61	NA	NA	2.79	2.96	2.79
		TATA	NA	4.85	94.71	99.57	89.07	2.00	0.002	62.52%	7.55	N/App	N/App	62.89	0.00	73.83	1.76	11.74	1.52
	Mumbai	RELIANCE	100.00	0.00	100.00	100.00	100.00	2.80	0.002	66.64%	0.09	N/App	N/App	100.00	100.00	100.00	0.00	0.00	0.00
20		MTNL	18.37	9.23	82.91	81.57	80.40	28.68	0.0007	52.10%	0.14	75.08	72.03	18.67	99.74	75.81	14.78	13.04	16.36
21	NE-I	BSNL	29.61	7.19	71.22	73.50	68.48	43.00	NA	40.50%	0.12	84.11	84.61	24.88	NA	NA	0.19	2.13	3.40
22	NE-II	BSNL	28.38	6.70	64.28	66.58	81.09	15.00	NA	34.00%	0.05	78.84	68.89	33.07	NA	NA	2.78	1.25	3.71
	Orissa	BSNL	20.82	7.05	88.47	93.90	93.06	10.00	NA	62.30%	0.14	88.41	98.18	78.96	NA	NA	1.31	1.16	1.22
23		RELIANCE	100.00	0.02	100.00	100.00	100.00	2.20	0.002	64.06%	0.08	N/App	N/App	100.00	100.00	100.00	0.00	0.00	0.00
	UP-E	BSNL	38.79	8.26	88.00	86.00	89.00	8.00	NA	67.40%	0.01	75.17	94.15	34.22	NA	NA	1.10	1.20	0.93
24		RELIANCE	100.00	0.00	100.00	100.00	100.00	1.50	0.002	58.15%	0.09	N/App	N/App	100.00	100.00	100.00	0.00	0.00	0.00
	UP-W	BSNL	42.66	8.25	96.02	96.04	96.05	5.00	NA	67.70%	0.07	87.41	86.89	71.08	NA	NA	3.67	1.60	1.22
25		RELIANCE	100.00	0.01	100.00	100.00	100.00	1.20	0.002	58.53%	0.08	N/App	N/App	100.00	100.00	100.00	0.00	0.00	0.00
26	Uttaranch al	BSNL	46.95	9.00	92.05	93.44	98.06	6.00	NA	67.40%	0.01	75.17	94.15	34.22	NA	NA	1.43	0.93	0.90
	West	BSNL	25.79	7.42	89.39	90.04	89.03	19.00	NA	70.90%	0.05	93.26	93.37	46.19	NA	NA	2.03	1.43	1.10
27	Bengal	RELIANCE	100.00	0.02	100.00	100.00	100.00	1.00	0.002	66.77%	0.08	N/App	N/App	100.00	100.00	100.00	0.00	0.00	0.00

Annex 5.2 Quality of Service Performance for Cellular Services

	Details QoS Paramete	ers for C	ellular Se	ervices as	reported I	by CMSPs f	or the qu	arter ending	g 31st Jur	ne 2004	
		Fault I	ncidence &	Repair		Network Per	formance		Billir	ng Complai	nts
		(I)	(ii)	(iii)	(I)	(ii)	(iii)	(iv)	(I)	(ii)	iii)
Sr. No.	Operators with Circles	No. of faults per 100 subscribers/Month)	Faults cleared within 24 hrs	Accoumulated down time of community isolation	Call Success Rate (within licencees own network)	Service Access Delay	Call Drop Rate	% of connection with good voice quality	Complaints per 100 bills issued	% of complaints resolved within 4 weeks	Period of all refunds/ payment due to customers from the date of resolution of complaints as in (ii) above
		· · ·				Benchi	marks	1			<del>-                                    </del>
		<1%	100%	<24 hrs	>99%	9 to 20 sec	<3%	>95%	<.1%	100%	<4 weeks
(i)	'A' Circle										
1	BPL, MH	1.44%	62.00%	58.37 hrs	99.33%	5 sec	1.27%	98.05%	0.100%	100.00%	30 Days
2	IDEA Cellular, MH	0.00%	100.00%	105.33 hrs	96.39%	13.55 sec	1.24%	98.15%	0.034%	100.00%	30 Days
3	Tata, MH	1.83%	99.04%	Nil	93.09%	18 sec	0.83%	97.39%	0.510%	93.00%	NA
_	DONI MLI	1.90%	71.00%	77.3 hrs	85.60%	2.3 sec	2.20%	92.30%	1.600%	93.00%	4 Days
4	BSNL, MH	1.50 /0	1 110070	1 1 10 1110							
<u>4</u> 5		0.45%			89.14%	9.31 sec	1.04%	94.58%	0.200%	100.00%	30 Days
	Bharti Cellular, MH & Goa		100.00%	21.45 hrs		9.31 sec 10.9 sec	1.04% 1.20%	94.58% 96.60%	0.200% 0.100%		
5	Bharti Cellular, MH & Goa	0.45%	100.00% 100.00%	21.45 hrs 17.5 hrs	89.14%					100.00%	12 Days
5	Bharti Cellular, MH & Goa Fascel - Hutch GJ Tata, GJ	0.45% 0.01%	100.00% 100.00% 100.00%	21.45 hrs 17.5 hrs 36.42 hrs	89.14% 99.99%	10.9 sec	1.20%	96.60% 98.50%	0.100%	100.00% 100.00%	12 Days 30 Days

10	Bharti Cellular, GJ	0.11%	100.00%	20.82 hrs	99.55%	13 sec	1.12%	98.22%	0.040%	100.00%	14 Days
11	Tata, AP	1.63%	84.00%	1.32 hrs	99.42%	7 sec		99.60%	0.510%	93.00%	ŇA
12	IDEA Cellular, AP	0.00%	100.00%	1.10 hrs	99.97%	9.59 sec		97.71%	0.070%	100.00%	2 Days
13	Bharti Mobile, AP	0.01%	100.00%	12.41 hrs	98.67%	10 sec	1.34%	98.61%	0.040%	100.00%	30 Days
14	BSNL, AP	0.02%	97.33%	NIL	98.00%	6 sec	1.80%	99.00%	0.020%	97.00%	7 Days
15	Hutchison Essar, AP	1.00%	94.00%	24 hrs	90.10%	5 sec	1.02%	98.00%	2.130%	99.80%	30 Days
16	Bharti Mobile, KTK	0.07%	100.00%	23.5 hrs	99.05%	7 sec	1.98%	95.60%	0.005%	100.00%	30 Days
17	Spice Comm., KTK	0.18%	100.00%	2.3 hrs	99.71%	9 sec	1.54%	98.67%	0.040%	100.00%	7 Days
18	BSNL, KTK	0.80%	100.00%	8.4 hrs	90.50%	9 sec	1.30%	97.00%	3.100%	100.00%	7 Days
19	Hutchison Essar, KTK	0.50%	100.00%	25.76 hrs	97.80%	10.37 sec	1.12%	98.33%	0.050%	100.00%	2 Days
20	Tata, KTK	0.10%	95.00%	9.04 hrs	98.00%	15 sec	1.35%	96.00%	0.160%	95.00%	30 Days
21	Tata, TN	0.03%	90.00%	4.57 hrs	98.02%	1.26 sec	1.01%	92.20%	0.200%	100.00%	30 Days
22	BPL Cellular, TN	0.35%	100.00%	66.32 hrs	99.13%	9.77 sec	1.33%	99.56%	0.320%	100.00%	30 Days
23	Aircel, TN	0.00%	100.00%	14.30 hrs	99.20%	11.3 sec	1.71%	95.70%	0.090%	99.30%	24 Days
24	BSNL, TN	1.40%	99.10%	NIL	95.10%	9 sec	1.30%	93.60%	0.400%	100.00%	14 Days
25	Bharti Cellular, TN	0.47%	99.00%	4.8 hrs	93.00%	20 sec	3.23%	97.34%	0.300%	100.00%	2 Days
	B' Circle										
26	Escotel Mobile, KR	0.00%	100.00%	7.49 hrs	99.36%	1.92 sec	1.54%	97.29%	0.570%	100.00%	30 Days
27	BPL Cellular, KR	0.26%	100.00%	4.24 hrs	99.73%	12.3 sec	2.37%	96.83%	0.140%	100.00%	30 Days
28	BSNL, KR	1.80%	95.70%	199 hrs	87.40%	16 sec	1.80%	91.40%	1.600%	82.00%	30 Days
29	Bharti Cellular, KR	0.07%	100.00%	0 hrs	99.19%	20 sec	1.91%	98.59%	0.060%	100.00%	1 Day
30	Spice Comm., PB	0.49%	98.90%	41.66 hrs	99.20%	8 sec	1.12%	99.30%	0.016%	100.00%	30 Days
31	Bharti Mobile, PB	0.03%	100.00%	2.91 hrs	99.10%	9 sec	1.31%	99.70%	0.065%	100.00%	1 Day
32	BSNL, PB	0.00%	92.70%	207 hrs	97.40%	3.8 sec	0.80%	91.80%	6.700%	100.00%	30 Days
33	Escotel Mobile, HR	0.23%	100.00%	10.04 hrs	99.77%	14.91 sec	0.96%	99.22%	0.070%	100.00%	35 Days
34	Aircel Digilink, HR	0.01%	100.00%	20 hrs	99.85%	9 sec	1.90%	99.00%	0.100%	100.00%	24 Days
35	BSNL, HR	0.20%	99.19%	9 hrs	93.43%	5.61 sec	2.81%	97.16%	0.040%	100.00%	30 Days
36	Bharti Cellular, HR	0.10%	100.00%	2.08 hrs	99.40%	9 sec	1.37%	99.80%	0.067%	100.00%	1 Day

1 .	i	i	İ	ĺ	Ì	Í	1	-		İ	Í
37	Escotel Mobile, UP(W)	0.07%	100.00%	8.93 hrs	99.51%	11.67 sec	1.52%	97.81%	0.670%	100.00%	30 Days
38	BSNL,UP(W)	0.90%	82.00%	NIL	100.00%	17 sec	2.90%	99.00%	0.260%	99.20%	NA
39	Bharti Cellular, UP(W)	0.28%	NA	13.67 hrs	99.15%	11 sec	2.28%	96.20%	0.086%	100.00%	30 Days
40	Aircel Digilink, UP(E)	0.79%	100.00%	Nil	99.98%	14 sec	2.20%	96.25%	0.045%	100.00%	18 Days
41	BSNL, UP(E)	1.30%	98.00%	3 hrs	94.50%	11 sec	4.20%	95.00%	0.100%	100.00%	30 Days
42	Aircel Diglink, RJ	0.11%	100.00%	14.40 hrs	100.00%	13 sec	1.77%	98.46%	0.080%	100.00%	7 Days
43	Hexacom, RJ	0.87%	54.13%	68.29 hrs	98.20%	5.45 sec	1.49%	91.70%	0.014%	100.00%	1 Day
44	BSNL, RJ	1.60%	92.40%	28 hrs	98.40%	5.4 sec	1.50%	92.00%	1.200%	99.70%	35 Days
45	IDEA Cellular, MP	0.18%	100.00%	9.8 hrs	99.20%	12.17 sec	0.91%	99.45%	0.190%	100.00%	30 Days
46	Reliance, MP	0.00%	98.00%	47.21 hrs	100.00%	8.91 sec	2.58%	95.31%	0.050%	100.00%	1 Day
47	BSNL, MP	1.20%	96.10%	NIL	94.70%	2.6 sec	1.20%	99.00%	0.100%	100.00%	30 Days
48	Bharti Cellular, MP & Chhatt.	0.10%	100.00%	2.28 hrs	99.70%	7.31 sec	0.96%	99.48%	0.094%	100.00%	30 Days
49	Reliance, WB	0.02%	100.00%	37.10 hrs	99.00%	9.52 sec	2.55%	98.30%	0.000%	NA	NA
50	BSNL, WB	0.60%	100.00%	NIL	98.60%	5.8 sec	2.70%	98.60%	0.000%	100.00%	NIL
	C' Circle										
51	Bharti Telenet, HP	0.06%	100.00%	3.08 hrs	99.08%	9 sec	1.36%	99.82%	0.060%	100.00%	1 Day
52	Reliance, HP	0.16%	100.00%	16.08 hrs	95.19%	7.48 sec	2.14%	99.07%	0.000%	100.00%	10 Days
53	BSNL, HP	1.20%	71.30%	NIL	90.40%	5.7 sec	3.40%	90.00%	1.200%	100.00%	NIL
54	Reliance, BR & Jharkhand	0.01%	100.00%	20.52 hrs	99.00%	8.51 sec	2.06%	99.30%	0.000%	100.00%	7 Days
55	BSNL, BR	0.10%	93.50%	10.5 hrs	97.20%	7 sec	3.00%	91.78%	0.200%	99.90%	21 Days
56	Reliance, ORISA	0.10%	100.00%	0 hrs	99.44%	8.38 sec	2.18%	98.50%	0.000%	100.00%	NA
57	BSNL, OR	0.20%	90.00%	103 hrs	90.00%	7 sec	2.50%	93.00%	0.730%	100.00%	Nil
58	Reliance, AS	0.02%	100.00%	0 hrs	99.00%	9.87 sec	1.18%	97.09%	0.020%	100.00%	NA
59	BSNL J&K	1.90%	99.50%	23.5 hrs	97.00%	11 sec	2.50%	98.00%	0.100%	100.00%	21 Days
60	Reliance, NE	0.00%	100.00%	0 hrs	99.00%	9.68 sec	1.14%	98.37%	0.003%	100.00%	5 days
	METRO										
61	Bharti Cellular, Delhi	0.32%	100.00%	Nil	99.21%	12 sec	1.89%	96.12%	0.058%	100.00%	30 Days

62	Hutchison Essar, Delhi	1.00%	100.00%	Nil	99.98%	10 sec	1.21%	95.62%	0.016%	100.00%	3 Days
63	MTNL,Delhi	0.21%	100.00%	Nil	98.89%	12 sec	1.06%	95.20%	0.096%	100.00%	30 Days
64	IDEA Cellular, Delhi	0.40%	100.00%	Nil	99.08%	7 sec	0.48%	97.13%	0.120%	100.00%	45 Days
65	Tata, Delhi	0.10%	84.00%	2.1 hrs	95.66%	13.1 sec	0.82%	NA	0.620%	100.00%	1 Day
66	BPL Mobile, Mumbai	0.29%	100.00%	10.24 hrs	99.34%	15.65 sec	1.63%	98.38%	0.100%	100.00%	40 Days
67	Hutchison Max, Mumbai	0.28%	100.00%	Nil	99.23%	9 sec	1.65%	98.04%	0.030%	100.00%	30 Days
68	MTNL, Mumbai	0.00%	100.00%	Nil	99.20%	12 sec	1.95%	96.00%	0.010%	100.00%	30 Days
69	Bharti Cellular, Mumbai	0.03%	97.14%	0 hrs	98.00%	13 sec	1.24%	99.72%	0.070%	100.00%	1 Day
70	Tata, Mumbai	1.75%	100.00%	1.8 hrs	95.85%	29 sec	0.97%	94.88%	3.120%	65.00%	NA
71	Aircel Cellular Ltd, Chennai	0.42%	100.00%	23 hrs	100.00%	12 sec	1.06%	95.10%	0.230%	100.00%	30 Days
72	Bharti Mbinet, Chennai	0.33%	95.37%	0 hrs	96.30%	17.41 sec	1.92%	97.74%	0.140%	100.00%	5 days
73	Hutchison Essar, Chennai	0.09%	100.00%	Nil	100.00%	560 sec	0.75%	98.30%	0.670%	100.00%	30 Days
74	Tata, Chennai	0.06%	91.00%	0 hrs	96.97%	1.28 sec	1.12%	92.45%	0.240%	100.00%	30 Days
75	Bharti Mobinet, Kolkata	1.54%	100.00%	0 hrs	99.61%	15.3 sec	1.26%	98.77%	0.610%	100.00%	30 Days
76	Hutchison, Kolkata	0.04%	100.00%	Nil	99.76%	17 sec	1.00%	96.15%	0.110%	100.00%	30 Days
77	BSNL, Kolkata	3.90%	73.70%	NIL	98.00%	7 sec	2.00%	98.00%	1.500%	100.00%	30 Days
78	BSNL, Chennai	0.78%	100.00%	NIL	98.70%	12 sec	1.20%	100.00%	0.600%	100.00%	7 Days

NA = Not Available,

Operators not meeting the Benchmark

Annex 5.3

# **Quality of Service Performance for ISPs**

S. No.	Name of the Service Provider TRAI Benchmarks		Service Activation time	Time to Access	Access Portability in 1 <sup>st</sup> attempt (in %)	Access Portability in 2 <sup>nd</sup> attempt (in %)	Access Portability in 3rd attempt (in %)	ISP Node unavailability	Grade of Service (QoS)	Mean time to Restore of faults resulting as per subscriber complaints
s			6 hrs	30 sec	80	90	99	30 min	1 : 100	3 days
1	Bharat Sanchar Nigam Ltd.		0-2 hrs	15-30 sec	92	98	100	Nil	1:100	0-4 hrs
2	VSNL		2-4 hrs	30 sec	80	90	99	Nil	Not provided by BSO	10-15 min
3	MTNL	Delhi	Instant Online	30 sec	99.67	99.99	Nil	-	0.01	5 min
		Mumbai	Immediate	26 sec	100	=	-	-	1 in 200	15 min
4	Sify Ltd.		3 min	30 sec	90	95	99	20 min	0.005	4 hrs
5	Reliance Communications Infrastructure Ltd.		Online	<28 sec	96	100	-	Nil	Not provided by BSO	Within 3 days
6	Data Infosys		3-5 min	25-30 sec	90	95	99	30 min	1:100	15 min
7	Tata Internet Services Ltd.		<5 min	30 sec	90	95	99	0.01%	100 users for 1 PSTN port	40 min
8	Bharti Info	Bharti Infotel Ltd.		30-35 sec	98.5	99	100	15 min	1:100	2 hrs
9	HCL Infin	et Ltd.	3 min	30 sec	99	99.2	99.5	18 min	1:200	16-18 hrs
10	Sab Infote	Sab Infotech		<30 sec	90	95	100	<30 min	0 in 100	>1 Hr
11	Icenet.ne	t Limited	2 hr	20 sec	85	95	100	Never 1:100		-
12	Shyam Internet Services Pvt. Ltd.		30 min	30 sec	98	99	100	30 min	1%	2 hrs
13	Trak Onlin India Pvt.		5½ hrs	31 sec	83	97	100	Nil	0.03	1-2 hrs
14	Hathway Datacom		-	-	-	-	-	-	-	-
15	Tata Tele (Maharas (Hughes	htra) Ltd.	0 sec	25 sec	98.1	100	N.A.	Nil	1:1000	1 hr
16	Data Acc		Online	30 sec	98	99	99.5	Nil	No blocked calls	-
17	Fascel Lt	d. *	-	-	-	-	-	-	-	-
18	WWW Communi Ltd.	cations	4-5 min	20-35 sec	85	96	99	30 min	-	10-15 min
19	Rolta Indi	a Ltd.	15 min	28 sec	83.7	90.3	99	Nil	0 in 100	3.40 min
20	HFCL Infotel Ltd.		2 min	30 sec	98.20	99.20	100	Nil	0.85 in 100	10.27 min

<sup>\*</sup>are not providing Internet Access on Dial Up. Internet Access on Mobile is provided via WAP Setup but they have been included in Top 20 on the basis of Total Number of Subscribers.