

Telecom Regulatory Authority of India

The Indian Telecom Services
Performance Indicators October - December 2006

17th April 2007

TRAI

Mahanagar Doorsanchar Bhawan, Jawahar Lal Nehru Marg, New Delhi-110002

> Tel: +91-11- 23211934 Fax: +91-11- 23211998 Web: www.trai.gov.in

CONTENTS

OBSI	ERVATIONS	S: -					Page
Exect	duction utive Summ terly results	-	glance	.			4 5 14
_	oter One oter Two	:		formance of forman			16 20
Chap	ter Three	:	Perf	formance of I	Interne	t Services	27
Chap	ter Four	:	Perf	formance of	Value A	Added Services	30
			(i)	PMRTS	(ii)	VSAT	
Chap	ter Five	:	Qua	ality of Servi	ce (QoS) Performance	31
Chap	ter Six	:		ormance of (io Broadcast		•	36
<u>TABI</u>	LES:						
1.1 1.2 1.3 2.1 2.2 2.3 3.1 4.1 4.2 6.1	Details of Details of Details of Subscriber Subscriber Subscriber Range of regularly of Information channels of Details o	Public Villager Base PMRTS Base PMRTS Lumber arried to on lecton to the converse of the converse public pub	e Call (e Public of Wirele of Public of Public of VS) er of charge of New Parted in	ay Channels to Pay Chan	s (VPT) tors rs ribers E ces Radio T Provider FTA, L	Base runk rs	40 41 42 43 44 45 46 49 50 51
6.3 6.4	Total Adve No. of App				nt/Lice	nses Issued in	55
6.5	respect of No. of App respect of	licatio	ns/Le	tters of Inter	nt/Lice	nses Issued in	56 57

ANNEXURES:

1.1	Details of Wireline Service Licenses issued to private operato	rs 58
2.1	List of Cellular, Wireline & Unified Access Service Providers	59
2.2	Usage Pattern for GSM	62
2.3	Usage Pattern for CDMA	64
2.4	Average Subscriber Outgo (rental + call charges) Per Min.	66
3.1	Growth Pattern of Internet subscribers	67
3.2	List of Internet Telephony Service Providers	68
4.1	Growth Rate of PMRTS subscribers	69
4.2	Growth Rate of VSAT Subscribers	70
5.1	Quality of Service Performance for Basic Services	71
5.2	Quality of Service Performance for Cellular Mobile Services	75
5.3	Quality of Service Performance for ISPs	83

INTRODUCTION

- 1.1 This report provides an update on the growth trends for the telecom services in the country for the period **October-December 2006.** This is an update over the previous reports and presents a broad perspective on the Telecom Services to serve as a reference document for various stakeholders, research agencies and analysts. Under the Unified Access Service Regime, the details under wireless services combine both GSM & CDMA. The wireless subscriber base includes GSM, CDMA, WLL(F) and WLL(M). QOS performances of various service providers have been included in Chapter Five. This report includes the performance of Cable TV, DTH & Radio Broadcast services in Chapter Six. The Executive Summary of various Telecom Services has been given in the beginning followed by 'Quarterly results at a Glance' showing the growth pattern of Wireline, Wireless, Internet and Broadband services.
- 1.2 The report has been compiled based on the information from various telecom service providers. TRAI collects performance-oriented data from various service providers on a quarterly basis to monitor the growth trend in the sector.
- 1.3 This quarterly report is also available on the TRAI website (www.trai.gov.in). Any suggestions pertaining to this may please be addressed to S. K. Gupta, Advisor (CN), TRAI; Tel. 23217914, Fax. 23211998 and e-mail: skgupta@trai.gov.in or guptask61@gmail.com

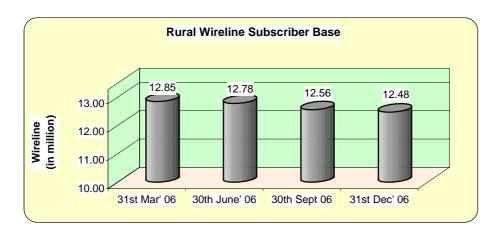
Executive Summary

A. Wireline Services

At the end of quarter ending December' 06 Wireline subscribers base is **40.3 Million.**



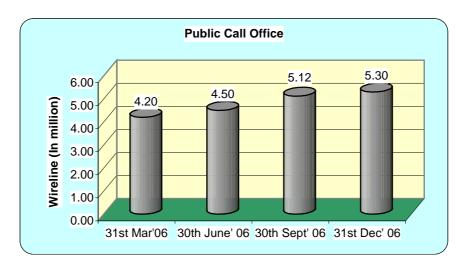
Rural Wireline Subscriber base also reduced from 12.56 million in quarter ending September 2006 to 12.48 in December 2006.



Number of VPTs has increased from 5.52 lakhs to 5.59 lakhs in quarter ending December 2006.



Number of Public Call Offices (PCOs) have increased from 5.12 million to 5.30 million in quarter ending December 2006.

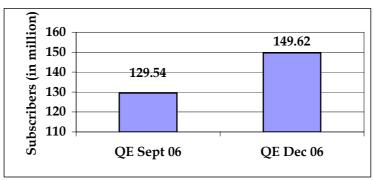


B. Wireless Services

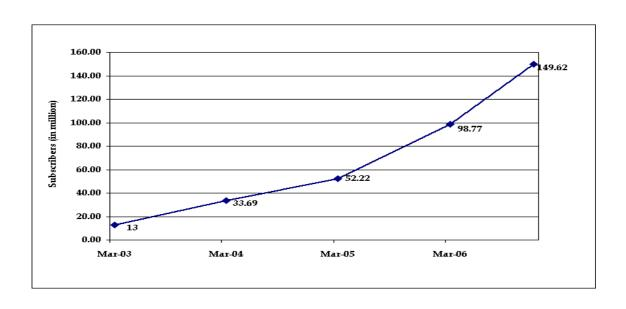
As on 31.12.2006, the Wireless (Mobile and WLL (F)) Market has reached 149.62 million subscribers as against 129.54 million subscribers in the previous quarter. During this quarter 20.08 million subscribers were added, thus recording a growth of 15.50%. The total wireless subscriber base has grown from 75.94 million in December 2005 to 149.62 million in December 2006.

(i) Subscriber Growth/Market Share

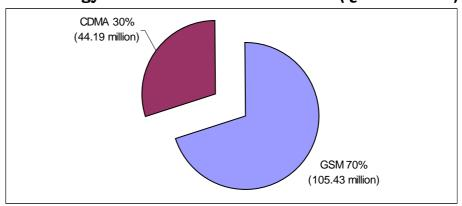




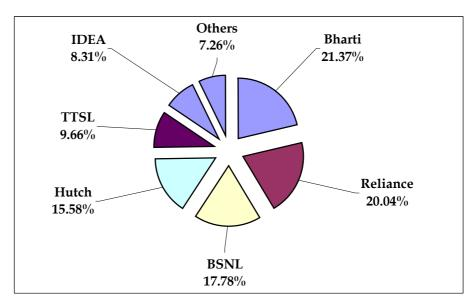
Total Subscriber Base (Wireless)



Technology-wise Wireless Market Share (QE Dec 2006)

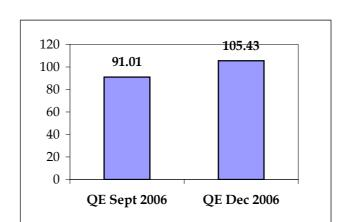


Wireless Operator Market Share (QE Dec 2006)



(ii) GSM

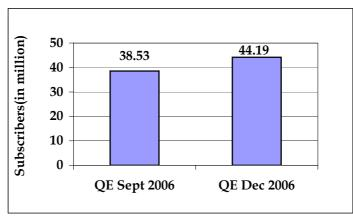
GSM industry recorded 15.84% growth during the quarter and reached subscriber base of 105.43 million at the end of December 2006.



GSM Subscribers Growth (in million)

(iii) CDMA

CDMA subscriber base recorded a growth of 14.69% during the quarter and reached subscriber base of 44.19 million at the end of December 2006.



CDMA Subscriber Growth

(v) Average Revenue Per User (ARPU), Minutes of Usage (MoU), etc.

(a) GSM

All India blended ARPU (per month) for the quarter ending December 2006 is Rs. 316/- as against Rs. 337/- for the quarter ending September-2006.

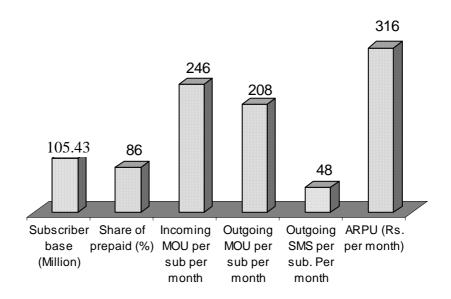
The lowest blended ARPU per month is in Circle B (Rs. 280/-) while the highest blended ARPU is in Metro (Rs. 393/-).

Monthly ARPU in postpaid segment is Rs. 632/- and for prepaid segment it is Rs. 262/-. The huge difference between postpaid and prepaid ARPU noted last

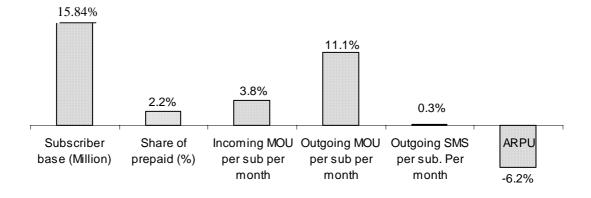
quarter continued to remain valid for this quarter as well. Postpaid ARPU has been 2.41 times that of prepaid ARPU. The gap is lowest in Circle B (1.93 times) and highest in Metro (2.70 times).

Average MOU per subscriber per month for the quarter is 454. On an average a GSM subscriber makes 208 minutes of outgoing calls, sends 48 SMS and receives incoming calls for 246 minutes in a month. The highest outgoing MOU is recorded for Circle B at 210 per subscriber per month and the lowest outgoing MOU is seen in Metro at 203 per subscriber per month. The ratio of incoming – outgoing traffic is 54:46 in the quarter ending December 2006.

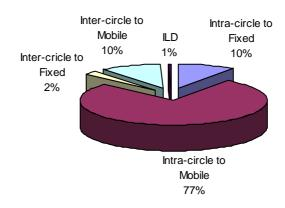
Key Indicators for GSM (QE Dec 2006)



Variation in Key Indicators over last quarter (in %)



GSM Mobile Originated Traffic - distribution by terminating network



(b) CDMA

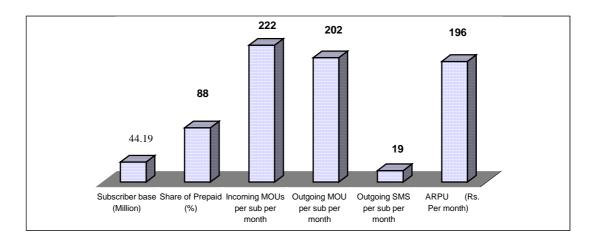
All India blended ARPU (per month) for the quarter ending December 2006 is Rs. 196/- as against Rs. 215/- for the quarter ending September-2006.

The lowest blended ARPU per month is in Circle B (Rs. 175/-) while the highest blended ARPU is in Metro (Rs. 241/-).

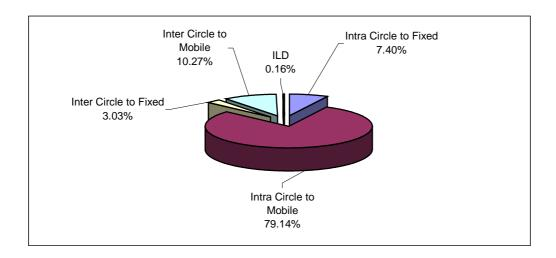
Monthly ARPU in postpaid segment is Rs. 456/- and for prepaid segment it is Rs. 159/-. The huge difference between postpaid and prepaid ARPU noted last quarter continued to remain valid for this quarter as well. Postpaid ARPU has been 2.87 times that of prepaid ARPU, which perhaps, could be attributed to declining importance of processing fee on recharge coupon/ voucher purchased by prepaid subscribers. The gap is lowest in Circle C (2.31) times and highest in Metro (3.03) times.

Average MOU per subscriber per month for the quarter is 424. On an average a CDMA subscriber makes 202 minutes of outgoing calls, sends 19 SMS and receives incoming calls for 222 minutes in a month. The highest outgoing MOU is recorded for Circle C at 240 per subscriber per month and the lowest outgoing MOU is seen in Circle A at 184 per subscriber per month. The ratio of incoming – outgoing traffic is 52:48 in the quarter ending December 2006.

Key Indicators for CDMA



CDMA Mobile originated Traffic - distribution by terminating network.

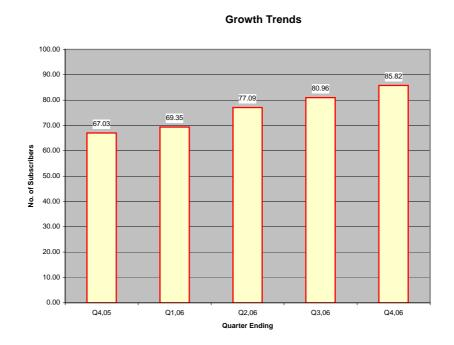


C. Internet Services

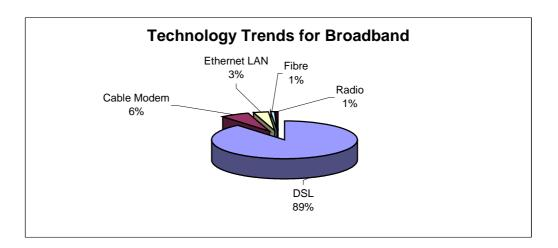
Internet subscribers stood at 85.82 lakhs for the quarter ending 31st Dec 2006 as compared to 80.96 lakhs during the preceding quarter registering an increase of 6.00%. The growth trend during the quarter is positive as compared with last quarter where it was 5.02%. The total Internet subscribers increased from 67.03 lakhs at the end of Dec 2005 to 85.82 lakhs at the end of Dec 2006 registering a growth of 28.03%.

The key indicators for Internet Services are presented below through bar charts.

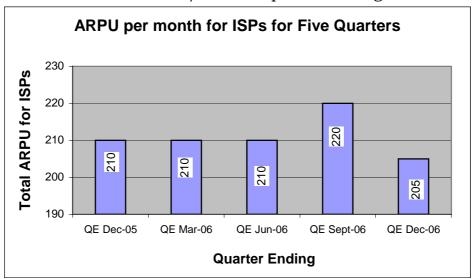
i) Internet Subscribers Growth - There are 85.82 lakhs Internet Subscribers during quarter ending Dec 06.



- **ii) Broadband Subscriber Growth** The number of Broadband subscribers as reported by ISPs was 20.54 Lakhs at the end of Dec 2006 as compared to 18.17 Lakhs at the end of Sept 2006, thus registering a growth of 13.04% over the previous quarter.
- **Broadband Subscribers Share (Technology wise)** The number of Broadband subscribers (with a download speed of 256 Kbps or more) was 20.54 Lakhs on 31st Dec'06. Out of these 1700053 are DSL based; 117846 Cable Modem; 63654 Ethernet LAN; 16833 Fibre and 10513 Radio customers.



iv) ARPU – Average Revenue Per User per month for dialup Internet Subscribers is Rs. 205/- for the quarter ending Dec 06.



D. Quality of Service

QOS Performance during the year

(a) Basic Services

The performance of the Basic Service Providers has improved as compared to the previous quarter, in respect of parameters "Provision of Telephones (New connection after registration of demand), Faults incidences, Faults repaired by next working day, Mean time to repair, Metering & Billing credibility and Customer Care Services related to Shifts, Closures & Additional Facilities". However, the performance has deteriorated in this quarter, as compared to the previous quarter, in respect of "Call Completion Rate, Response time to the customer for assistance and Time taken for refunds of deposits".

A comparison of performance of basic service providers in meeting the key benchmarks is given below:

S1. No.	Parameter	Bench Marks	No. of operators not meeting the benchmarks		
			Sept, 2006	Dec, 2006	
			Out of 73	Out of 79	
1	Provision of Telephones after registration of demand	100% within 7 Days	93.15%	86.08%	
2	Fault incidences per 100 subs/month	<5	43.84%	37.97%	
3	Fault repaired by next working day	>90%	26.03%	22.78%	
4	MTTR	<8Hrs	41.10%	34.18%	
5	Metering & billing credibility - % of bills	<0.1%	21.92%	17.72%	

(b) Cellular Mobile Service

133 licensees have reported their performance in QOS parameters in 23 circles during the quarter ended on 31st December 2006. 100% Cellular Mobile Service Providers have achieved the benchmark in respect of parameters Accumulated down time of community isolation, Call Set-up Success Rate, Call Drop Rate and %age of calls answered (electronically) within 20 sec. The performance relating to the parameters Service access delay, Blocked Call Rate, %age of connections with good voice quality, %age of call answered by operator (voice to voice) within 60 sec & within 90 sec and %age of complaints resolved within 4 weeks has improved in this quarter as compared to the previous quarter. However, the performance of the Service Providers has deteriorated in respect of performance relating to %age of calls answered (electronically) within 40 sec and Complaints per 100 bills issued.

The comparative statement of the key parameters is given in the following table:-

O.,		Bench-	No. Of Operators Meeting The Benchmarks			
Sr. No.	Parameters	Marks	QE Sept, 2006	QE Dec, 2006		
			Out Of 129	Out Of 133		
1	Accumulated down time of Community isolation	<24 hrs	97.67%	100.00%		
2	Call Set-Up Success Rate (Within Licensee's Own network)	>95%	100.00%	100.00%		
3	Service access delay	<15 Sec	96.12%	98.50%		
4	Call drop rate	<3.0%	100.00%	100.00%		
5	Complaints per 100 bills issued	<0.1%	93.02%	89.47%		

Quarterly Results at a Glance Performance Indicators of Telecom Services for QE December 2006

A. Growth of Wireline & Wireless Services:-

	QE Dec 2005	QE Mar 2006	QE Jun 2006	QE Sept	QE Dec 2006	%age growth over Dec 2005 (12 months)	%age growth over Mar2006 (9 months)	%age growth over Jun 2006 (6 months)	%age growth over Sept 2006 (3 months)
1) Subscriber's									
i) Wireline	48.84#	50.18#	41.27*	40.48*	40.30*	-17.49	-19.69	-2.35	-0.44
ii) Wireless	75.94*	90.14*	112.15#	129.54#	149.62#	97.02			15.50
Gross Total	124.78	140.32	153.42	170.02	189.92	52.20	35.35	23.79	11.70
2) Traffic (MOU) (minute	s of use	/ sub/mo	nth) (com	bined for	GSM & CDMA)		
i) Mobile									
I. GSM	393	395	414	425	454	15.52	14.94	9.66	6.82
II. CDMA	462	550	443	413	424	-8.23	-22.91	-4.29	2.66
3) ARPU (Rs./st	ıb/ montl	ı) (comb	ined for C	SM & CD	MA)				
i) Mobile									
I. GSM	362	366	352	337	316	-12.71	-13.66	-10.23	-6.23
II. CDMA	256	256	228	215	196	-23.44	-23.44	-14.04	-8.84
4) Teledensity									
Population in million									
(Estimated)	1092	1096	1099	1103	1107				
i) Wireline	4.47	4.58	3.76	3.67	3.64	-18.60	-20.49	-3.06	-0.80
ii) Wireless	6.95	8.22	10.20	11.74	13.52			32.45	
Gross Total	11.43	12.80	13.96	15.41	17.16	50.14	34.00	22.90	11.30

[#] including WLL (F) and * excluding WLL (F)

B. Growth of Internet & Broadband Services:-

	QE Dec 2005	QE Mar 2006	QE Jun 2006	QE Sept 2006	QE Dec 2006	%age growth over Dec 2005 (12 months)	%age growth over Mar2006 (9 months)	%age growth over Jun 2006 (6 months)	%age growth over Sept 2006 (3 months)
1) Subscriber's l	Base (in n	nillion)							
i) Internet	6.70	6.94	7.71	8.10	8.58	28.06	23.63	11.30	5.98
ii) Broadband									
Connections									
(>=256 Kbps									
download									
speed)	0.903	1.348	1.567	1.817	2.054	127.46	52.37	31.08	13.04
2) Minutes of									
Use (Dialup									
Internet)									
(MOU/									
subs/month)	189	175	190	185	190	0.53	8.57	0.00	2.70
3) ARPU									
(Dialup									
Internet)									
(Rs/subs/mont									
h)	210	210	210	220	205	-2.38	-2.38	-2.38	-6.82

C. Performance of service providers during the quarter: -

(I) Wireline Subscribers Base(in Million)

1) Basic Service	OF Dec	OF Mar	OF Jun	OF Sent	OF Dec	%age growth over Dec 2005	%age growth	%age growth	%age growth over Sept 2006
Providers	_	2006 #	2006*	2006*	2006*	(12 months)	(9 months)	(6 months)	(3 months)
BSNL	36.76	37.51	34.94	33.97	33.58	-8.65	-10.48	-3.89	-1.15
MTNL	3.86	3.87	3.80	3.71	3.69	-4.40	-4.65	-2.89	-0.54
Tata/									
Hughes	4.04	4.02	0.42	0.46	0.48	-88.12	-88.06	14.29	4.35
Bharti	1.20	1.35	1.48	1.63	1.74	45.00	28.89	17.57	6.75
Reliance	2.57	2.99	0.30	0.39	0.49	-80.93	-83.63	63.33	25.64
HFCL	0.24	0.26	0.18	0.17	0.17	-29.17	-34.62	-5.56	0.00
Shyam	0.17	0.17	0.15	0.15	0.15	-11.76	-13.79	0.00	0.00
Total	48.84	50.18	41.27	40.48	40.30	-17.49	-19.69	-2.35	-0.44

[#] including WLL (F) and * excluding WLL (F)

(II) Wireless Subscriber Base (in Million)

Service	QE Dec 2005#	QE Mar 2006 #	QE Jun 2006*	QE Sept	QE Dec 2006*	%age growth over Dec 2005	%age growth over Mar2006	%age growth over Jun 2006	%age growth over Sept 2006
Providers	2005π	2000 π	2000	2000	2000	(12 months)	(9 months)	(6 months)	(3 months)
Reliance	14.68	17.31	22.52	25.98	29.98	104.25	73.22	33.14	15.41
Bharti	16.33	19.58	23.09	27.06	31.97	95.80	63.30	38.48	18.16
BSNL	14.83	17.65	21.02	23.70	26.60	79.37	50.71	26.55	12.24
Hutch	11.41	15.36	17.54	20.36	23.31	104.29	51.76	32.90	14.49
Idea	6.47	7.37	8.54	10.36	12.44	92.27	68.79	45.67	20.08
BPL									
Group	2.89	1.34	1.30	1.05	1.06	-63.32	-20.90	-18.46	0.95
Aircel	2.28	2.61	3.20	3.80	4.51	97.81	72.80	40.94	18.68
Spice	1.63	1.93	2.05	2.20	2.45	50.31	26.94	19.51	11.36
Tata/									
Hughes	3.68	4.85	10.36	12.38	14.45	292.66	197.94	39.48	16.72
MTNL	1.65	2.05	2.31	2.43	2.60	57.58	26.83	12.55	7.00
HFCL	0.06	0.06	0.15	0.15	0.15	150.00	150.00	0.00	0.00
Shyam	0.03	0.03	0.06	0.08	0.09	200.00	200.00	50.00	12.50
Total	75.94	90.14	112.15	129.54	149.62	97.02	65.98	33.41	15.50

[#] including WLL (F) and * excluding WLL (F)

Chapter One

PERFORMANCE OF WIRELINE SERVICES

1.1 Subscribers Base: -

1.1.1 The Wireline services were provided by 5 licensed private operators in addition to incumbents BSNL and MTNL as on 31st December 2006. List of Wireline Service providers along with their areas of operation is given in Table 1 below:

Table 1

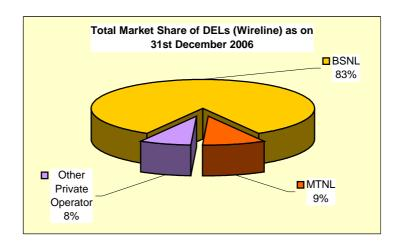
S1. No.	Name of the Service Provider	Area of Operation
1	BSNL	All India except Delhi & Mumbai
2	MTNL	Delhi & Mumbai
3	Bharti Airtel Ltd	AP, MP, Delhi, Haryana, TN, Chennai, Karnataka, Kerala, Gujarat, Punjab, Maharashtra, Mumbai, UP(E),UP(W) including Uttaranchal, West Bengal and Kolkata
4	Tata Teleservices (Maharashtra) Ltd.	Maharashtra, Mumbai
5	Tata Teleservices Ltd.	AP, TN, Chennai, Karnataka, Gujarat, Delhi, Bihar, Orissa, Rajasthan, Punjab, Haryana, Himachal Pradesh, Kerala, Madhya Pradesh, U.P. (E), U.P (W) including Uttaranchal, West Bengal and Kolkata
6	HFCL Infotel Ltd	Punjab
7	Shyam Telelink Ltd	Rajasthan
8	Reliance Communications Ltd.	AP, Bihar, Delhi, Gujarat, Haryana, HP, Karnataka, Kerala, MP, Maharashtra, Mumbai Orissa, Punjab, Rajasthan, TN, Chennai, UP (E), UP (W), West Bengal, Kolkata

1.1.2 Market Share of DELs.

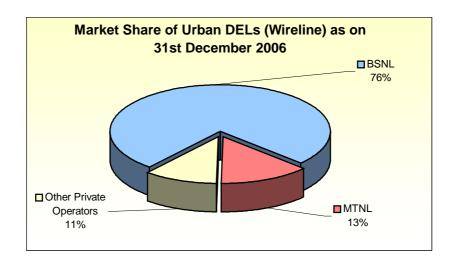
The total subscriber base of Wireline stood at 40.3 million as on 31st December 2006. The incumbents BSNL and MTNL have 83% and 9% market share respectively in the subscriber base, while all the five private operators together have 8% share. In the current quarter the wireline market share of private operators increased by 1% and that of BSNL decreased by 1%, as compare to

previous quarter wireline market share. As on 31st December 2006 the total Urban DELs are 27.84 million and Rural DELs are 12.46 million. The market share of Wireline Service Providers in Urban DELs and Rural DELs is depicted in the charts below:

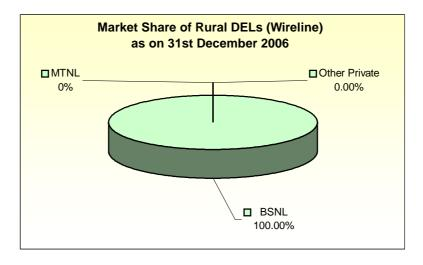
A. Distribution of Market share of Urban + Rural Wireline subscriber



B. Distribution of Market share of Urban Wireline subscriber

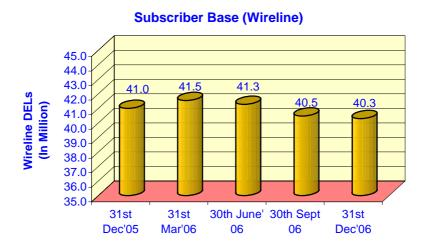


C. Distribution of Market share of Rural Wireline subscriber



1.1.3 Subscriber Base of Wireline for last five quarters

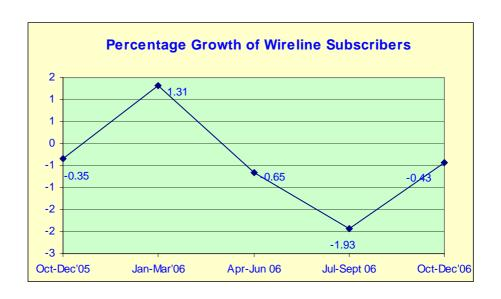
The subscriber base of the Wireline service sector for last five quarters is depicted below:



1.1.4 Growth of DELs

The Wireline Service sector has registered a decrease of 1,75,450 lines during the quarter from September'2006 to December'2006. The net number of DELs has decreased to 40.301 million from 40.477 million as on 31st December 2006. The overall percentage of decrease in subscriber base during the Quarter is 0.43%.

The reduction in the subscriber base of Wireline is mainly by the following operators. BSNL from 33.965 million to 33.577 million (3,88,825), MTNL from 3.716 million to 3.696 million, a decrease of 0.0199, HFCL Infotel Ltd. from 0.174 million to 0.173 million & Shyam Telelink Ltd from 0.1518 million to 0.1512 million. On the other hand some of the Service Providers such as M/s Bharti Airtel Ltd., Tata Teleservices Ltd. (TTL) and Reliance Communications Ltd. (RCL) have increased its Wireline subscriber base.

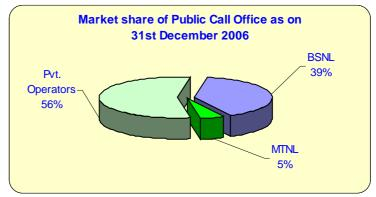


1.2 Other Performance Indicators: -

1.2.1 Public Call Offices:

During the current quarter 0.183 million new PCOs have been added. Total number of PCOs in the country as on 31st December 2006 is 5.302 million. The share of BSNL in this is 2.092 million i.e. 39% of the total PCOs. The share of MTNL and other private operators combined is 0.261 million (5%) and 2.948 million (56%) respectively.


Operator-wise (BSNL/MTNL/Other Private Operators) market share of PCO is depicted in the chart below. Operator-wise details of PCOs is available at Table 1.2



1.2.2 Village Public Telephones (VPT):

There are 6,07,491 villages in India. During the previous quarter ending 30th September 2006 there were 5,52,309 VPTs in the country whereas by the end of this quarter i.e. 31st December 2006, the total number of VPTs has increased to 5,59,355. Thus 7046 VPTs have been added during the current quarter. BSNL has added 7091 VPTs during the quarter. Among the five private operators there was a decrease of 45 VPTs during this quarter. The total number of villages left uncovered, as on 31st December 2006 are 48,136. The status of VPT's is depicted in the chart below:-

Circle-wise and Operator-wise details of village public telephones as on 31st December 2006 and achievement during the quarter are available at Table 1.3.



Chapter Two

PERFORMANCE OF WIRELESS SERVICES

Subscriber Base Growth touches 149.62 million

PART A:

2.1 Details of service providers: - The list of all the Wireless service providers along with their licensed service area is as under: -

2.2

SLNO	Service Provider	Area for which licensed with No.	Area for which not licensed	UASL Service Licensed
1	BSNL/MTNL	All India (23)		
2	Bharti	All India (23)		All India except NE
3	Aircel Group	All India (23)		All India except Chennai & TN
4	Reliance Group	All India (23)		All India except NE & AS
	Reliance Infocomm	All India (except Assam & NE) (21)	Assam & NE	All India except NE & AS
	Reliance Telecom	MP, WB, HP, Bihar, Orissa, Assam & NE (7)	Delhi, Mumbai, Chennai, Kolkata, MH, Gujarat, AP, KTK, TN, Kerala, PB, Haryana, UP (W), UP (E), Rajasthan & J&K	
	Reliable Internet Services Ltd	Kolkata (1)	All India except Kolkata	
5	Hutch	All India (except MP) (22)	MP	UP-W, WB, HP, Bihar, Orissa, Assam, NE, J&K
6	Tata Teleservices	All India (except AS, NE & J&K) (20)	AS, NE & J&K	All India except (AS, NE & J&K)
7	IDEA	Delhi, Mumbai, MH, Guj, AP, KR, HR, UP-W, UP-E, Raj, MP, HP & Bihar (13)	Chennai, Kolkata, KTK, TN, Punjab, WB, Orissa, Assam, NE & J&K	Mumbai, Bihar
8	Spice Communications	KTK, Punjab (2)	All India except (KTK, Punjab)	KTK, Punjab
9	BPL	Mumbai (1)	All India except (Mumbai)	
10	HFCL	Punjab (1)	All India except Punjab	Punjab
11	Shyam Telelink	Rajasthan (1)	All India except Rajasthan	Rajasthan
Note: 1. Rel	iance Telecom for all his circles has	applied for Unified Licence	<u>, </u>	

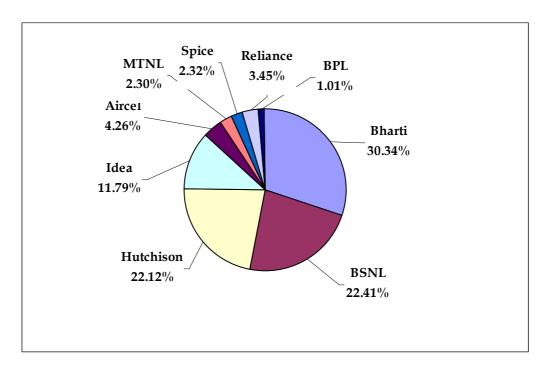
Circle-wise details of Cellular, Wireline & Unified Access Service providers at the end of the quarter are given at Annex 2.1. All the service areas of the country have Wireless operators ranging from 4 to 7.

2.2 Growth of Subscribers Base: -

2.2.1 GSM sector

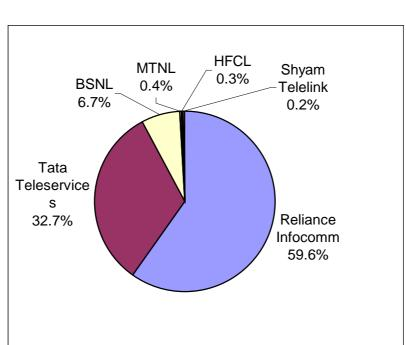
- The GSM subscribers' base has reached 105.43 million in the quarter ending December 2006 as against 91.01 million at the end of the previous quarter registering a growth rate of 15.84%.
- The subscriber base of Bharti, BSNL, Hutch & Idea is more than 86% of the total GSM subscribers base.
- Private operators have 75% subscribers whereas Public sector Operators (BSNL & MTNL) have 25% subscribers in the GSM segment. It is mentioned that number of PSU licensee are 23 where are number of operational private operator licensee are 70. Department of Telecommunications has issued 22 new licensee to private operators in Dec, 06 and these new licenses have not commenced their services till now.

Operator-wise Market Share of GSM service providers as on 31.12.06



2.2.2 CDMA sector

- CDMA subscriber base recorded a growth of 14.69% during the quarter and reached subscriber base of 44.19 million.
- M/s Reliance Infocomm continued to have the highest subscriber base with 60% market share followed by M/s TTSL with 33% market share, while other players in CDMA Technology have the remaining 7%.
- Maharashtra circle has registered the highest number of additional subscribers (5.70 lakhs) during the quarter end December 2006
- Only BSNL in Kolkata has registered a negative subscriber growth.



Operator-wise Market Share of CDMA Wireless as on 31.12.06

2.2.3 Subscribers Base

As on 31.12.2006, total Wireless (Mobile and WLL (F)) Market has reached the 149.62 million subscribers mark as against 129.54 million subscribers in the previous quarter.

2.2.4 Addition in Subscribers Base

During this quarter 20.08 million subscribers were added. Thus recording a growth of 15.50%. The total wireless subscriber base has grown from 75.94 million in December 2005 to 149.62 million in December 2006.

2.2.5 Company wise Market Share

a) The Subscriber Base of different wireless operators is given in Table 2.1

The top six Wireless operators on the basis of market share are: -

SLNO	Operator (With number of Circle)	Subscribers Base as on Qtr Ending Dec 06	Market Share as on Quarter Ending Dec 06	Subscribers Base as on Quarter Ending Sept 06	Market Share as on Qtr Ending Sept 06
1	Bharti (23)	31.97 million	21.37%	27.06	20.89%
2	Reliance (23)	29.98 million	20.04%	25.98	20.06%
3	BSNL (21)	26.6 million	17.78%	23.7	18.30%
4	Hutch (16)	23.31 million	15.58%	20.36	15.72%
5	TTSL	14.45 million	9.66%	12.38	9.56%
6	Idea	12.44 million	8.31%	10.36	8.00%
7	Others	10.87 million	7.27%	9.71	7.47%

The details of operator-wise subscribers of GSM and CDMA are given in Table 2.2.

b) Distribution of Subscriber base and market share of Wireless services as on December 2006 among Metros, Circles A to C is given in Table 2.3.

PART B: ARPU and MoU

2.3 **GSM**

2.3.1 Average Revenue Per User (ARPU)

- The all India blended ARPU per month has declined by 6.2% from Rs. 337/- in the quarter ending Sept-06 to Rs. 316/- in the quarter ending Dec-06.
- ARPU for postpaid service has declined by 1.7% from Rs. 643/- in Sep-06 to Rs. 632/- in Dec-06. Prepaid ARPU declined by 5.3% from Rs.277/- in Sept-06 to Rs.262/- in Dec-06.
- According to the revenue reports by the service providers, revenue, net of "pass through", is about Rs. 9260 Crores in the quarter ending Dec-06 as against Rs. 8491 Crores in the Sept-06 quarter. Growth in revenue has been 9% as against 10% in the previous quarter.

Circle	Postpaid	Prepaid	Blended ARPU
Circle A	638	251	306
Circle B	495	256	280
Circle C	550	289	326
Metro	755	280	393
All India	632	262	316
All private SPs	671	254	314
BSNL/MTNL	528	286	324

ARPU (Rs. per month during the quarter)

2.3.2 Usage Pattern

- MOU per subscriber increased by 7% from 425 in quarter ending Sept-06 to 454 in quarter ending Dec-06. Outgoing MOUs continued to grow at 11.06% higher rate than incoming MOUs (3.82%).
- In Postpaid, total MOUs increased by 12.02% from 868 in Sept-06 to 972 in Dec-06. Corresponding increase in prepaid has been 8.5%, from 337 to 365.
- The continuing growth of outgoing MOUs has resulted in the proportion of outgoing minutes in total usage strengthening from 44% in Sept-06 to 46% in Dec-06. For postpaid, ratio of incoming-outgoing minutes is 52:48 and for prepaid segment, it is 55:45.

The related data may be referred in Annex. 2.2.

2.3.3 Average Subscriber outgo (rental + call charges) per minute

The tariff plans are of bundled nature and the trade-off is generally between monthly Fixed charges and Variable (call) charges. Annex 2.4 indicates the average outgo per outgoing minute i.e. Rental revenue + Airtime revenue per outgoing minute. This parameter can also be viewed as an indicator of average tariff per minute prevailing in the market from the subscribers' perspective.

The All India Average Subscriber Outgo per month reclined from Rs. 1.45/- in September 2006 to Rs. 1.26/- in December 2006

2.4 CDMA

2.4.1 ARPU

- All India blended ARPU (per month) for the quarter ending December 2006 is Rs. 196/- as against Rs. 215/- for the quarter ending September-2006.
- The lowest blended ARPU per month is in Circle B (Rs. 175/-) while the highest blended ARPU is in Metro (Rs. 241/-).
- Monthly ARPU in postpaid segment is Rs.456/- and for prepaid segment it is Rs.159/-.
- The huge difference between postpaid and prepaid ARPU noted in last quarter continued to remain valid for this quarter as well. Postpaid ARPU has been 2.87 times that of prepaid ARPU, which perhaps, could be attributed to declining importance of processing fee on recharge coupon/voucher purchased by prepaid subscribers. The gap is lowest in Circle C (2.31) times and highest in Metro (3.03) times.

Circle	Postpaid	Prepaid	Blended ARPU
Circle A	426	148	183
Circle B	387	153	175
Circle C	427	185	196
Metro	539	178	241
All India	456	150	106

ARPU (Rs. per month during the quarter) - CDMA

2.4.2 Usage Pattern

- Average MOU per subscriber per month for the quarter is 424.
- On an average a CDMA subscriber makes 202 minutes of outgoing calls, sends 19 SMS and receives incoming calls for 222 minutes in a month. The highest outgoing MOU is recorded for Circle C at 240 per subscriber per month and the lowest outgoing MOU is seen in Circle A at 184 per subscriber per month.
- The ratio of incoming outgoing traffic is 52:48 in the quarter ending December 2006.
- Metro has recorded lowest per subscriber usage for both outgoing and incoming calls at 411 minutes per month.
- For Outgoing calls, circle A at 184 minutes per month has recorded the lowest per subscriber usage.
- For Incoming calls, circle B at 209 minutes per month has recorded the Lowest per subscriber usage.
- The highest number of SMS per subscriber is recorded in Circle A (23 per subscriber per month), and lowest in Circle C (9).

The related data may be referred in Annex. 2.3.

2.4.3 Average Subscriber Outgo (rental + call charges) Per Minute

Average Subscriber Outgo per minute (Rental Revenue + Airtime Revenue per outgoing minute) is given in Annex. 2.4.

The All India Average Subscriber Outgo per minute has declined from Rs. 1.05/- in September 06 to Rs. 0.86/- in December 06.

Chapter Three

PERFORMANCE OF INTERNET SERVICES

3.1 Service Providers & Subscribers Base: -

Total 85.82 lakhs Internet subscribers were reported in quarter ending December 2006, indicating a growth rate of 6.00% over last quarter.

Bharat Sanchar Nigam Ltd (BSNL) has retained its top position and reported a subscriber base of 38.12 Lakhs Internet subscribers against 35.49 Lakhs during the last quarter. Mahanagar Telephone Nigam Limited (MTNL) has retained second position with a subscriber's base of 16.58 Lakhs. M/s Sify Limited is third with subscriber base of 8.06 lakhs. (Ref. Table 3.1).

3.2 Internet Telephony: -

Department of Telecom (DOT) has granted permission to 128 ISPs to offer Internet Telephony services. As per the reports submitted to TRAI, 27 ISPs are offering Internet Telephony services, the list of which is enclosed at Annex 3.2. Total minutes of the use (MoU) for Internet Telephony during the quarter were 88.80 million.

3.3 Market Share: -

The growth trend indicates good market share of PSU owned ISPs. During the quarter PSU owned ISPs have captured 63.74% market share.

The market share of top 5 ISPs is as under:

ISP	Share in %
Bharat Sanchar Nigam Ltd.	44.42
Mahanagar Telephone Nigam Ltd.	19.32
Sify Ltd.	9.39
Bharti Airtel Ltd. (Bharti Televentures Ltd.)	6.96
Reliance Communications Infrastructure Limited	6.29

Among PSU owned ISPs; M/s BSNL has shown steady increase in the subscriber base and holding 44.42% of total subscriber base. MTNL is at second position and having a market share of 19.32%.

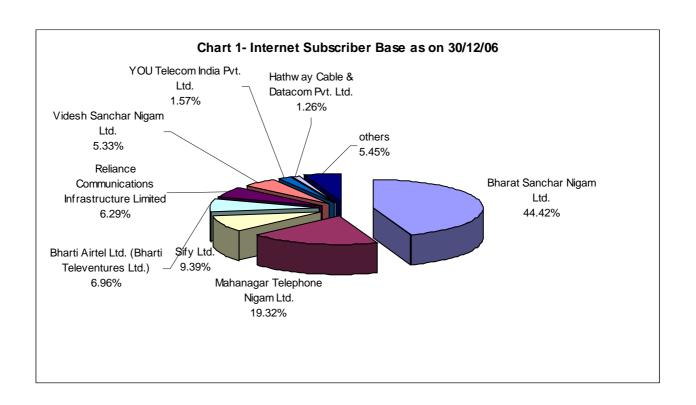
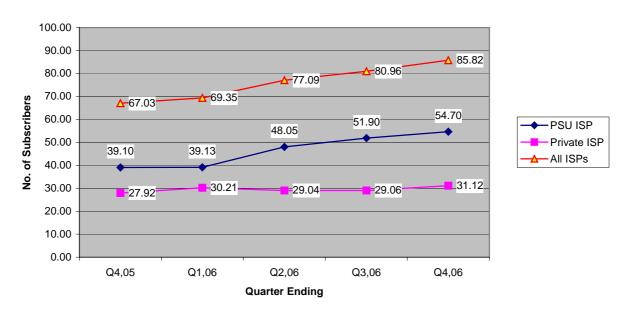


Chart 2 - Growth Trends



3.4 Leased Lines Connectivity:

The Internet leased line customer base as reported by ISPs stood at 18058 for the quarter ending December 2006 compared to 18876 of September'06 registering a decrease of 4.33%.

3.5 Broadband Connectivity (>=256 Kbps):

The number of Broadband subscribers (with a download speed of 256 Kbps or more) was 20.54 Lakhs on 31st Dec'06. Out of these 1700053 are DSL based; 117846

Cable Modem; 63654 Ethernet LAN; 16833 Fibre and 10513 Radio customers. The growth rate of broadband subscribers in this quarter is 13.04% while in the previous quarter it was of the order of 15.95%.

3.6 Minutes Of Use (MOU) per subscriber for Dialup Internet access:

For dialup access minutes of usage (MoU) per subscriber/month were approximately 190 minutes as against 185 minutes at the end of previous quarter registering an increase of $2.7\,\%$.

3.7 Average Revenue Per User (ARPU) for ISPs:

The average revenue per user (ARPU) per month for dialup Internet subscribers was Rs. 205/- for the quarter ending Dec '06.

3.8 International connectivity:

The bandwidth owned by various IGSP for their ISP operations and Internet Leased lines is reported to be 14 GB for down-linking and 13 GB for up-linking.

Chapter Four

PERFORMANCE OF VALUE ADDED SERVICES

4.1 Public Mobile Radio Trunk Service (PMRTS): -

- The subscriber base of PMRTS increased from 30189 in Sept. 2006 to 30670 in December 2006 registering a growth rate of 1.59%.
- Delhi, Bangalore, Mumbai and Chennai together account for **72.05**% of market share of the total subscribers. Delhi leads the tally with the market share of 9114 subscribers followed by Bangalore, Mumbai and Chennai with the market share of 6075, 4121 and 2789 subscribers respectively.
- Arvind Mills Limited leads the tally of subscribers with a subscriber base of 9234 followed by Procall and Quick Calls India Pvt. Ltd. with a subscriber base of 8273 and 4224 respectively. Out of the 12 PMRTS operators only 5 have registered a positive growth rate namely M/s Aryadoot Transport Pvt. Ltd., Jet Aiu Skyline Transport, United Liner, Arvind Mills Ltd. and India Satcom. M/s India Satcom Ltd. has registered the highest growth rate of 15.13% in this quarter whereas M/s Arya Offshore Services, German Express Shipping Agency, Procall Ltd., Smartalk, Quick Call and Bhilwara Telenet Services have registered a negative growth rate in this quarter.

The subscriber base of service providers of PMRTS is given in Table 4.1.

4.2 VSAT services: -

- ➤ VSAT services are being provided by 8 VSAT Service Providers. Out of 8 only one namely, M/s Essel Shyam have not submitted their performance report in this quarter.
- In the present quarter, there was an addition of 3156 new subscribers. The total number of subscribers increased from 55070 in Sept 2006 to 58226 in December, 2006, registering a growth of 5.73% as against the growth rate of 4.42% in quarter ended September, 2006.
- M/s HCL Comnet remained the market leader with 19376 VSAT subscribers followed by Hughes Escorts Communications Ltd. (HECL) with 19077, Bharti Tele-ventures with 8518 and M/s Bharti Broadband Limited with 4803 VSAT subscribers respectively.
- ➤ DoT vide Letter no. 815-80-2007-DS dated 1.3.2007 have informed that the commercial CUG/VSAT license no.815-80/2001-LR dated 27.02.2003 has been transferred from M/s Tata Services Limited to Tatanet Services Limited.
- M/s Tatanet Services Limted added the maximum number of new connections, i.e. 801 with a percentage growth rate of 26.11%.
- ➤ M/s GNFC is having a negative growth rate of 9.09% in this quarter.

The number of subscribers of each service providers along with the Market Share in terms of Percentage of Subscribers as on 31st December 2006 is given in Table 4.2.

Chapter Five

QUALITY OF SERVICE (QOS) PERFORMANCE

5.1 Quality of Service performance of Basic Service Operators : -

Based on Quality of Service Parameters reported by all the Basic Service Operators for the quarter ending December 2006, the information on QoS performance is attached to this report as Annex 5.1.

The analysis of data indicates following trends: -

	Parameters	Benchmark	No. of operators not meeting the benchmarks					
Sr.			Sept, 2006		Dec, 2006			
No.	rarameters	Benemmark	Out of 73 In Nos.	Out of 73 In %	Out of 79 In Nos.	Out of 79 In %		
1	Provision of Telephones	100% within	III NOS.		III NOS.	111 /0		
-	after registration of	7 Days						
	demand	1 Days	68	93.15%	68	86.08%		
	Key Findings - Only Ten Licensees namely BSNL-(Chhattisgarh, TN, A& N, UP – W), Tata – (Bihar, TN, Punjab, Kerala, Kolkatta) and Bharti – (Gujarat) have met the benchmark, however M/s BSNL (Bihar) have not reported their performance for this parameter. The achievement level for the Licensees who have not met the benchmark for this parameter ranges from 0.00% to 99.73%. The performance of the licensees namely BSNL – (Assam, West Bengal), Reliance (Bihar, Delhi, MP, Raj, HR, MH, KTK, Chennai, HP, Mumbai, Orissa, WB) and Tata (HR,) is poor and below 50.00% against the benchmark of 100%. The performance of Reliance (Bihar, HP) and TATA (HR) is extremely poor with							
2	achievement level 0.0%. Fault incidences per	,	<u> </u>		<u> </u>	- 		
4	100 subs/month	<5	32	43.84%	30	37.97%		
	(Bihar), Reliance (HR, HP, C quarter. The achievement is this parameter ranges from MTNL (Delhi) is poor and a per 100 subs/month.	level for the Lic n 5.10 to 11.72	ensees who . The peri	have not m formance of	et the benci the license	hmark for es namely		
3	Fault repaired by next working day	>90%	19	26.03%	18	22.78%		
	Key Findings - 54 Licensees have met the benchmark for this parameter. The achievement level for the Licensees who have not met the benchmark for this parameter ranges from 51.13% to 89.00%.							
4	MTTR	<8Hrs	30	41.10%	27	34.18%		
	Key Findings - 39 Licer achievement level for the Li ranges from 8.10 hrs to 30 (01 Circle) have not submit performance of the licensee II, WB) and MTNL (Mumbai hrs.	icensees who ha 40 hrs. M/s Re ted their perform s namely BSNL	ave not met liance (06 Ci mance for th (AP, Punjab	the benchma ircles), Tata iis paramete: , KTK, Assar	ark for this p (06 Circles) r in this qua n, Jharkhar	parameter and BSNL arter. The ad, NE-I &		

Sr. No.			No. of operators not meeting the benchmarks				
	Parameters	Benchmark	Sept	, 2006	Dec, 2	2006	
	raiameters	Бепсптагк	Out of 73 In Nos.	Out of 73 In %	Out of 79 In Nos.	Out of 79 In %	
5	Grade of Service (Junction between local exchange)	2/1000	20	27.40%	25	31.65%	
	exchanges would result in Tata – (Delhi, Gujarat, TN) UP-E) have reported GOS networks. Further it is no 0.00% are having CCR belono concrete key finding.	, Bharti – (AP, as 0.00% which oted that the op	HR) and Re indicates to perators who	liance – (Dell hat there is a ere the GoS	ni, Kolkatta, no congestio has been re	Mumba n in thei ported a	
6	Call Completion Rate (in local network)	>55%	19	26.03%	39	49.37%	
	Key Findings –The 32 licer (Bihar), Tata (Bihar, PB, H) provided their data for the Licensees who have not m	R, Kerala, Kolka is parameter in let the benchma	tta), Shyam this quarte ark for this	(RAJ) and R er. The achi parameter ra	eliance (WB) evement lev anges from 2	have notel have horel	
	54.66%. The performance 24.78%, TN - 33.33%, Ra	j – 37.92%, KT	K – 36.60%	,HP - 39.65°	%) and BSN		
7	54.66%. The performance	j – 37.92%, KT	K – 36.60%	,HP - 39.65°	%) and BSN		
7	54.66%. The performance 24.78%, TN - 33.33%, Ra 39.00%) is poor and below Metering & billing	j - 37.92%, KT 40.00% against <0.1% nsees have me icensees who ha %. The perform and Bharti Airt	the benchmulation to the benchmulation the benchmulation the benchmulation to the benchmulati	hmark for the benchmalicensees nameda, Kolkatta,	%) and BSN 0%. 14 his parame ark for this parely Reliance	ter. The parameter (Orissa	
7	54.66%. The performance 24.78%, TN - 33.33%, Ra 39.00%) is poor and below Metering & billing credibility - % of bills Key Findings - 62 Licent achievement level for the Laranges from 0.13% to 2.21°. Tata (Delhi, MH, Mumbai)	j - 37.92%, KT 40.00% against <0.1% nsees have me icensees who ha %. The perform and Bharti Airt	the benchmulation to the benchmulation the benchmulation the benchmulation to the benchmulati	hmark for the benchmalicensees nameda, Kolkatta,	%) and BSN 0%. 14 his parame ark for this parely Reliance	ter. The parameter (Orissa	

Key Findings - 46 Licensees have met the benchmark for this parameter. The achievement level for the Licensees who have not met the benchmark for this parameter ranges from 0.00% to 94.57%. The performance of the licensees namely MTNL (Mumbai), and Bharti Airtel (AP, MP, Raj, KR, Kolkatta, UP-E) is poor and below 60.00% against the benchmark of 95.00% of the requests within 3 days. The performance of Bharti Airtel Raj -8.82%, Kolkatta -0.00%) is extremely poor.

	Parameters	Benchmark	No. of operators not meeting the benchmarks			
Sr. No.			Sept, 2006		Dec, 2006	
	rarameters		Out of 73	Out of 73	Out of 79	Out of 79
			In Nos.	In Nos.	In Nos.	In Nos.
(ii)	Closures	<24 hrs.	25	34.25%	21	26.58%

Key Findings - 56 Licensees have met the benchmark for this parameter. M/s BSNI - Bihar and Orissa have not reported the data for this parameter in this quarter. The achievement level for the Licensees who have not met the benchmark for this parameter ranges from 0.00% to 94.01%. The performance of the licensees namely MTNL (Mumbai), Tata (MH) and Bharti Airtel (AP, UP-W, KR) is poor and below 60.00% against the benchmark of 95% of the requests within 3 days. The performance of Bharti Airtel - AP & KR (0.00%) is extremely poor.

(iii)	Additional Facilities	<24 hrs.	24	32.88%	24	30.38%	
	Key Findings - 53 Licensees have met the benchmark for this parameter. The						
	achievement level for the Licensees who have not met the benchmark for this parameter						
	ranges from 54.00% to 94	_				, ,	
	Kolkatta) and MTNL (Muml of the requests within 3 day	, <u>-</u>	below 60.00)% against th	ne benchma:	rk of 95%	
9	Response time to the	76.					
	customer for assistance						
(i)	%age of calls answered (electronically)						
	Within 20 sec = 80%	80%	0	0.00%	1	1.27%	
	within 40 sec = 95%	95%	01	1.37%	3	3.80%	
	Only one operator namely, M/s BSNL (Uttranchal) have not achieved the benchmark for the parameter %age of calls answered (Electronically) within 20 sec and three operators						
	Tata (Kolkatta)and BSNL						
	stipulated benchmark for the	he parameter of	%age of call	ls answered	(Electronical	lly) within	
	40 sec .	I	ı	I		I	
(ii)	%age of calls answered by						
	operator (voice to voice)						
	Within 60 sec = 80%	80%	7	9.59%	8	10.13%	
	within 90 sec = 95%	95%	16	21.92%	25	31.65%	
	M/s BSNL (AP, BR, A&N, A			K, NE-I, Oris	sa, WB), Bh	arti Airtel	
	(Delhi,) have not provided t		parameter.	I		I	
10.	Time taken for refund of		11	15.07%	14	17.72%	
	deposits after closures	60 days	1 . (D	· 1 (T)NI II	ID 01 :	λ.σ. 1 ·\	
	Key Findings – BSNL (Bihar, J&K), Tata Teleservices (Punjab, TN, HR, Chennai, Mumbai)						
	and Bharti Airtel (Raj, Kolkatta,) have not reported the data for this parameter. The achievement level for the Licensees who have not met the benchmark for this parameter						
	ranges from 3.86% to 98.00%. The performance of the licensees namely Bharti Airtel (AP, Delhi, MP, PB, HR, UP-E) is poor and below 60.00% against the benchmark of						
	100.00% of within 60 days.		iid below o	o.oo,o agam	of the belie		

5.2 Quality of Service performance of Cellular Service Providers for quarter ending 31st December 2006: -

This report covers performance of 91 GSM Cellular operators and 42 CDMA service operators vis-à-vis the QoS benchmarks prescribed by TRAI. The summary of performance of service providers in meeting the benchmark in this quarter is given in the following table:

		Danch	No. Of Operators Meeting The Benchmarks			
Sr. No.	Parameters	Bench- Marks	_	Ending	Quarter Ending Dec, 2006	
INO.			Sept, 2006 Out Of Out Of		Out Of	Out Of
			129 (Nos.)	129 (%)	133 (Nos.)	133 (%)
1	Accumulated down time of Community isolation	<24 hrs	126	97.67%	133	100.00%
2	Call Set-Up Success Rate (Within Licensee's Own network)	>95%	129	100.00%	133	100.00%
3	Service access delay	<15 Sec	124	96.12%	131	98.50%
4	Blocked call rate (i) SDCCH/paging channel congestion	<1%	120	93.02%	125	93.98%
	(Ii) TCH Congestion	<2%	117	90.70%	122	91.73%
5	Call drop rate	<3.0%	129	100.00%	133	100.00%
6	% of Connections with good voice quality	>95%	127	98.45%	131	98.50%
7	Response time to the customer for assistance %age of calls answered (electronically) within 20 seconds = 80%	80%	127	98.45%	133	100.00%
	%Age of calls answered (electronically) within 40 seconds = 95%	95%	126	97.67%	128	96.24%
	%Age of calls answered by operator (voice to voice); within 60 seconds = 80%	80%	93	72.09%	126	94.74%
	%Age of calls answered by operator (voice to voice); within 90 seconds = 95%	95%	74	57.36%	87	65.41%
8	Complaints per 100 bills issued	<0.1%	120	93.02%	119	89.47%
9	% Of complaints resolved with 4 weeks	100%	125	96.90%	132	99.25%
10	Period of all Refunds/Payment due to Customers from the date of resolution of complaints As In (9) above	<4 Weeks	128	99.22%	132	99.25%

5.2.2 Details of Quality of service:

Detail of performance related to Network Performance, Customer help line and billing complaints are available at Annex 5.2.

5.3 Quality of Service Performance of Internet Service Providers for quarter ending 31st December 2006: -

5.3.1 The annex 5.3 indicates the Quality of Service achieved by Top 20 ISPs during the quarter: It is observed that most of the ISPs were able to meet the benchmarks, barring one or two cases.

5.3.2 The observations on QOS Benchmarks are as follows:

5.3.2.1 Service Activation Time:

All the ISPs have met the benchmark of 6 hrs.

5.3.2.2 Time to Access:

All the ISPs have met the benchmark

5.3.2.3 Probability of Accessing the ISP Node:

ISPs are required to maintain the parameter of 80% access for the first attempt, 90% for the second attempt and 99% for the third attempt. All the ISPs are able to meet this benchmark.

5.3.2.4 ISP Node Unavailability:

ISP Nodes unavailability should not exceed 30 minutes in a month. Except Asianet Sattelite Communication Ltd. and WWW communications Ltd., other ISPs are able to achieve this benchmark. WWW Communications Ltd. has informed that the benchmark was not met due to breakage on the circuit.

5.3.2.5 Grade of Service:

ISPs are required to maintain the Grade of Service on the link connecting PSTN node to the ISP node as 1 in 100. Two ISPs (VSNL and YOU Telecom India Pvt. Ltd.) have informed that the information regarding the above mentioned benchmark can not be provided as the BSO has not given the information to them.

5.3.2.6 Mean Time to Restore (MTTR):

As per clause 1.9 Schedule 'C' of ISP license, ISPs are required to rectify 90% of faults resulting due to subscriber complaints within 24 hours and 99% within three days.

All the ISPs have been rectifying the fault within stipulated period of three days.

Chapter Six

PERFORMANCE OF CABLE TV, DTH AND RADIO BROADCASTING SERVICES

6.1 This chapter contains:

- a) Range of number of channels Pay, FTA, Local regularly carried on network at the end of quarter ending 31st March', 2006 and quarter ending 31st December' 2006. Refer Table 6.1 (a) & 6.1(b).
- b) Details of new pay channels / FTA Channels converted into Pay Channels after 26.12.2003 are at Table 6.2. The table information on New Pay Channels and Free to Air (FTA) channels converted into Pay Channels after 26.12.2003 indicates that there are 36 new pay channels/ converted FTA Channels to pay that have been launched since 26.12.2003. This is based on information reported by broadcasters in terms of clause 4 of the TRAI's Tariff Order of 1.10.2004 on broadcasting and cable services
- c) Information on total Advertisement Revenue of FM Radio Stations is compiled in table 6.3.
- d) For detail of number of application received, letter of intent, number of Licence issued for community radio refer Table 6.4.
- e) Details of number of applications received, number of Licenses issued for DTH services refer Table 6.5.

6.2 Highlights

1.1 The figures of **Maximum and Minimum** are based on number of channels (analogue and /or digital) reported across different networks of different reporting service providers having different combinations of pay, FTA and Local channels. Therefore, the sum of number pay / FTA/Local channels column will not add to give figures in the total column.

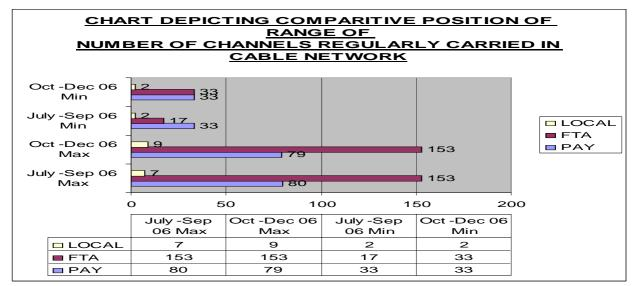
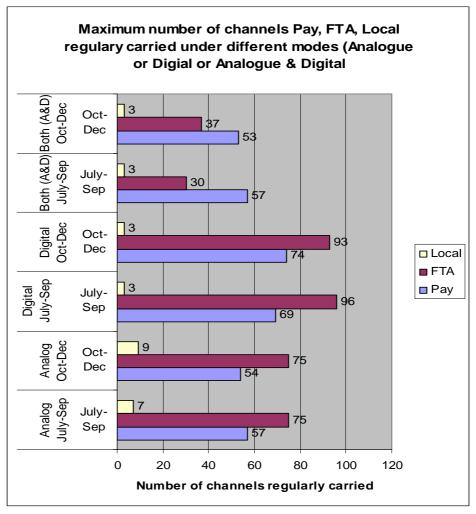


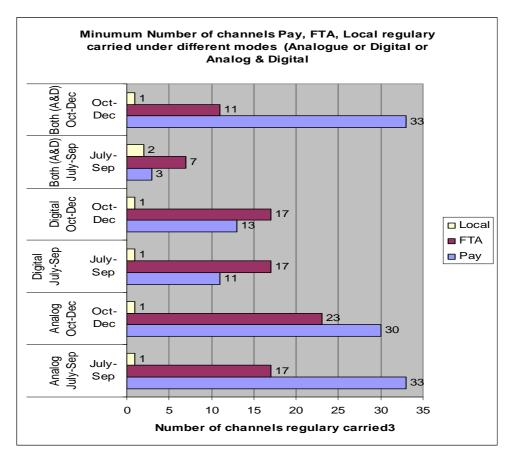
Chart No 1

1.2 The figures of **Maximum and Minimum** are based on number of channels (analogue and /or digital) reported across different networks of different reporting service providers having different combinations of pay, FTA and Local channels. Therefore, figures in various cells above across a particular row as a combination may not be indicative size of network etc.

a) Chart No 2 (Maximum No of channels)

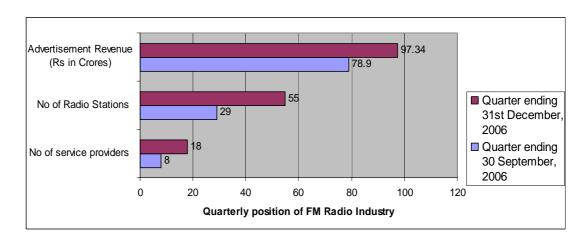


b) Chart No 3 (Minimum Number of channels)



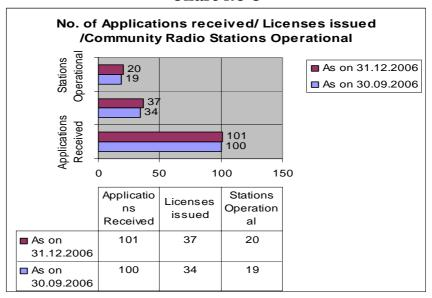
1.3 The total Advertisement Revenue in quarter ending September 2006 of 8 FM Radio Service Providers and December 2006 of 18 FM Radio Service Providers who have given their reports are given in the chart.

Chart No 4
The Total Advertisement Revenue



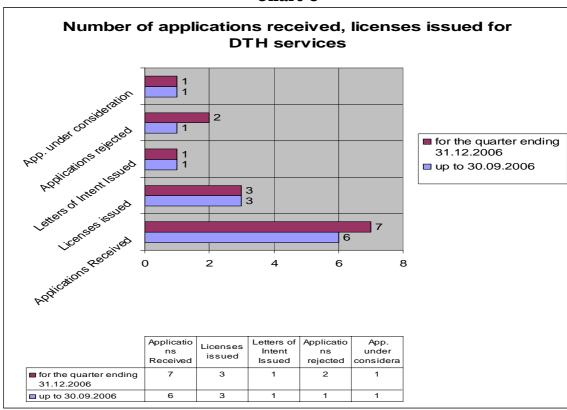
1.4 Details of number of applications received, number of Licenses issued for Community Radio Stations are given in the chart below:-

Chart No 5



1.5 Details of number of applications received, number of Licenses issued for DTH services are given in the chart below.

Chart 6



Subscriber Base of Wireline Services

Table 1.1

	Operator-wise details of Wireline Subscriber Base							
Sr.	Wireline		31st	December 2 Wireline	006			
No.	Service	Area of Operation						
	Operators		Urban	Rural	Total			
1	BSNL	All India except Delhi & Mumbai	21114441	12462656	33577097			
2	MTNL	Delhi & Mumbai	3696078	0	3696078			
3	Bharti Airtel Ltd	AP, MP, Delhi, Haryana, TN, Chennai, Karnataka, Kerala, Gujarat, Punjab, Maharashtra, Mumbai, UP(E), U.P(W) including Uttaranchal, West Bengal and Kolkata	1737799	0	1737799			
4	Tata Teleservices (Maharashtra) Ltd Maharastra & Mumbai		266656	0	266656			
5	Tata Teleservices Ltd	AP, TN, Chennai, Karnataka, Gujarat, Delhi, Bihar, Orissa, Rajasthan, Punjab, Haryana, Himachal Pradesh, Kerala, Madhya Pradesh, U.P.(E), U.P(W) including Uttaranchal, West Bengal and Kolkata	209774	0	209774			
6	HFCL Infotel Ltd	Punjab	173352	0	173352			
7	Shyam Telelink Ltd	Rajasthan	138721	12518	151239			
8	Reliance Communicatio ns Ltd AP, Bihar, Delhi,Gujarat, Haryana, HP, KN, Kerala, MP, MH,Mumbai, Orissa, Punjab, Rajasthan,TN Chennai ,UP(E), UP(W), WB, Kolkata		489915	0	489915			
	Gra	nd Total	27826736	12475174	40301910			

Table 1.2

Details of Public Call Offices (PCO)

S.No	Service Providers	Area of Operation	PCOs as on 31.12.06	PCOs added during the quarter ending 31.12.06
1	BSNL	All India Except Delhi & Mumbai	2092148	-10518
2	MTNL	Delhi & Mumbai	261918	-1543
3	Bharti Airtel Ltd.	AP, MP, Delhi, Haryana, TN, Chennai, Kerala, Karnataka, Gujarat, Punjab, Maharashtra, Mumbai, UP(E), U.P(W) including Uttaranchal, West Bengal and Kolkata		-6453
4	HFCL Infotel Ltd.	Punjab	44535	286
5	TATA Teleservices Ltd.	Maharashtra, Mumbai, AP, TN, Chennai, Karnataka, Gujarat, Delhi, Bihar, Orissa, Rajasthan, Punjab, Haryana, Himachal Pradesh, Kerala, Madhya Pradesh, U.P(E), U.P(W) including Uttaranchal, West Bengal and Kolkata	1179043	81239
6	Reliance Communications Ltd.	Karnataka, Gujarat, Delhi, Bihar, Orissa, Rajasthan, Punjab, Haryana, Himachal Pradesh, Kerala, Madhya Pradesh, U.P(E), U.P(W) including Uttaranchal, West Bengal and Kolkata	1455974	120855
7	Shyam Telelink Ltd.	Rajasthan	41698	0
		TOTAL	5302107	183866

Details of Village Public Telephones (VPT)

Table 1.3

S.No	Service Providers	Area of Operation	VPTs as on 31.12.06	Achievement during the Qtr. ending 31.12.06
1	BSNL	All India	547853	7091
2	MTNL	Delhi & Mumbai	0	0
3	Bharti Airtel Ltd.	MP, Delhi, Haryana, TN, Chennai, Karnataka, Gujarat, Punjab, Maharashtra, Mumbai, U.P. (W) including Uttaranchal, West Bengal and Kolkata	0	0
4	HFCL Infotel Ltd.	Punjab	477	-45
5	Tata Teleservices (Maharashtra) Ltd.	Maharastra & Mumbai	2542	0
6	TATA Teleservices Ltd.	AP, TN, Chennai, Karnataka, Gujarat, Delhi, Bihar, Orissa, Rajasthan, Punjab, Haryana, Himachal Pradesh, Kerala, Madhya Pradesh, U.P. (E), U.P (W) including Uttaranchal, West Bengal and Kolkata	1358	0
7	Reliance Communications Ltd.	AP, Bihar, Delhi, Gujarat, Haryana, HP, KN, Kerala, MP, Maharashtra, Mumbai, Orissa, Punjab, Rajasthan, TN, Chennai, UP(E),UP(W),WB, Kolkata	4115	0
8	Shyam Telelink Ltd.	Rajasthan	3010	0
		TOTAL	559355	7046

Subscriber Base of Wireless Operators

Table 2.1

Wireless Group Subscribers as **Market Share** Technology Used (with no. of on Dec-06 (in %age) circles) (in Millions) Bharti (23) 31.97 21.37 GSM & CDMA Reliance (23) 29.98 20.04 GSM & CDMA BSNL (21) 26.60 17.78 GSM & CDMA Hutchison (16) 23.31 15.58 GSM TTSL (20) 14.45 9.66 **CDMA** IDEA (11) 12.44 8.31 GSM Aircel (9) 4.51 3.01 GSM MTNL (2) 2.60 GSM & CDMA 1.74 Spice (2) 2.45 1.64 GSM BPL (1) 1.06 0.71 GSM HFCL (1) 0.15 0.10 **CDMA**

0.09

149.62

Shyam Telelink (1)

Total Subscribers

Market Share of Wireless Operators as on 31.12.06

0.06

100.00

CDMA

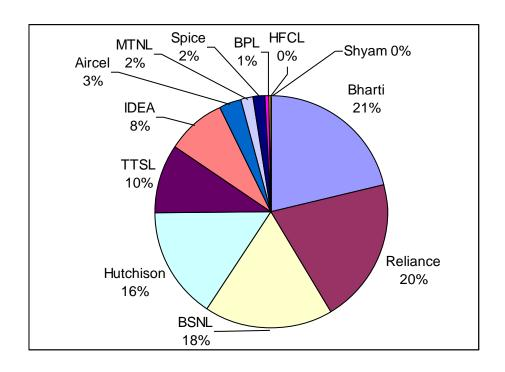


Table 2.2

Market Share of Wireless (GSM + CDMA) Operators

a) The market share of different GSM Service Providers is given below:

Cellular Groups and their market share					
GSM Group	No of Subscribers	Market Share			
	(in Millions)	(in %age)			
Bharti	31.97	30.32			
BSNL	23.62	22.40			
Hutchison	23.31	22.11			
Idea	12.42	11.78			
Aircel	4.49	4.26			
MTNL	2.42	2.30			
Spice	2.45	2.32			
Reliance	3.64	3.45			
BPL	1.06	1.01			
Total	105.43				

b) The market share of different CDMA Service Providers is given below:

Company Name (No of Circles)	No of Subscribers (in Millions)	Market Share (in %age)
Reliance Infocomm (21)	26.34	59.61
Tata Teleservices (20)	14.45	32.70
BSNL (21)	2.98	6.74
MTNL (2)	0.18	0.41
HFCL (1)	0.15	0.34
Shyam Telelink (1)	0.09	0.20
Total	44.19	

Growth Pattern of Wireless Subscribers Base

Wireless Subscriber Base:

The market share distribution among Metros & Circles A to C is given below:

Circle No. of Subscribers		Market Share
Metros	30.20 million	20.18%
Circles 'A'	53.50 million	35.76%
Circles 'B'	52.45 million	35.06%
Circles 'C'	13.48 million	9.01%

The details of subscriber base in various categories of service areas for the last four quarters are given below:

Category	No. of Service	March'	June'06	Sept.'06	Dec.'06	% Growth	
	Areas	06				in Dec.'06	
			Figures (in millions)				
Metros	4	22.43	25.76	27.85	30.20	8.41	
A' Circle	5	32.33	39.65	46.25	53.50	15.68	
B' Circle	8	30.87	37.20	44.25	52.45	18.52	
C' Circle	6	7.41	9.52	11.18	13.48	18.39	

Growth trend of wireless subscribers

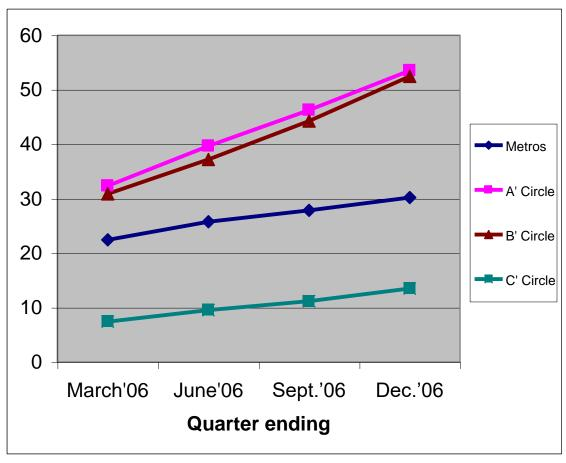


Table 3.1

Subscribers Base of Internet Services

S.No.			Geographical area of operation	Sep-06	Dec-06	% Growth
1	Bharat Sanchar Nigam Ltd.	A	All India	3549809	3811852	7.38
2	Mahanagar Telephone Nigam Ltd.	В	Delhi & Mumbai	1536256	1658000	7.92
3	Sify Ltd.	Α	All India	868222	805940	-7.17
4	Bharti Airtel Ltd. (Bharti Televentures Ltd.)	A	All India	523841	597665	14.09
	Reliance Communications Infrastructure Limited	A	All India	440486	540068	22.61
	Videsh Sanchar Nigam Ltd.	Α	All India	451388	457481	1.35
	YOU Telecom India Pvt. Ltd.	Α	All India	128293	134620	4.93
	Hathway Cable & Datacom Pvt. Ltd.	Α	All India	95102	108369	13.95
	Data Infosys Ltd.	Α	All India	103919	102910	-0.97
	HCL Infinet Ltd.	Α	All India	42071	41976	-0.23
	Asianet Satellite Communications Ltd.	В	Kerala	35221	38765	10.06
12	HFCL Infotel Ltd.	В	Punjab Telecom Circle	31098	30700	-1.28
	Icenet.net Limited	В	Gujarat	32770	27381	-16.44
14	Tata Teleservices (Maharashtra) Ltd. (Hughes Telecom)	A	All India	25703	26338	2.47
15	Shyam Internet Services Ltd	В	Rajasthan	24713	25409	2.82
	Fascel Ltd.	В	Gujarat	18001	18001	0.00
	Hughes Communications India Ltd.	Α	All India	15732	16937	7.66
	WWW Communications Ltd.	В	Delhi	14839	15408	3.83
	Spectra Net Ltd.	Α	All India	11989	14763	23.14
	Broadband Pacenet (I) Pvt. Ltd.	В	Mumbai	11230	13445	19.72
	Ortel Communications Ltd.	В	Orissa	12059	12059	0.00
	DIL Internet Ltd. (Primus Telecommunications)	A	All India	9677	9881	2.11
23	West Bengal Electronics Industry Development Corp. Ltd.	В	Kolkata, West Bengal	6568	6576	0.12
24	Alliance Broadband Services Pvt. Ltd.	В	Kolkata	4996	6128	22.66
25	In2cable (I) Ltd.	Α	All India	5275	5435	3.03
	Trikon Electronics Pvt. Ltd.	В	Mumbai	4857	5119	5.39
27	Trak Online Net India Pvt.Ltd	Α	All India	4779	4631	-3.10
28	Pioneer Online Pvt. Ltd.	В	Andhra Pradesh	894	4104	359.06
29	Rajesh Multinet Channel Pvt. Ltd.	В	Mumbai	3071	3591	16.93
30	Blazenet Ltd.	В	Gujarat	3949	3249	-17.73
31	Swiftmail Communications Ltd.	Α	All India	3489	3211	-7.97
32	HCL Comnet Systems & Services Ltd.	A	All India	0	2647	
33	Digital2Virtual ISP Pvt. Ltd.	В	Gujarat	2724	2425	-10.98
	Nextgen Communications Ltd	A	All India	2175	2175	0.00
	Geo City Network Solutions Pvt. Ltd.	В	Delhi	2239	2130	-4.87
	Value Healthcare Ltd.	В	Mumbai	3260	1733	-46.84
37	Hathway Bhawani Cabletel & Datacom Pvt. Ltd.	В	Mumbai	2226	1674	-24.80
	City Online Services Ltd.	В	Andhra Pradesh & Karnataka	2027	1515	-25.26

20		ъ с	Punjab, Karnal,	1756	1007	21.26
39	Sab Industires Ltd. (Sab Infotech)	В,С	Dharmashalla, Ambala	1756	1207	-31.26
40	Bhupati Hotels Pvt. Ltd.	С	Visakhapatnam	1798	1084	-39.71
	Rolta India Ltd.	В	Mumbai	2623	1070	-59.21
			Tamil Nadu, Andhra			
42	n-Louge Communications Pvt. Ltd.	Α	Pradesh, Karnataka,	114	1061	830.70
44	in-Louge Communications Fvt. Ltd.	Α	Maharashtra, MP,	114	1001	630.70
			Rajasthan, Gujarat			
	ERNET India	Α	All India	931	927	-0.43
44	Broadlane Networks Pvt. Ltd.	С	Dombivli, Maharashtra	2020	841	-58.37
45	Southern Online Bio Technologies Ltd.	В	Andhra Pradesh	2377	739	-68.91
	iPath India Pvt. Ltd.	С	Ernakulam SSA	809	736	-9.02
	Speed Online.net Pvt. Ltd.	С	SSA Rajkot	1160	715	-38.36
	Dishnet Wireless Ltd.	Α	All India	733	696	-5.05
49	Siti Cable Network Ltd.	Α	All India		690	
	Tulip IT Services Ltd.	Α	All India	137	676	393.43
	CJM Consultancy Services Pvt. Ltd.	В	Delhi	689	660	-4.21
	Space Online Ltd.	В	Gujarat	441	647	46.71
	S.S. Netcom Pvt. Ltd.	В	North East Circle	8130	572	-92.96
	Bohra Pratisthan Pvt. Ltd.	C	Udaipur SSA		533	
55	Rida Communication Pvt. Ltd.	С	Aligarh SSA	544	383	-29.60
56	Spectrum Softech Solutions Pvt. Ltd.	С	Ernakulam SSA	346	348	0.58
57	NetMagic Solutions (P) Ltd.	В	Mumbai	300	338	12.67
58	i2i Enterprise Ltd.	Α	All India	370	301	-18.65
59	Mylai Karpagambal Information Systems (P) Ltd.	В	Chennai	659	281	-57.36
60	Primenet Global Ltd.	Α	All India	386	273	-29.27
61	Atria Convergence Technologies Pvt. Ltd.	В	Karnataka		252	
62	Tata Internet Services Ltd.	Α	All India	263	252	-4.18
63	Vainavi Industries Ltd. (MAC Info Pvt. Ltd.)	В	Andhra Pradesh	500	236	-52.80
64	Descon Ltd.	B&C	West Bengal	1507	197	-86.93
65	Bhaskar Multinet Ltd.	С	Jaipur	435	185	-57.47
66	Karuturi Networks Ltd.	В	Karnataka	361	181	-49.86
67	Verizon Communications India Pvt. Ltd.	A	All India		176	
68	CJ Online Pvt. Ltd.	С	Ghaziabad	309	148	-52.10
	Mynet Services India Pvt. Ltd.	C	Tamil Nadu SSA	227	134	-40.97
	Gateway Systems (I) Ltd.	A	All India	163	127	-22.09
	Reach Network India Pvt. Ltd.	A	All India	116	122	5.17
	Online Media Solutions Ltd.	В	AP	360	100	-72.22
	Estel Communications Pvt. Ltd.	A	All India	92	91	-1.09
74	Planet Internet Satellite (VVN) Pvt. Ltd.	С	Nadiad Telecom Dist	109	79	-27.52
75	Bharti Broadband Ltd.	Α	All India		62	
	Swastik Netvisiion Telecom P. Ltd	В	Gujarat	37	53	43.24
	Nettlinx Ltd.	В	Andhra Pradesh	48	39	-18.75
	PBC Ventures Ltd.	В	Delhi		34	
	Conjoinix Technologies Pvt Ltd	C		24	30	25.00
	L&T Finance Ltd. (L&T Netcom Ltd.)	A	All India	58	25	-56.90
	Direct Internet Ltd.	B&C	Delhi, Gurgaon, Noida	44	24	-45.45
	Centre for Development of Advanced		· <u> </u>			
82	Computing	C	SSA Ghaziabad	24	20	-16.67
83	Opto Network Pvt. Ltd.	С	SSA Ghaziabad	26	18	-30.77
84	Virtela India Pvt. Ltd.	В	Mumbai, Bangalore, Gurgaon	22	16	-27.27

85	GTL Ltd.	Α	All India	9	8	-11.11
86	Nelco Ltd.	A	All India		8	
87	Cyquator Technologies Ltd.	В	Mumbai, Navi Mumbai	6	7	16.67
88	Godrej Infotech Ltd.	В	Mumbai	5	7	40.00
89	Gujrat Narmada Valley Fertilizer Co. Ltd. (GNFC)	A	All India	12	5	-58.33
90	Surana Telecom Ltd.	В	Andhra Pradesh	3	3	0.00
91	Compucom (I) Pvt. Ltd.	С	Jaipur	2	2	0.00
92	Apna Telelink Ltd.	С	Jalandhar	0	0	
93	Astro Network India Pvt. Ltd.		Hyderabad	16	0	-100.00
94	Bhiwani Communications Pvt. Ltd.	С	Rohtak		0	
95	VSNL Broadband Ltd.	Α	Mumbai & Pune	0	0	
	Total			8096093	8581730	6.00

Subscriber Base of Public Mobile Radio Trunking Services (PMRTS)

Table 4.1

	Summary of reports received from PMRTS Operators						
S1. No.	Name of the Service Provider	Service Provider Subscriber Base as on 30-09-06					
1	Aryadoot Transport Pvt Ltd.	1387	1508				
2	Jet-Air Skyline Transport Pvt Ltd.	393	414				
3	Container Movement (Bombay) Transport Pvt Ltd.	5	5				
4	Arya Offshore Services Pvt Ltd.	1303	1244				
5	German Express Shipping Agency (India) Pvt Ltd. (Hapag Llyod)	1055	916				
6	United Liner Agencies of India (Pvt) Ltd	1868	1920				
7	Procall Ltd.	8341	8273				
8	The Arvind Mills Ltd.	8408	9234				
9	Smartalk Pvt Ltd.	1568	1518				
10	QuickCalls India Pvt. Ltd.	4476	4224				
11	Bhilwara Telenet Services Pvt Ltd.	1147	1140				
12	India Satcom Ltd.	238	274				
	Total	30189	30670				

Table 4.2

Subscriber Base of VSAT Service Providers

Subscriber Base, Growth Rate & Market Share of VSAT Service Providers

Sr.	Name of Service Provider	Quarter	ending	%age	%age Market Share	
No.		Sept, 2006	Dec, 2006	growth rate		
1	HCL Comnet	18631	19376	4.00	33.28	
2	Hughes Communications Ltd.	18022	19077	5.85	32.76	
3	Bharti Tele-venture Limited	7966	8518	6.93	14.63	
4	Bharti Broadband	4798	4803	0.10	8.25	
5	Essel Shyam *	2514	2514	0.00	4.32	
6	Tatanet Services (Tata Services)	3068	3869	26.11	6.65	
7	ITI	49	49	0.00	0.08	
8	GNFC	22	20	-9.09	0.03	
	Total	55070	58226	5.73	100.00	

^{*}Service Provider not reported their data in this quarter; the figure of last quarter has been retained

Range (Minimum and Maximum) of number of channels Pay, FTA, Local regularly carried on network as at the end of quarter ending 31st March', 2006 and quarter ending 31st December' 2006

Range	Pay channels		FTA channels		Local Channels		Total	
	July	Oct	July	Oct	July	Oct	July	Oct
	_	_	_	_	_	_	_	_
	Sep' 06	Dec'06	Sep' 06	Dec'06	Sep' 06	Dec'06	Sep' 06	Dec'06
Maximum	80	79	153	153	7	9	241	241
Minimum	33	33	17	33	2	2	74	86
No of Agencies	s / Service	Providers Re	porting				7	7

The digital service on the basis of reporting MSOs are offered in the cities of Delhi, Mumbai, Pune,Bangalore, Chennai and Kolkata

Note: The figures of maximum and minimum are based on no of channels (analogue and /or digital) reported across different networks of different reporting service providers having different combinations of pay, FTA and Local channels. Therefore, the sum of number pay / FTA/Local channels column will not add to give figures in the total column.

Minimum and Maximum of number of channels Pay, FTA, Local regularly carried under different modes (Analogue or Digital or Simulcast) during quarter ending 31st December 2006

	As Reported for the Quarter Ending December 2006							
Mode	Range	Pay Chan	inels	FTA Char	nnels	Local Channels		
		July-	Oct-	July-	Oct-	July-	Oct-	
		Sep' 06	Dec' 06	Sep' 06	Dec' 06	Sep' 06	Dec' 06	
Analogue	Max	57	54	75	75	7	9	
	Min	33	30	17	23	1	1	
Digital	Max	69	74	96	93	3	3	
	Min	11	13	17	17	1	1	
Analogue	Max	57	53	30	37	3	3	
cum Digital	Min	3	33	7	11	2	1	
(simulcast)								

Note: The figures of maximum and minimum are based on no of channels (analogue and /or digital) reported across different networks of different reporting service providers having different combinations of pay, FTA and Local channels. Therefore, figures in various cells above across a particular row as a combination may not give indicating of size of network etc.

Information on New Pay Channels and Free to Air (FTA) channels converted into Pay Channels after 26.12.2003

S.No Name of the Channel Name of Broadcaster / Distributor Whether Name of Channel of Channel of Channel of Channel of Channel turn 1 ZOOM Bennett, Coleman & Co New Pay Cha 2 Hangama TV Star India P Ltd New Pay chat 3 Animax India Set Discovery P Ltd New Pay chat 4 Discovery - Travel & Set Discovery P Ltd New Pay char 5 Star One Star India P Ltd New Pay char 6 VH 1 Zee Turner Ltd New Pay char 7 Pogo \$ Zee Turner Ltd New Pay char 8 ESPN Plus ESPN Software India Private Limited New Pay char 9 Toon Disney Star India P Ltd New Pay char 10 Disney Channel Star India P Ltd New Pay char 11 Zee Action (Action Zee Turner Ltd New Pay char 12 Zee Premier (Premier Cinema) 13 Zee Classic (Classic Cinema) 14 Zee Select (MX) Zee Turner Ltd New Pay char 15 Awaaz Zee Turner Ltd New Pay char 16 Zee Business News Zee Turner Ltd New Pay char 17 Channel [V] Star India P Ltd New Pay char 18 UDAYA TV Sun Network FTA to Pay 20 Udaya News Sun Network FTA to Pay 21 MTV Set Discovery P Ltd New Pay Char 22 NDTV Profit Set Discovery P Ltd New Pay Char 24 ZEE SPORTS ZEE Turner Ltd New Pay Char 25 SAB TV Set Discovery P Ltd New Pay Char 26 Adithya Music \$ M/s Channel Plus New Pay Char 27 Teja News \$ M/s Channel Plus New Pay Char 28 ETV \$ Ms Ushodaya Enterprises Limited FTA to Pay 29 ETV 2 \$ Ms Ushodaya Enterprises Limited FTA to Pay 30 Times Now \$ M/s Dan Television Private Limited FTA to Pay 31 DAN Cinema M/s Dan Television Private Limited FTA to Pay 32 DAN Music M/s Dan Television Private Limited FTA to Pay 34 EURO News M/s Dan Television Private Limited FTA to Pay 35 TRACE TV M/s Dan Television Private Limited FTA to Pay 36 FTA to Pay 37 TRACE TV M/s Dan Television Private Limited FTA to Pay 38 FTA to Pay 39 DAN Tamil OZHI M/s Dan Television Private Limited FTA to Pay 31 DAN Cinema M/s Dan Television Private Limited FTA to Pay 31 DAN Cinema M/s Dan Television Private Limited FTA to Pay 32 DAN Music FTA to Pay 34 EURO News M/s Dan Television Private Limited FTA to Pay	ew Pay
Channel turn New Pay Chan	
ZOOM Bennett, Coleman & Co New Pay Chat	
Hangama TV	
Animax India Animax India Animax India Bet Discovery P Ltd Discovery - Travel & Living Star One Star India P Ltd New Pay char Star One Star India P Ltd New Pay char Pogo \$ Zee Turner Ltd New Pay char Tonon Disney Star India P Ltd New Pay char Pogo \$ Zee Turner Ltd New Pay char Sespn Plus ESPN Software India Private Limited New Pay char New Pay char Posiner Cinema Cinema) Lee Action (Action Cinema) Zee Action (Action Cinema) Zee Classic (Classic Cinema) Zee Classic (Classic Cinema) Awaaz Zee Turner Ltd New Pay char New Pay C	
Discovery - Travel & Living Set Discovery P Ltd	
5 Star One Star India P Ltd New Pay char 6 VH 1 Zee Turner Ltd New Pay char 7 Pogo \$ Zee Turner Ltd New Pay char 8 ESPN Plus ESPN Software India Private Limited New Pay char 9 Toon Disney Star India P Ltd New Pay char 10 Disney Channel Star India P Ltd New Pay char 11 Zee Action (Action Cinema) Zee Turner Ltd New Pay char 12 Zee Premier Cinema) Zee Turner Ltd New Pay char 13 Zee Classic (Classic Cinema) Zee Turner Ltd New Pay char 14 Zee Select (MX) Zee Turner Ltd New Pay char 15 Awaaz Zee Turner Ltd New Pay char 16 Zee Business News Zee Turner Ltd New Pay char 17 Channel [V] Star India P Ltd New Pay char 18 UDAYA TV Sun Network FTA to Pay 19 Ushe TV Sun Network FTA to Pay 20 Udaya News	
5 Star One Star India P Ltd New Pay char 6 VH 1 Zee Turner Ltd New Pay char 7 Pogo \$ Zee Turner Ltd New Pay char 8 ESPN Plus ESPN Software India Private Limited New Pay char 9 Toon Disney Star India P Ltd New Pay char 10 Disney Channel Star India P Ltd New Pay char 11 Zee Action (Action Cinema) Zee Turner Ltd New Pay char 12 Zee Premier (Premier Cinema) Zee Turner Ltd New Pay char 13 Zee Classic (Classic Cinema) Zee Turner Ltd New Pay char 15 Awaaz Zee Turner Ltd New Pay char 16 Zee Business News Zee Turner Ltd New Pay char 17 Channel [V] Star India P Ltd New Pay char 18 UDAYA TV Sun Network FTA to Pay 19 Ushe TV Sun Network FTA to Pay 20 Udaya News Sun Network FTA to Pay 21 MTV	11161
7 Pogo \$ Zee Turner Ltd New Pay char 8 ESPN Plus ESPN Software India Private Limited New Pay char 9 Toon Disney Star India P Ltd New Pay char 10 Disney Channel Star India P Ltd New Pay char 11 Zee Action (Action Cinema) Zee Turner Ltd New Pay char 12 Zee Premier (Premier Cinema) Zee Turner Ltd New Pay char 13 Zee Classic (Classic Cinema) Zee Turner Ltd New Pay char 14 Zee Select (MX) Zee Turner Ltd New Pay char 15 Awaaz Zee Turner Ltd New Pay char 16 Zee Business News Zee Turner Ltd New Pay char 17 Channel [V] Star India P Ltd New Pay char 18 UDAYA TV Sun Network FTA to Pay 20 Udaya News Sun Network FTA to Pay 21 MTV Set Discovery P Ltd FTA to Pay 22 NDTV Profit Set Discovery P Ltd FTA to Pay 24	nnel
8 ESPN Plus ESPN Software India Private Limited New Pay char 9 Toon Disney Star India P Ltd New Pay char 10 Disney Channel Star India P Ltd New Pay char 11 Zee Action (Action Cinema) Zee Turner Ltd New Pay char 12 Zee Premier (Premier Cinema) Zee Turner Ltd New Pay char 13 Zee Classic (Classic Cinema) Zee Turner Ltd New Pay char 15 Awaaz Zee Turner Ltd New Pay char 16 Zee Business News Zee Turner Ltd New Pay char 17 Channel [V] Star India P Ltd New Pay char 18 UDAYA TV Sun Network FTA to Pay 19 Ushe TV Sun Network FTA to Pay 20 Udaya News Sun Network FTA to Pay 21 MTV Set Discovery P Ltd FTA to Pay 22 NDTV Profit Set Discovery P Ltd New Pay Char 23 NDTV 24X7 Set Discovery P Ltd FTA to Pay 24 ZEE SPORTS ZEE Turner Ltd New pay Char 25	nnel
8ESPN PlusESPN Software India Private LimitedNew Pay char9Toon DisneyStar India P LtdNew Pay char10Disney ChannelStar India P LtdNew Pay char11Zee Action (Action Cinema)Zee Turner LtdNew Pay char12Zee Premier (Premier Cinema)Zee Turner LtdNew Pay char13Zee Classic (Classic Cinema)Zee Turner LtdNew Pay char14Zee Select (MX)Zee Turner LtdNew Pay char15AwaazZee Turner LtdNew Pay char16Zee Business NewsZee Turner LtdNew Pay char17Channel [V]Star India P LtdNew Pay char18UDAYA TVSun NetworkFTA to Pay19Ushe TVSun NetworkFTA to Pay20Udaya NewsSun NetworkFTA to Pay21MTVSet Discovery P LtdFTA to Pay22NDTV ProfitSet Discovery P LtdNew Pay Char23NDTV 24X7Set Discovery P LtdFTA to Pay24ZEE SPORTSZEE Turner LtdNew pay Char25SAB TVSet Discovery P LtdFTA to Pay26Adithya Music \$ M/s Channel PlusNew Pay Char27Teja News \$ M/s Channel PlusNew Pay Char28ETV \$ Ms Ushodaya Enterprises LimitedFTA to Pay29ETV 2 \$ Ms Ushodaya Enterprises LimitedFTA to Pay30Times Now \$ M/s Dan Television Private LimitedFTA to Pay31DAN CinemaM/s Dan	nnel
9Toon DisneyStar India P LtdNew Pay char10Disney ChannelStar India P LtdNew Pay char11Zee Action (Action Cinema)Zee Turner LtdNew Pay char12Zee Premier (Premier Cinema)Zee Turner LtdNew Pay char13Zee Classic (Classic Cinema)Zee Turner LtdNew Pay char14Zee Select (MX)Zee Turner LtdNew Pay char15AwaazZee Turner LtdNew Pay char16Zee Business NewsZee Turner LtdNew Pay char17Channel [V] InternationalStar India P LtdNew Pay char18UDAYA TVSun NetworkFTA to Pay20Udaya NewsSun NetworkFTA to Pay21MTVSet Discovery P LtdFTA to Pay22NDTV ProfitSet Discovery P LtdNew Pay Char23NDTV 24X7Set Discovery P LtdFTA to Pay24ZEE SPORTSZEE Turner LtdNew pay Char25SAB TVSet Discovery P LtdFTA to Pay26Adithya Music \$ M/s Channel PlusNew Pay Char27Teja News \$ M/s Channel PlusNew Pay Char28ETV \$ Ms Ushodaya Enterprises LimitedFTA to Pay29ETV 2 \$ Ms Ushodaya Enterprises LimitedFTA to Pay30Times Now \$ M/s Dan Television Private LimitedFTA to Pay31DAN CinemaM/s Dan Television Private LimitedFTA to Pay32DAN MusicM/s Dan Television Private LimitedFTA to Pay	
Disney Channel Star India P Ltd New Pay char	
Tee Action (Action Cinema) Zee Turner Ltd New Pay char (Cinema)	
Cinema) Zee Premier (Premier Cinema) Zee Classic (Classic Cinema) Zee Classic (Classic Cinema) Zee Select (MX) Zee Turner Ltd New Pay chart Cinema) 14 Zee Select (MX) Zee Turner Ltd New Pay chart Cinema New Pay chart Channel [V] Channel [V] Channel [V] Star India P Ltd New Pay chart New Pay chart Cinema New Pay chart Channel [V] Ushe TV Sun Network Sun Network FTA to Pay 20 Udaya News Sun Network FTA to Pay 21 MTV Set Discovery P Ltd PTA to Pay 22 NDTV Profit Set Discovery P Ltd New Pay Chart Chart Cinema New Pay Chart Chart Cinema New Pay Chart Chart Cinema New Pay Chart Chart Chart Cinema New Pay Chart	
Zee Premier (Premier Cinema) Zee Turner Ltd New Pay char (Premier Cinema)	
Ceremier Cinema C	nnel
Zee Classic (Classic Cinema) Zee Turner Ltd New Pay char Cinema)	
Cinema) 14 Zee Select (MX) Zee Turner Ltd New Pay char 15 Awaaz Zee Turner Ltd New Pay char 16 Zee Business News Zee Turner Ltd New Pay char 17 Channel [V] Star India P Ltd New Pay char 18 UDAYA TV Sun Network FTA to Pay 19 Ushe TV Sun Network FTA to Pay 20 Udaya News Sun Network FTA to Pay 21 MTV Set Discovery P Ltd FTA to Pay 22 NDTV Profit Set Discovery P Ltd New Pay Char 23 NDTV 24X7 Set Discovery P Ltd FTA to Pay 24 ZEE SPORTS ZEE Turner Ltd New pay Char 25 SAB TV Set Discovery P Ltd FTA to Pay 26 Adithya Music \$ M/s Channel Plus New Pay Char 27 Teja News \$ M/s Channel Plus New Pay Char 28 ETV \$ Ms Ushodaya Enterprises Limited FTA to Pay 29 ETV 2 \$ Ms Ushodaya Enterprises Limited FTA to Pay 30 Times Now \$ M/s Times Global Broadcasting New pay char Company Ltd 31 DAN Cinema M/s Dan Television Private Limited FTA to Pay 33 DAN Tamil OZHI M/s Dan Television Private Limited FTA to Pay 34 EURO News M/s Dan Television Private Limited FTA to Pay 35 ETA to Pay 36 FTA to Pay 37 Dan Television Private Limited FTA to Pay 38 DAN Tamil OZHI M/s Dan Television Private Limited FTA to Pay 39 ETR to Pay 30 FTA to Pay 31 DAN Tamil OZHI M/s Dan Television Private Limited FTA to Pay 34 EURO News M/s Dan Television Private Limited FTA to Pay	nnel
15AwaazZee Turner LtdNew Pay char16Zee Business NewsZee Turner LtdNew Pay char17Channel [V] InternationalStar India P LtdNew Pay char18UDAYA TVSun NetworkFTA to Pay19Ushe TVSun NetworkFTA to Pay20Udaya NewsSun NetworkFTA to Pay21MTVSet Discovery P LtdFTA to Pay22NDTV ProfitSet Discovery P LtdNew Pay Char23NDTV 24X7Set Discovery P LtdFTA to Pay24ZEE SPORTSZEE Turner LtdNew pay Char25SAB TVSet Discovery P LtdFTA to Pay26Adithya Music \$M/s Channel PlusNew Pay Char27Teja News \$M/s Channel PlusNew Pay Char28ETV \$Ms Ushodaya Enterprises LimitedFTA to Pay29ETV 2 \$Ms Ushodaya Enterprises LimitedFTA to Pay30Times Now \$M/s Times Global Broadcasting Company LtdNew pay char31DAN CinemaM/s Dan Television Private LimitedFTA to Pay32DAN MusicM/s Dan Television Private LimitedFTA to Pay33DAN Tamil OZHIM/s Dan Television Private LimitedFTA to Pay34EURO NewsM/s Dan Television Private LimitedFTA to Pay	
15AwaazZee Turner LtdNew Pay char16Zee Business NewsZee Turner LtdNew Pay char17Channel [V] InternationalStar India P LtdNew Pay char18UDAYA TVSun NetworkFTA to Pay19Ushe TVSun NetworkFTA to Pay20Udaya NewsSun NetworkFTA to Pay21MTVSet Discovery P LtdFTA to Pay22NDTV ProfitSet Discovery P LtdNew Pay Char23NDTV 24X7Set Discovery P LtdFTA to Pay24ZEE SPORTSZEE Turner LtdNew pay Char25SAB TVSet Discovery P LtdFTA to Pay26Adithya Music \$M/s Channel PlusNew Pay Char27Teja News \$M/s Channel PlusNew Pay Char28ETV \$Ms Ushodaya Enterprises LimitedFTA to Pay29ETV 2 \$Ms Ushodaya Enterprises LimitedFTA to Pay30Times Now \$M/s Times Global Broadcasting Company LtdNew pay char31DAN CinemaM/s Dan Television Private LimitedFTA to Pay32DAN MusicM/s Dan Television Private LimitedFTA to Pay33DAN Tamil OZHIM/s Dan Television Private LimitedFTA to Pay34EURO NewsM/s Dan Television Private LimitedFTA to Pay	nnel
Channel [V]	
Channel [V]	nnel
International 18 UDAYA TV Sun Network 19 Ushe TV Sun Network 20 Udaya News 21 MTV Set Discovery P Ltd 22 NDTV Profit 23 Set Discovery P Ltd 24 ZEE SPORTS 25 SAB TV 26 Adithya Music \$ M/s Channel Plus 27 Teja News \$ M/s Channel Plus 28 ETV \$ Ms Ushodaya Enterprises Limited 29 ETV 2 \$ Ms Ushodaya Enterprises Limited 30 Times Now \$ M/s Times Global Broadcasting 31 DAN Cinema 32 DAN Music 33 DAN Tamil OZHI 34 EURO News M/s Dan Television Private Limited MFTA to Pay M/s Dan Television Private Limited MFTA to Pay M/s Dan Television Private Limited FTA to Pay M/s Dan Television Private Limited TA to Pay TA to Pay M/s Dan Television Private Limited TA to Pay TA to Pay M/s Dan Television Private Limited TA to Pay TA to Pay TA to Pay The Day The	
18UDAYA TVSun NetworkFTA to Pay19Ushe TVSun NetworkFTA to Pay20Udaya NewsSun NetworkFTA to Pay21MTVSet Discovery P LtdFTA to Pay22NDTV ProfitSet Discovery P LtdNew Pay Char23NDTV 24X7Set Discovery P LtdFTA to Pay24ZEE SPORTSZEE Turner LtdNew pay Char25SAB TVSet Discovery P LtdFTA to Pay26Adithya Music \$M/s Channel PlusNew Pay Char27Teja News \$M/s Channel PlusNew Pay Char28ETV \$Ms Ushodaya Enterprises LimitedFTA to Pay29ETV 2 \$Ms Ushodaya Enterprises LimitedFTA to Pay30Times Now \$M/s Times Global Broadcasting Company LtdNew pay char31DAN CinemaM/s Dan Television Private LimitedFTA to Pay32DAN MusicM/s Dan Television Private LimitedFTA to Pay33DAN Tamil OZHIM/s Dan Television Private LimitedFTA to Pay34EURO NewsM/s Dan Television Private LimitedFTA to Pay	
19Ushe TVSun NetworkFTA to Pay20Udaya NewsSun NetworkFTA to Pay21MTVSet Discovery P LtdFTA to Pay22NDTV ProfitSet Discovery P LtdNew Pay Char23NDTV 24X7Set Discovery P LtdFTA to Pay24ZEE SPORTSZEE Turner LtdNew pay Char25SAB TVSet Discovery P LtdFTA to Pay26Adithya Music \$M/s Channel PlusNew Pay Char27Teja News \$M/s Channel PlusNew Pay Char28ETV \$Ms Ushodaya Enterprises LimitedFTA to Pay30Times Now \$M/s Times Global Broadcasting Company LtdNew pay char31DAN CinemaM/s Dan Television Private LimitedFTA to Pay32DAN MusicM/s Dan Television Private LimitedFTA to Pay33DAN Tamil OZHIM/s Dan Television Private LimitedFTA to Pay34EURO NewsM/s Dan Television Private LimitedFTA to Pay	
21MTVSet Discovery P LtdFTA to Pay22NDTV ProfitSet Discovery P LtdNew Pay Char23NDTV 24X7Set Discovery P LtdFTA to Pay24ZEE SPORTSZEE Turner LtdNew pay Char25SAB TVSet Discovery P LtdFTA to Pay26Adithya Music \$M/s Channel PlusNew Pay Char27Teja News \$M/s Channel PlusNew Pay Char28ETV \$Ms Ushodaya Enterprises LimitedFTA to Pay29ETV 2 \$Ms Ushodaya Enterprises LimitedFTA to Pay30Times Now \$M/s Times Global Broadcasting Company LtdNew pay char31DAN CinemaM/s Dan Television Private LimitedFTA to Pay32DAN MusicM/s Dan Television Private LimitedFTA to Pay33DAN Tamil OZHIM/s Dan Television Private LimitedFTA to Pay34EURO NewsM/s Dan Television Private LimitedFTA to Pay	
21MTVSet Discovery P LtdFTA to Pay22NDTV ProfitSet Discovery P LtdNew Pay Char23NDTV 24X7Set Discovery P LtdFTA to Pay24ZEE SPORTSZEE Turner LtdNew pay Char25SAB TVSet Discovery P LtdFTA to Pay26Adithya Music \$M/s Channel PlusNew Pay Char27Teja News \$M/s Channel PlusNew Pay Char28ETV \$Ms Ushodaya Enterprises LimitedFTA to Pay29ETV 2 \$Ms Ushodaya Enterprises LimitedFTA to Pay30Times Now \$M/s Times Global Broadcasting Company LtdNew pay char31DAN CinemaM/s Dan Television Private LimitedFTA to Pay32DAN MusicM/s Dan Television Private LimitedFTA to Pay33DAN Tamil OZHIM/s Dan Television Private LimitedFTA to Pay34EURO NewsM/s Dan Television Private LimitedFTA to Pay	
22NDTV ProfitSet Discovery P LtdNew Pay Char23NDTV 24X7Set Discovery P LtdFTA to Pay24ZEE SPORTSZEE Turner LtdNew pay Char25SAB TVSet Discovery P LtdFTA to Pay26Adithya Music \$M/s Channel PlusNew Pay Char27Teja News \$M/s Channel PlusNew Pay Char28ETV \$Ms Ushodaya Enterprises LimitedFTA to Pay29ETV 2 \$Ms Ushodaya Enterprises LimitedFTA to Pay30Times Now \$M/s Times Global Broadcasting Company LtdNew pay char31DAN CinemaM/s Dan Television Private LimitedFTA to Pay32DAN MusicM/s Dan Television Private LimitedFTA to Pay33DAN Tamil OZHIM/s Dan Television Private LimitedFTA to Pay34EURO NewsM/s Dan Television Private LimitedFTA to Pay	
23NDTV 24X7Set Discovery P LtdFTA to Pay24ZEE SPORTSZEE Turner LtdNew pay Char25SAB TVSet Discovery P LtdFTA to Pay26Adithya Music \$M/s Channel PlusNew Pay Char27Teja News \$M/s Channel PlusNew Pay Char28ETV \$Ms Ushodaya Enterprises LimitedFTA to Pay29ETV 2 \$Ms Ushodaya Enterprises LimitedFTA to Pay30Times Now \$M/s Times Global Broadcasting Company LtdNew pay char31DAN CinemaM/s Dan Television Private LimitedFTA to Pay32DAN MusicM/s Dan Television Private LimitedFTA to Pay33DAN Tamil OZHIM/s Dan Television Private LimitedFTA to Pay34EURO NewsM/s Dan Television Private LimitedFTA to Pay	nnel
24ZEE SPORTSZEE Turner LtdNew pay Char25SAB TVSet Discovery P LtdFTA to Pay26Adithya Music \$M/s Channel PlusNew Pay Char27Teja News \$M/s Channel PlusNew Pay Char28ETV \$Ms Ushodaya Enterprises LimitedFTA to Pay29ETV 2 \$Ms Ushodaya Enterprises LimitedFTA to Pay30Times Now \$M/s Times Global Broadcasting Company LtdNew pay char31DAN CinemaM/s Dan Television Private LimitedFTA to Pay32DAN MusicM/s Dan Television Private LimitedFTA to Pay33DAN Tamil OZHIM/s Dan Television Private LimitedFTA to Pay34EURO NewsM/s Dan Television Private LimitedFTA to Pay	
25 SAB TV 26 Adithya Music \$ M/s Channel Plus 27 Teja News \$ M/s Channel Plus 28 ETV \$ Ms Ushodaya Enterprises Limited 30 Times Now \$ M/s Times Global Broadcasting Company Ltd 31 DAN Cinema 32 DAN Music 33 DAN Tamil OZHI 34 EURO News M/s Dan Television Private Limited FTA to Pay M/s Dan Television Private Limited FTA to Pay M/s Dan Television Private Limited FTA to Pay FTA to Pay M/s Dan Television Private Limited FTA to Pay	nnel
26Adithya Music \$M/s Channel PlusNew Pay Channel Plus27Teja News \$M/s Channel PlusNew Pay Channel Plus28ETV \$Ms Ushodaya Enterprises LimitedFTA to Pay29ETV 2 \$Ms Ushodaya Enterprises LimitedFTA to Pay30Times Now \$M/s Times Global Broadcasting Company LtdNew pay channel Plus31DAN CinemaM/s Dan Television Private LimitedFTA to Pay32DAN MusicM/s Dan Television Private LimitedFTA to Pay33DAN Tamil OZHIM/s Dan Television Private LimitedFTA to Pay34EURO NewsM/s Dan Television Private LimitedFTA to Pay	
27Teja News \$M/s Channel PlusNew Pay Char28ETV \$Ms Ushodaya Enterprises LimitedFTA to Pay29ETV 2 \$Ms Ushodaya Enterprises LimitedFTA to Pay30Times Now \$M/s Times Global Broadcasting Company LtdNew pay char31DAN CinemaM/s Dan Television Private LimitedFTA to Pay32DAN MusicM/s Dan Television Private LimitedFTA to Pay33DAN Tamil OZHIM/s Dan Television Private LimitedFTA to Pay34EURO NewsM/s Dan Television Private LimitedFTA to Pay	nnel
28 ETV \$ Ms Ushodaya Enterprises Limited FTA to Pay 29 ETV 2 \$ Ms Ushodaya Enterprises Limited FTA to Pay 30 Times Now \$ M/s Times Global Broadcasting New pay char Company Ltd 31 DAN Cinema M/s Dan Television Private Limited FTA to Pay 32 DAN Music M/s Dan Television Private Limited FTA to Pay 33 DAN Tamil OZHI M/s Dan Television Private Limited FTA to Pay 34 EURO News M/s Dan Television Private Limited FTA to Pay	
29ETV 2 \$Ms Ushodaya Enterprises LimitedFTA to Pay30Times Now \$M/s Times Global Broadcasting Company LtdNew pay char31DAN CinemaM/s Dan Television Private LimitedFTA to Pay32DAN MusicM/s Dan Television Private LimitedFTA to Pay33DAN Tamil OZHIM/s Dan Television Private LimitedFTA to Pay34EURO NewsM/s Dan Television Private LimitedFTA to Pay	
Times Now \$ M/s Times Global Broadcasting Company Ltd 31 DAN Cinema M/s Dan Television Private Limited FTA to Pay 32 DAN Music M/s Dan Television Private Limited FTA to Pay 33 DAN Tamil OZHI M/s Dan Television Private Limited FTA to Pay 34 EURO News M/s Dan Television Private Limited FTA to Pay	
Company Ltd 31 DAN Cinema M/s Dan Television Private Limited FTA to Pay 32 DAN Music M/s Dan Television Private Limited FTA to Pay 33 DAN Tamil OZHI M/s Dan Television Private Limited FTA to Pay 34 EURO News M/s Dan Television Private Limited FTA to Pay	nnel
31DAN CinemaM/s Dan Television Private LimitedFTA to Pay32DAN MusicM/s Dan Television Private LimitedFTA to Pay33DAN Tamil OZHIM/s Dan Television Private LimitedFTA to Pay34EURO NewsM/s Dan Television Private LimitedFTA to Pay	
32DAN MusicM/s Dan Television Private LimitedFTA to Pay33DAN Tamil OZHIM/s Dan Television Private LimitedFTA to Pay34EURO NewsM/s Dan Television Private LimitedFTA to Pay	
33DAN Tamil OZHIM/s Dan Television Private LimitedFTA to Pay34EURO NewsM/s Dan Television Private LimitedFTA to Pay	
34 EURO News M/s Dan Television Private Limited FTA to Pay	
, ,	
36 SET PIX M/s Set Discovery Private Limited Pay Channel	
37 BBC World M/s BBC Worldwide India Private FTA to Pay	
Limited	
38 Zee Kanada M/s Zee Turner Limited FTA to Pay CI	hannel
39 Zee Telegue M/s Zee Turner Limited FTA to Pay CI	
40 Play TV M/s Zee Turner Limited FTA to Pay Cl	

		T	
41	ETC Punjabi	M/s Zee Turner Limited	FTA to Pay Channel
42	ETC	M/s Zee Turner Limited	FTA to Pay Channel
43	Zee Music	M/s Zee Turner Limited	FTA to Pay Channel
44	Zee Jagran	M/s Zee Turner Limited	FTA to Pay Channel
45	Zee Smile	M/s Zee Turner Limited	FTA to Pay Channel
46	24 Ghante	M/s Zee Turner Limited	FTA to Pay Channel
47	Sahara One	M/s Sahara India TV Network	FTA to Pay Channel
48	Filmy	M/s Sahara India TV Network	FTA to Pay Channel
50	CNN IBN	M/s Global Broadcast News	FTA to Pay Channel
		Limited	
49	NEO Sports	M/s Nimbus Sports	New Pay Channel
		Broadcast Private Limited	
51	NEO Sports Plus	M/s Nimbus Sports	New Pay Channel
		Broadcast Private Limited	
52	SUN TV	M/s Sun TV Limited	FTA to Pay Channel
53	Udaya Movies	M/s Udaya TV Private Limited	FTA to Pay Channel
54	Udaya Vathegalu	M/s Udaya TV Private Limited	FTA to Pay Channel
55	Gemini Music	M/s Gemini TV Private Limited	FTA to Pay Channel
56	Gemini News	M/s Gemini TV Private Limited	FTA to Pay Channel
57	Gemini Cable	M/s Gemini TV Private Limited	FTA to Pay Channel
	Vision		
58	ETV-Kanada	M/s Ushodaya Enterprises Ltd	FTA to Pay Channel
59	ETV-Oriya	M/s Ushodaya Enterprises Ltd	FTA to Pay Channel
60	ETV-Bangla	M/s Ushodaya Enterprises Ltd	FTA to Pay Channel

Note:- 1. The distribution of Nick, Ten Sports and HBO changed hands and were pay channels as on 26.12.03.

- 2 In respect of S.No's 11-14, the names in brackets are the new names
- 3 \$ Not as Pay channels in Chennai

Total Advertisement Revenue

	Quarter ending 30 September, 2006	Quarter ending 31 st December, 2006
No of service providers Reported	8	18
No of Radio Stations Reported for	29	55
Revenue from Advertisements / Air Time Sale (Rs Crores)	78.9	97.34

Source: FM Radio Service Providers

No. of Applications / Letters of Intent / Licenses Issued in respect of Community Radio

	Up to 30.09.2006	up to 31.12.2006
Total No. of Applications Received	100	101
No of Licenses issued	34	37
No of Stations Operational	19	20

Source: Ministry of Information & Broadcasting

Number of Applications received / Letters of Intent issued / Licenses Issued in respect of DTH Service Provider

	Up to 30.09.2006	Up to 31.12.2006
Total No. of Applications Received	6	7
No of Licenses issued	3	3
No of Letters of Intent Issued	1	1
No of Applications rejected	1	2
No of Applications under consideration	1	1

Source: Ministry of Information & Broadcasting

 ${\bf Annex~1.1}$ Details of Wireline Service Licenses issued to private operators

Service Provider	Service Area	DoT. Letter. Reference No.	License No.	Date
Bharti	ΜР		17-12/95-BS-II	28.02.1997
		10-10-2003-BS-II / Vol-II	17-15/95-	07.11.1997
HFCL	Punjab		BSII/Punjab	
Tata	Maharashtra including Mumbai	10-10-2003-BS-II	17-11/95-BS-II	30.09.1997
Tata	Mumbai	10-10-2003-BS-II / Vol-II	17 16/05 BS	04.03.1998
Shyam	Rajasthan	,	II/Rajasthan	
Tata	A P		17-1/95-BS- II/Andra Pradesh	04.11.1997
Tata	TN	10-10-2003-BS-II	18-61/2001-BS-II	31.08.2001
Tata	Karnataka	10-10-2003-BS-II	18-59/2001-BS-II	31.08.2001
		10-10-2003-BS-II	18-57/2001-BS-	31.08.2001
Tata	Delhi		II/Delhi	
Tata	Gujarat	10-10-2003-BS-II	18-58/2001- BS-II	31.08.2001
Reliance	Bihar	10-10-2003-BS-II / Vol-II	18-113/2001-BS-II	20.07.2001
Reliance	Delhi	10-10-2003-BS-II / Vol-II	18-32/2001-BS-II	20.07.2001
Reliance	Gujarat	10-10-2003-BS-II / Vol-II	17-6/95-BS-II	18.03.1997
Reliance	Haryana	10-10-2003-BS-II / Vol-II	18-30/2001-BS-II	20.07.2001
Reliance	HP	10-10-2003-BS-II / Vol-II	18-116/2001-BS-II	20.07.2001
Reliance	Karnataka	10-10-2003-BS-II / Vol-II	18-35/2001-BS-II	20.07.2001
Reliance	Kerala	10-10-2003-BS-II / Vol-II	18-38/2001-BS-II	20.07.2001
Reliance	MP	10-10-2003-BS-II / Vol-II	18-32/2001-BS-II	20.07.2001
Reliance	Maharashtra	10-10-2003-BS-II / Vol-II	18-36/2001-BS-II	20.07.2001
Reliance	Orissa	10-10-2003-BS-II / Vol-II	18-112/2001-BS-II	20.07.2001
Reliance	Punjab	10-10-2003-BS-II / Vol-II	18-31/2001-BS-II	20.07.2001
Reliance	Rajasthan	10-10-2003-BS-II / Vol-II	18-115/2001-BS-II	20.07.2001
Reliance	Tamil Nadu	10-10-2003-BS-II / Vol-II	18-29/2001-BS-II	20.07.2001
Reliance	UP(East)	10-10-2003-BS-II / Vol-II	18-34/2001-BS-II	20.07.2001
Reliance	UP(West)	10-10-2003-BS-II / Vol-II	18-39/2001-BS-II	20.07.2001

Annex 2.1

List of Cellular, Wireline & Unified Access Service Providers

	Operators						
Circle							
	Cellular	Unified	Wireline				
	Hutch	Reliance Infocomm	MTNL				
Delhi	MTNL	Tata Teleservices					
	Idea Cellular	Bharti Airtel Ltd					
		Aircell Ltd.					
	BPL	Reliance Infocomm	MTNL				
	Hutch	Tata Teleservices					
Mumbai	MTNL	Bharti Airtel Ltd					
		Aircell Ltd.					
		Idea Cellular					
Chennai	Aircel	Reliance Infocomm	BSNL				
Jiiciiiai	BSNL	Tata Teleservices					
	Hutchison South	Bharti Airtel Ltd					
	Hutchison East	Reliance Infocomm	BSNL				
	BSNL	Tata Teleservices					
Kolkata	Reliable Internet						
	Services Ltd.	Bharti Airtel Ltd					
		Dishnet Wireless Ltd.					
Maharashtra	BPL (Hutch)	Reliance Infocomm	BSNL				
	Idea Cellular	Tata Teleservices					
	BSNL	Bharti Airtel Ltd					
		Aircell Ltd.					
	Fascel (Hutch)	Reliance Infocomm	BSNL				
Gujarat	Idea Cellular	Tata Teleservices					
adjarat	BSNL	Bharti Airtel Ltd					
		Aircell Ltd.					
Andhra	Idea Cellular	Reliance Infocomm	BSNL				
Pradesh	Hutchison South	Tata Teleservices					
radesir	BSNL	Bharti Airtel Ltd.					
		Aircell Ltd.					
	BSNL	Spice Communications					
	Hutch South	Reliance Infocomm	BSNL				
Karnataka		Tata Teleservices					
		Bharti Airtel Ltd.					
		Aircell Ltd.					
 Γamilnadu	BPL	Reliance Infocomm	BSNL				
Tamiinadu	Aircel	Tata Teleservices					
	BSNL	Bharti Airtel Ltd					
Kerala	Idea						
	Communications	Reliance Infocomm	BSNL				
	BPL (Hutch)	Tata Teleservices					

	DOMI	Dhonti Aintol I to	
	BSNL	Bharti Airtel Ltd	
	DOW	Dishnet Wireless Ltd.	DOM
	BSNL	Reliance Infocomm	BSNL
Punjab	Hutchinson South	HFCL Infocom	
		Tata Teleservices	
		Bharti Airtel Ltd.	
		Spice Communications	
		Dishnet Wireless Ltd.	
	Idea		
	Communications	Reliance Infocomm	BSNL
Haryana	ADIL (Hutch)	Tata Teleservices	
	BSNL	Bharti Airtel Ltd.	
Uttar		Dishnet Wireless Ltd.	
	Idea		
 	Communications	Reliance Infocomm	BSNL
Pradesh(W)	BSNL	Huchinson Essar South Ltd.	
l radeon(w)		Tata Teleservices	
		Bharti Airtel Ltd.	
		Dishnet Wireless Ltd.	
	ADIL (Hutch)	Reliance Infocomm	BSNL
Uttar	BSNL	Tata Teleservices	
Pradesh(E)	IDEA		
- 1 3 3 3 3 3 3 3 3 3 3 3 3 3 3 3 3 3 3	Telecommunications	Bharti Airtel Ltd.	
		Dishnet Wireless Ltd.	
	ADIL (Hutch)	Reliance Infocomm	BSNL
	Bharti Hexacom Ltd.	Tata Teleservices	
Rajasthan	BSNL	Shyam Telelink	
	IDEA		
	Telecommunications		
Madhya	Idea	Reliance Infocomm	BSNL
Pradesh	BSNL	Tata Teleservices	
	Reliance Telecom	Bharti Airtel Ltd.	
		Dishnet Wireless Ltd.	
117TD 9- A 9-NI	BSNL	Reliance Infocomm	BSNL
WB&A&N	Reliance Telecom	Tata Teleservices	
		Bharti Airtel Ltd.	
		Huchinson Essar South Ltd.	
		Dishnet Wireless Ltd.	
	BSNL	Reliance Infocomm	BSNL
	Reliance Telecom	Tata Teleservices	
Uimaaha1	IDEA		
Himachal Pradesh		Dishnet Wireless Ltd.	
i iaucsii		Bharti Airtel Ltd.	
		Essar Spacetel Pvt. Ltd.	
Bihar	BSNL	Reliance Infocomm	BSNL
ווומו	Reliance Telecom	Tata Teleservices	חווטעו
	Inchance refection	Tala Teleservices	

		Bharti Airtel Ltd.	
		Dishnet Wireless Ltd.	
		Essar Spacetel Pvt. Ltd.	
		Aditya Birla Telecom Ltd.	
	BSNL	Reliance Infocomm	BSNL
Orissa	Reliance Telecom	Tata Teleservices	
011554		Bharti Airtel Ltd.	
		Dishnet Wireless Ltd.	
		Essar Spacetel Pvt. Ltd.	
Assam	BSNL	Dishnet Wireless Ltd.	BSNL
	Reliance Telecom	Bharti Airtel Ltd.	
		Essar Spacetel Pvt. Ltd.	
	Reliance Telecom	Dishnet Wireless Ltd.	BSNL
North East	BSNL	Essar Spacetel Pvt. Ltd.	
	Bharti Hexacom Ltd.		
	BSNL	Dishnet Wireless Ltd.	BSNL
Jammu &		Bharti Airtel Ltd.	
Kashmir		Reliance Infocomm	
		Essar Spacetel Pvt. Ltd.	

Usage Pattern for GSM

Table a: MOU & SMS (per subscriber per month)

	Postpaid			Postpaid Prepaid				
	O/G	I/C	Total	O/G	O/G	I/C	Total	O/G
Circle	MOU	MOU	MOU	SMS	MOU	MOU	MOU	SMS
Circle A	528	586	1114	62	156	201	358	63
Circle B	449	477	925	47	183	197	380	30
Circle C	496	538	1034	82	159	203	361	19
Metro	395	443	837	54	143	210	353	61
All India	463	509	972	58	164	201	365	46

Table b: BLENDED [Postpaid + Prepaid]

Circle	O/G MOU	I/C MOU	Total MOU	O/G SMS
Circle A	209	256	465	63
Circle B	210	225	435	32
Circle C	206	249	455	27
Metro	203	265	468	60
All India	208	246	454	48

Table c: Composition of outgoing minutes of use

	Local	NLD	
Circle	(Intra-circle)	(Inter-circle)	ILD
Circle A	89.78%	9.74%	0.48%
Circle B	88.63%	10.84%	0.53%
Circle C	85.57%	14.25%	0.18%
Metro	77.46%	21.59%	0.95%
All India	86.59%	12.85%	0.56%

Table d: Composition of outgoing Local (Intra-circle) minutes of use

			To On network
Circle	To Fixed	To Mobile	(Mobile)
Circle A	10%	90%	51%
Circle B	13%	87%	55%
Circle C	12%	88%	65%
Metro	10%	90%	45%
All India	11%	89%	53%

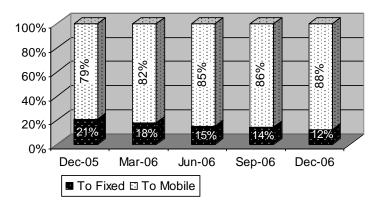
Table e: Composition of outgoing NLD (Inter-Circle) minutes of use

Circle	To Fixed	To Mobile
Circle A	19%	81%
Circle B	19%	81%
Circle C	21%	79%
Metro	19%	81%
All India	19%	81%

Table f: Composition of Total outgoing minutes of use (excl. ILD)

Circle	To Fixed	To Mobile
Circle A	11%	89%
Circle B	13%	87%
Circle C	13%	87%
Metro	12%	88%
All India	12%	88%

Chart: Trend in composition of total outgoing MOUs (excl. ILD)



<u>Usage Pattern - CDMA</u>

Table a: MOU & SMS (per subscriber per month)

Circle	Postpaid			Prepaid				
	O/G MOU	I/C MOU	Total MOU	O/G SMS	O/G MOU	I/C MOU	Total MOU	O/G SMS
						1		
Circle A	492	391	883	23	139	214	353	23
Circle B	557	369	926	11	182	193	375	14
Circle C	613	445	1058	8	222	235	457	9
Metro	478	340	818	19	138	187	325	22
All India	507	368	875	18	159	202	361	19

<u>Table b: BLENDED [Postpaid + Prepaid]</u>

	Blended			
Circle	O/G MOU	I/C MOU	Total MOU	O/G SMS
Circle A	184	236	420	23
Circle B	217	209	426	13
Circle C	240	244	484	9
Metro	197	214	411	21
All India	202	222	424	19

Table c: Composition of outgoing minutes of use

	Local	NLD	
Circle	(Intra-circle)	(Inter-Circle)	ILD
Circle A	88.2%	11.6%	0.2%
Circle B	87.7%	12.2%	0.1%
Circle C	86.1%	13.8%	0.1%
Metro	82.2%	17.6%	0.2%
All India	86.4%	13.4%	0.2%

Table d: Outgoing MOUs per subscriber per month

	Local	NLD	
Circle	(Intra-circle)	(Inter-Circle)	ILD
Circle A	162	21	0.28
Circle B	190	26	0.32
Circle C	207	33	0.17
Metro	162	35	0.39
All India	174	27	0.31

Table e: Composition of outgoing Local (Intra-circle) minutes of use

Circle	To Fixed	To Mobile	To Own Network (Mobile)
Circle A	9%	91%	57%
Circle B	8%	92%	67%
Circle C	7%	93%	63%
Metro	10%	90%	62%
All India	9%	91%	63%

Table f: Composition of Outgoing NLD (Inter-Circle) minutes of use

Circle	To Fixed	To Mobile
Circle A	22%	78%
Circle B	9%	91%
Circle C	11%	89%
Metro	11%	89%
All India	14%	86%

Table g: Composition of Total outgoing minutes of use (excl. ILD)

Circle	To Fixed	To Mobile
Circle A	12%	88%
Circle B	9%	91%
Circle C	9%	91%
Metro	11%	89%
All India	10%	90%

Annex 2.4

Average Subscriber Outgo (Rental + Call Charges) Per Minute (Rs. Per Minute)

I GSM

Table a: Average Subscriber Outgo Per Minute

[Rs. Per min]

	Postpaid	Prepaid	Blended
Circle A	1.01	1.32	1.21
Circle B	0.96	1.20	1.15
Circle C	1.04	1.60	1.41
Metros	1.38	1.55	1.47
All India	1.10	1.33	1.26

^{*} Outgo includes both Rental and call charges

II CDMA

Table b: Average Subscriber Outgo Per Minute

Category	Prepaid	Postpaid	Blended
Category - A	0.83	0.88	0.85
Category - B	0.72	0.76	0.73
Category - C	0.74	0.83	0.75
Metro	1.08	1.15	1.11
All India	0.83	0.93	0.86

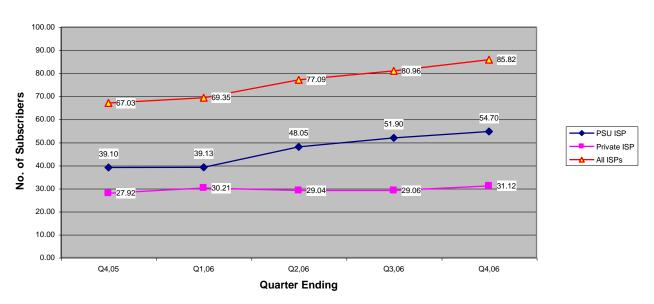
Note: Reliance (J&K) data has not been included, as there is data gaps and inconsistencies.

^{*} Outgo includes both Rental and call charges

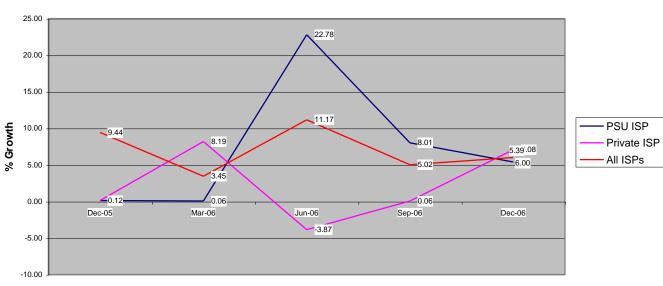
Annex 3.1

Growth Pattern of Internet Subscribers

Growth Trends



Growth Trends-II



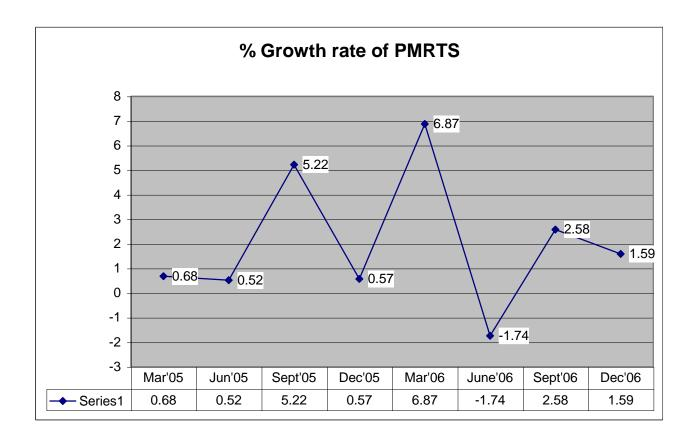
Quarter Ending

List of Internet Telephony Service Providers

S. No.	Name of ISP
1	Apna Telelink Ltd.
2	Asianet Satellite Communications Ltd.
3	Bharti Airtel Ltd. (Bharti Televentures Ltd.)
4	Broadband Pacenet (I) Pvt. Ltd.
5	City Online Services Ltd.
6	CJ Online Pvt. Ltd.
7	Data Infosys Ltd.
8	Digital2Virtual ISP Pvt. Ltd.
9	DIL Internet Ltd.
10	Dishnet Wireless Ltd.
11	Estel Communications Pvt. Ltd.
12	HCL Infinet Ltd.
13	Icenet.net Limited
14	In2cable (I) Ltd.
15	Mahanagar Telephone Nigam Ltd.
16	NetMagic Solutions(P) Ltd.
17	Nettlinx Ltd.
18	Opto Network Pvt. Ltd.
19	PBC Ventures Ltd.
20	Pioneer Online Pvt. Ltd.
21	Sify Ltd.
22	Southern Online Bio Technologies Ltd.
23	Swastik Netvisiion Telecom P.Ltd
24	Trak Online Net India Pvt.Ltd
25	Trikon Electronics Pvt. Ltd.
26	Videsh Sanchar Nigam Ltd.
27	YOU Telecom India Pvt. Ltd.

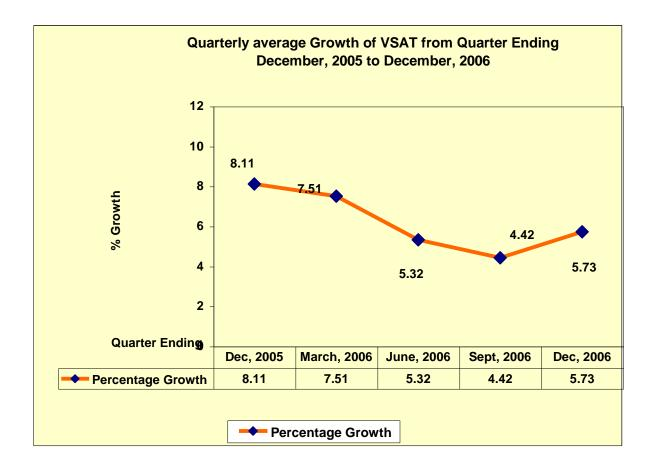
Annex 4.1

Growth Rate of PMRTS subscribers



Annex 4.2

Growth Rate of VSAT Subscribers



Annex 5.1

Quality of Service (QOS) Performance for Basic Services

			New connections after registration of demand	incidences per) sub/month)	repaired by next vorking day		Time to Repair (MTTR)	Grade of service (calls per thousand)	completion rate in local network	Metering & billing credibility- % of bills disputed	taken for refund of sits after closoures	Shifts	Closur es	Additio nal facility	Response	Assist	ance	omer for
S. No	Service Area	Service Provider	New corregistr	Fault i	Fault w	Rent F	Mean		Call co lo	Met	Time take deposits	95%	of requ	ıests	%age of answe (electron	ered	answe operate	ered by or (voice oice)
			100% in < 7days	<5	>90%	For faults pending > 3 days to >15 days	<8 hrs	a) Junction between local exchange (2/1000)	>55%	<0.1%,	100% within 60 days	< 3 days	< 24 hours		Within 20 sec = 80%	within 40 sec = 95%	Within 60 sec = 80%	within 90 sec = 95%
		BSNL	91.47	6.50	87.00	0	14.50	NA	57.00%	0.02	100.00	80.00	66.00	58.00	100.00	100.00	NA	NA
	ANDRA	RELIANCE	64.61	3.05	100.00	7	4.61	10.4800	37.69%	0.08	100.00	100.00	97.33	98.37	100.00	100.00	92.50	95.00
1	PRADESH	BHARTI	89.80	5.46	94.17	27	2.86	0.0000	47.00%	0.03	26.67	34.14	0.00	93.54	NA	NA	97.67	98.33
		ТАТА	89.00	4.50	70.91	1619	10.70	0.0030	46.39%	0.20	100.00	98.91	100.0	91.35	100.00	100.00	65.00	73.00
		BSNL	NA	NA	NA	NA	NA	NA	NA	NA	NA	NA	NA	NA	NA	NA	NA	NA
2	BIHAR	ТАТА	Nil	0.00	Nil	0	NA	NA	NA	0.00	100.00	Nil	Nil	Nil	95.00	95.00	84.00	84.00
		RELIANCE	0.00	0.00	NA	NA	NA	0.0100	24.78%	Nil	100.00	Nil	Nil	100.00	100.00	100.00	92.50	95.20
		MTNL	99.60	11.72	94.06	9230	8.53	0.0001	49.00%	0.06	100.00	93.20	81.42	60.56	97.60	100.00	86.60	99.05
2	DELIII	RELIANCE	18.49	0.59	100.00	4	4.32	0.0000	47.68%	0.06	100.00	96.43	96.87	96.88	100.00	100.00	95.50	95.50
3	DELHI	BHARTI	99.73	4.16	99.50	345	6.10	0.1000	53.52%	0.03	41.77	95.66	79.18	96.45	NA	NA	100.00	NA
		ТАТА	86.99	1.70	100.00	0	12.90	0.0000	50.68%	0.23	98.00	91.89	98.25	89.94	100.00	100.00	62.00	69.00
4	GU LA DAM	BSNL	95.59	5.80	95.00	128	9.60	NA	64.00%	0.04	100.00	83.00	97.00	98.00	100.00	100.00	100.00	100.00
4	GUJARAT	RELIANCE	59.25	3.31	100.00	36	5.22	0.2500	53.27%	0.09	100.00	98.46	97.96	98.23	100.00	100.00	92.50	95.50

]								100.0					
		BHARTI	100.00	6.69	93.58	30	3.40	0.0004	55.73%	0.16	76.00	66.67	100.0	62.85	NA	NA	69.00	79.00
		TATA	94.96	1.30	87.25	4	8.16	0.0000	50.43%	0.13	100.00	91.55	0	87.92	100.00	100.00	90.00	94.00
		BSNL(MP)	92.13	4.80	95.00	0	6.90	0.1000	68.00%	0.05	100.00	100.00	97.00	100.00	90.00	95.00	99.00	99.90
5	MP & CHATTISGAR	BSNL(Chattisg arh)	100.00	9.60	92.00	0	11.70	NA	65.00%	0.01	100.00	94.00	82.00	69.00	100.00	100.00	90.00	95.00
	H	RELIANCE	48.07	3.33	95.70	1	2.12	0.0800	49.66%	0.04	100.00	100.00	97.00	100.00	100.00	100.00	92.50	95.50
		BHARTI	93.65	4.81	95.76	450	8.30	0.1000	50.00%	0.02	3.86	52.45	100.0 0	99.32	NA	NA	79.00	100.00
		BSNL	80.60	7.40	90.00	26330	9.40	NA	54.00%	0.02	100.00	85.00	90.00	95.00	100.00	100.00	100.00	100.00
	MAHARASHT	RELIANCE	36.60	0.24	100.00	4	5.55	0.7800	41.25%	0.06	100.00	99.43	98.42	97.97	100.00	100.00	92.50	95.50
6	RA	BHARTI	61.29	3.46	88.46	42	6.10	0.0026	55.38%	0.22	87.36	70.11	100.0	73.31	NA	NA	69.44	78.85
		TATA	80.73	3.69	95.10	0	6.96	0.0020	59.00%	0.26	100.00	94.57	52.02	86.37	100.00	100.00	92.00	95.00
		BSNL	98.92	9.10	87.00	0	16.90	NA	61.00%	0.02	100.00	97.00	100.0	100.00	100.00	100.00	57.67	73.33
		RELIANCE	69.61	3.41	100.00	3	5.22	0.0300	50.25%	0.06	100.00	98.33	97.57	98.15	100.00	100.00	92.50	95.50
7	PUNJAB	BHARTI	92.95	4.50	88.54	NIL	4.09	0.0051	51.00%	0.06	55.89	86.99	91.13	84.41	NA	NA	87.82	92.66
		ТАТА	100.00	0.00	Nil	0	NA	NA	NA	0.00	NA	Nil	Nil	Nil	100.00	100.00	84.00	90.00
		HFCL	94.99	1.52	98.74	0	4.57	0.0002	55.49%	0.07	100.00	95.85	98.26	96.12	100.00	NA	86.00	98.00
		BSNL	82.01	7.70	89.00	218	9.40	NA	56.00%	0.02	100.00	94.00	98.00	88.00	100.00	100.00	100.00	100.00
8	RAJASTHAN	RELIANCE	47.88	3.33	100.00	0	5.59	0.0800	37.92%	0.00	100.00	Nil	92.39	98.57	100.00	100.00	92.50	95.50
	KAOASIIIAN	BHARTI	78.92	7.53	51.13	26	6.40	0.0035	50.00%	0.03	NA	8.82	84.62	73.54	NA	NA	88.00	93.00
		SHYAM	97.99	2.77	92.45	0	4.80	0.0010	NA	0.10	91.00	96.06	100.0	97.26	NA	NA	86.00	NA
		BSNL	100.00	3.30	95.00	0	6.10	NA	77.00%	0.02	100.00	100.00	100.0	99.00	99.78	99.78	97.47	98.04
9	TAMILNADU	RELIANCE	57.56	0.68	100.00	10	5.38	0.1100	33.33%	0.03	100.00	100.00	96.86	99.70	100.00	100.00	92.50	95.50
		BHARTI	94.74	2.37	99.89	5	5.29	0.0006	53.40%	0.01	94.68	89.12	83.85	98.63	99.72	99.84	90.49	93.11
		TATA	100.00	0.00	Nil	NA	NA	0.0000	60.65%	Nil	NA	Nil	Nil	Nil	100.00	100.00	94.00	97.00
10	HARYANA	BSNL	98.53	6.70	93.00	410	8.00	NA	72.00%	0.02	100.00	100.00	99.00	98.00	100.00	100.00	80.00	100.00
10	HAKIANA	RELIANCE	37.09	NA	NA	NA	NA	0.5000	45.01%	0.00	100.00	Nil	Nil	100.00	100.00	100.00	92.50	95.50

		TATA	0.00	0.00	Nil	0	NA	NA	NA	0.00	NA	Nil	Nil	Nil	100.00	100.00	84.00	90.00
		BHARTI	86.63	5.19	96.70	0	9.05	0.0000	52.00%	0.06	35.86	100.00	88.31	65.42	NA	NA	87.82	92.66
		BSNL	95.45	6.40	90.00	0	14.60	NA	56.00%	0.04	100.00	91.00	96.00	93.00	100.00	100.00	99.59	99.83
						-												
11	KARNATAKA	RELIANCE	21.17	0.49	100.00	0	4.21	0.1300	36.60%	0.05	100.00	71.08	97.51	98.01	100.00	100.00	92.50	95.50
		BHARTI	93.22	3.78	94.49	353	3.35	0.0464	59.00%	0.03	100.00	93.82	73.37 100.0	98.94	99.00	99.50	80.29	88.06
		TATA	90.14	1.80	100.00	0	7.00	0.0090	47.46%	0.10	100.00	76.70	0 100.0	95.94	100.00	100.00	93.00	96.00
12	A&N	BSNL	100.00	6.50	81.00	0	8.10	NA	39.00%	0.09	100.00	95.00	0	100.00	NA	NA	NA	NA
13	ASSAM	BSNL	38.73	7.70	89.00	90	14.70	NA	59.00%	0.06	100.00	NA	90.00	66.00	NA	NA	NA	NA
		BSNL	96.35	5.10	90.00	0	10.30	NA	73.00%	0.02	100.00	92.00	100.0	100.00	100.00	100.00	96.44	98.34
14	CHENNAI	RELIANCE	41.01	2.23	100.00	1	5.83	0.0400	52.73%	0.01	100.00	98.08	98.51	99.95	100.00	100.00	91.00	95.50
		BHARTI	93.90	5.78	99.34	179	8.29	0.0008	54.00%	0.02	95.67	80.00	94.01	98.07	99.72	99.84	90.49	93.11
		TATA	98.73	0.00	100.00	0	4.70	0.0030	46.39%	Nil	NA	Nil	Nil	Nil	100.00	100.00	94.00	97.00
15	H P	RELIANCE	0.00	NA	NA	NA	NA	1.4800	39.65%	0.00	100.00	Nil	Nil	Nil	100.00	100.00	92.50	95.00
		BSNL	98.55	9.50	93.00	1931	7.00	NA	64.00%	0.03	100.00	Nil	89.00	94.00	NA	NA	NA	NA
16	JHARKHAND	BSNL	99.03	6.30	89.00	90	14.20	NA	51.00%	0.14	100.00	95.00	96.00	98.00	NA	NA	NA	NA
17	J & K	BSNL	58.79	10.00	88.00	0	6.30	NA	51.00%	0.07	NA	Nil	100.0	99.00	NA	NA	NA	NA
		BSNL	95.56	7.80	88.00	781	13.50	NA	70.00%	0.02	100.00	79.00	99.00	97.00	100.00	100.00	86.67	100.00
18	KERALA	BHARTI	77.41	3.50	98.45	4	2.95	0.0010	56.00%	1.77	100.00	54.68	0.00	66.00	NA	NA	95.73	98.43
10	RERALA	TATA	100.00	0.00	Nil	0	NA	NA	NA	0.00	100.00	NIL	100.0	Nil	100.00	100.00	87.00	91.00
		RELIANCE	52.38	0.47	100.00	0	4.19	0.2400	59.53%	0.02	100.00	100.00	96.93	97.88	100.00	100.00	92.50	95.50
		BHARTI	78.41	4.83	81.14	321	11.23	0.0002	55.00%	1.10	NA	0.00	99.76	98.14	NA	NA	86.39	91.46
10		RELIANCE	57.40	1.10	100.00	22	5.22	0.0000	50.21%	0.08	100.00	98.36	97.66	98.35	100.00	100.00	92.50	95.50
19	KOLKATA	TATA	100.00	0.00	Nil	0	NA	NA	NA	0.00	100.00	Nil	100.0	100.00	94.00	94.00	86.00	86.00
		BSNL	99.42	4.20	92.00	3501	10.50	NA	54.00%	0.10	100.00	95.00	100.0	54.00	100.00	100.00	100.00	100.00
													100.0					
20	MUMBAI	TATA	75.12	3.70	98.71	0	7.08	0.0020	59.00%	0.78	NA	85.68	100.0	98.99	100.00	100.00	67.00	72.00
		BHARTI	91.09	2.88	92.40	51	3.30	0.0004	55.76%	0.30	97.49	80.70	0	92.03	NA	NA	71.32	80.63

		RELIANCE	16.83	0.85	100.00	4	4.84	0.0000	54.66%	0.07	100.00	97.26	96.93	98.31	100.00	100.00	92.50	95.50
		MTNL	62.42	8.97	82.66	207796	19.28	0.0002	56.49%	0.07	100.00	31.05	55.45		98.67	100.00	87.22	90.54
21	NE-I	BSNL	54.57	5.70	88.00	1876	30.40	NA	58.00%	0.05	100.00	63.00	77.00	93.00	NA	NA	NA	NA
22	NE-II	BSNL	96.88	4.20	90.00	1027	14.60	NA	61.00%	0.05	100.00	100.00	100.0	97.00	87.77	98.83	89.00	98.00
23	ODICCA	BSNL	81.05	5.60	92.00	440	8.00	NA	81.00%	0.09	100.00	98.00	NA	NA	NA	NA	NA	NA
23	ORISSA	RELIANCE	30.16	NA	NA	NA	NA	0.0040	45.30%	0.39	100.00	Nil	Nil	Nil	100.00	100.00	92.50	95.50
		BSNL	58.46	6.90	93.00	7683	7.10	NA	64.00%	0.04	100.00	96.00	95.00	98.00	100.00	100.00	91.00	92.33
24	UP-E	BHARTI	92.81	7.59	91.57	15	12.00	0.0186	44.86%	2.21	23.00	22.66	90.34	64.72	NA	NA	88.00	93.00
		RELIANCE	54.99	3.33	100.00	3	3.46	0.0000	44.60%	0.04	100.00	100.00	98.03	98.21	100.00	100.00	92.50	95.50
		BSNL	100.00	8.20	91.00	0	8.20	NA	61.00%	NA	100.00	100.00	99.00	96.00	100.00	100.00	91.00	92.33
25	UP-W	BHARTI	86.18	8.01	86.94	130	7.40	0.0016	48.00%	0.59	95.00	66.43	23.09	71.50	NA	NA	87.82	92.66
		RELIANCE	57.78	NA	NA	NA	NA	0.1400	41.66%	0.00	100.00	Nil	Nil	100.00	100.00	100.00	92.50	95.50
26	UTTRANCHA L	BSNL	90.71	7.90	94.00	2	7.20	NA	64.00%	0.04	100.00	96.00	97.00	98.00	31.00	81.00	88.33	100.00
27	WEST	BSNL	20.36	7.70	85.00	565	20.10	NA	66.00%	0.04	100.00	100.00	100.0 0	100.00	88.87	92.43	NA	NA
27	BENGAL	RELIANCE	34.35	NA	NA	NA	NA	1.2100	NA	0.00	100.00	Nil	Nil	100.00	100.00	100.00	92.50	95.50

Operator not meeting the prescribed benchmark

NA = Data not available

Annex 5.2

Quality of Service Performance for Cellular Mobile Services

											Para	ameters							
					(A)) Netwo	ork Per	forman	се				(B) Custome	help line	s	(C) E	Billing Cor	nplaints
		(i)	(ii)	(iii)				(iv)			(v)	(vi)		(i)			(i)	(ii)	(iii)
Sr. No	Service	lated down time of commu	Rate (within licensees own	Service Access Delay			Blocked	d Call Rat	te		Call Drop Rate	%age of connection s with good voice quality	Response	e time to the cu	stomer for as	sistance	Complaints per 100 bills issued	complaints	Period of all refunds/ payment due to customers from the date of resolution of complaints as in (ii) above
011110	Providers										Ben	chmarks							
		<24 hrs	>95%	upon number of paging attempts (Average of 100 calls =	(I) SE Channel Month - 1		ion <1%	. ,	CH Congest		<3%	>95%	(I) %age of calls answered (electronically) within 20 seconds = 80%,	(I) %age of calls answered (electronically) within 40 seconds = 95%	(I) %age of calls answered by operator (voice to voice); within 60 seconds = 80%,	(I) %age of calls answered by operator (voice to voice); within 90 seconds = 95%,	<0.1%	100%	<4 weeks
	'A' Circle			<15 sec)															
ı	Maharashtra																		
1	Hutch Essar	1.57	99.94%	14.05	0.77%	0.75%	0.75%	1.19%	1.30%	1.31%	1.20%	98.67%	100.00%	100.00%	100.00%	100.00%	0.047%	100.00%	15 days
	IDEA																		
2	Cellular	3.15	98.62%	9.41	0.57%	0.64%	0.60%	0.82%	0.98%	0.86%	1.30%	99.03%	99.13%	99.13%	81.00%	95.00%	0.245%	100.00%	30 days
3	BSNL	0.00	97.48%	8.24	0.70%	0.80%	0.70%	1.30%	1.30%	1.40%	1.43%	96.67%	100.00%	100.00%	99.78%	99.82%	0.022%	100.00%	30 days
4	Bharti Airtel Limited	22.20	99.16%	9.57	0.89%	0.37%	0.34%	0.97%	0.93%	0.84%	1.00%	95.89%	99.93%	99.98%	96.78%	98.78%	0.100%	100.00%	30 days
5	Reliance Comm	0.50	99.58%	4.09	0.00%	0.00%	0.00%	0.00%	0.00%	0.00%	0.91%	99.21%	99.50%	99.50%	86.90%	91.79%	0.080%	100.00%	30 days
6	Tata Teleservices	13.75	98.05%	13.00	0.00%	0.00%	0.00%	0.46%	0.00%	0.00%	0.56%	96.57%	100.00%	100.00%	92.00%	95.00%	0.300%	100.00%	n NA

ii	Gujarat																		
7	Hutch Essar	14.55	98.22%	9.66	0.19%	0.14%	0.11%	0.96%	0.90%	0.67%	1.02%	97.94%	100.00%	100.00%	87.49%	96.69%	0.082%	100.00%	15 days
	IDEA																		
8	Cellular	2.46	99.02%	13.32	0.94%	0.93%	0.94%	0.51%	0.62%	0.38%	1.80%	97.57%	82.00%	95.00%	85.00%	97.00%	0.052%	100.00%	30 days
9	BSNL	0.00	99.30%	2.30	0.60%	0.70%	0.50%	1.70%	1.70%	1.60%	0.99%	95.00%	100.00%	100.00%	81.00%	95.00%	0.070%	100.00%	30 days
	Bharti Airtel																		
10	Limited	0.00	95.33%	11.70	0.24%	0.22%	0.50%	0.15%	0.18%	0.23%	1.16%	98.51%	99.94%	99.98%	95.66%	98.19%	0.120%	100.00%	30 days
1	Reliance	0.40	00 5 40/	4.07	0.000/	0.000/	0.000/	0.000/	0.000/	0.000/	0.050/	00.450/	00.500/	00 500/	00.000/	04.700/	0.0700/	400.000/	00.1
11	Comm	0.49	99.54%	4.07	0.00%	0.00%	0.00%	0.00%	0.00%	0.00%	0.85%	99.15%	99.50%	99.50%	86.90%	91.79%	0.070%	100.00%	30 days
12	Tata Teleservices	7.14	98.74%	E 16	0.009/	0.000/	0.00%	0.000/	0.04%	0.04%	0 420/	97.69%	100.00%	100.00%	91.00%	98.00%	0.200%	100.00%	30 days
12	Andhara	7.14	90.74%	5.10	0.00%	0.00%	0.00%	0.02%	0.04%	0.04%	0.42%	97.09%	100.00%	100.00%	91.00%	90.00%	0.200%	100.00%	30 days
iii	Pradesh																		
	IDEA																		
13	Cellular	0.37	99.98%	7.00	0.23%	0.23%	0.23%	1.18%	1.18%	1.19%	0.62%	99.45%	100.00%	100.00%	80.30%	95.00%	0.040%	100.00%	30 days
	Bharti Airtel																		
14	Limited	22.35	97.50%	12.00	0.83%	0.71%	1.00%	1.17%	1.40%	1.56%	0.79%	99.27%	98.00%	99.00%	94.00%	95.00%	0.010%	100.00%	30 days
15	BSNL	12.32	97.60%	6.91	0.50%	0.20%	0.50%	2.50%	2.90%	2.50%	1.28%	98.43%	100.00%	100.00%	34.00%	40.00%	1.000%	100.00%	30 days
16	Hutch Essar	20.00	99.79%	9.00	0.29%	0.27%	0.18%	0.35%	0.20%	0.27%	1.53%	98.00%	100.00%	100.00%	96.73%	98.30%	0.051%	100.00%	30 days
	Reliance																		
17	Comm	0.41	99.58%	4.13	0.00%	0.00%	0.00%	0.00%	0.00%	0.00%	0.65%	99.88%	99.50%	99.50%	86.90%	91.79%	0.070%	100.00%	30 days
	Tata																		
18	Teleservices	2.53	98.26%	6.26	0.00%	0.00%	0.00%	0.18%	0.21%	0.21%	0.52%	96.02%	100.00%	100.00%	74.00%	81.00%	0.100%	100.00%	30 days
iv	Karnataka																		
	Bharti Airtel																		
19	Limited	11.80	98.74%	5.02	0.98%	0.81%	0.93%	1.25%	1.27%	1.25%	1.42%	96.20%	98.27%	98.28%	88.48%	91.90%	0.010%	100.00%	30 days
20	Spice Comm.	20.00	98.74%	0.40	NΙΔ	0.640/	0.64%	NIA	1.040/	1 210/	4 240/	00 4 40/	100.00%	100.00%	94.00%	99.81%	0.04.00/	100.000/	07 daya
20	1	20.09		8.40					1.94%	1.21%			+						07 days
21	BSNL	5.57	97.06%	4.69			0.80%		1.50%	1.60%		98.07%	99.69%	100.00%	66.67%	73.67%	0.050%	100.00%	07 days
22	Hutch Essar	22.61	98.31%	10.28	0.15%	U.14%	0.13%	1.6/%	1.68%	1.65%	1.63%	98.37%	100.00%	100.00%	96.67%	98.33%	0.042%	100.00%	15 days
23	Reliance Comm	0.49	99.41%	3.97	0.000/	0.000/	0.00%	0.000/	0.00%	0.00%	0 640/	99.00%	99.50%	99.50%	86.90%	91.79%	0.070%	100.00%	30 days
24	Tata	0.49	33.41%	3.97	0.00%	0.00%	0.00%	0.00%	0.00%	0.00%	0.04%	99.00%	99.50%	99.50%	00.90%	91.79%	0.070%	100.00%	30 days
- '	Teleservices	22.20	97.29%	3.00	0.00%	0.00%	0.00%	0.69%	0.35%	0.35%	0.93%	97.24%	100.00%	100.00%	97.00%	98.00%	0.100%	100.00%	30 days
v	Tamil Nadu		32070	0.00	0.0070	3.5570	5.5570	3.0070	0.0070	2.3070	3.0070	52 170	. 55.5576	. 5 5 . 5 5 7 6	30070	55.5576	33370	. 5 5 . 5 5 7 6	22 44,5
25	Hutch Essar	20.52	99.59%	11 62	0.28%	0.31%	0.33%	1 78%	1.80%	1.85%	1 03%	99.75%	99.99%	99 99%	100.00%	100.00%	0.050%	100.00%	15 days
	. ratori Eddai	20.02	100.00	11.02	0.2070	3.5170	0.0070	1.7070	1.0070	1.55 /6		33.7370	33.3370	00.0070	. 00.00 /0	100.0070	0.00070	100.0070	10 days
26	Aircel	0.10	%	23.00	0.16%	0.10%	0.19%	1.88%	1.64%	1.85%	0.84%	89.20%	NA	NA	NA	NA	0.020%	100.00%	01 day

27	BSNL	0.00	95.24%	9.45	0.90%	0.90%	0.80%	1.90%	2.00%	2.00%	1.10%	96.00%	100.00%	100.00%	91.00%	96.00%	0.000%	100.00%	Nil
	Bharti Airtel																		
28	Limited	0.00	99.51%	4.26	0.30%	0.16%	0.28%	0.27%	0.18%	0.09%	1.42%	95.61%	99.95%	100.00%	95.00%	95.00%	0.080%	100.00%	30 days
	Reliance																		
29	Comm	0.44	99.56%	4.44	0.00%	0.00%	0.00%	0.00%	0.00%	0.00%	0.92%	99.61%	99.50%	99.50%	86.90%	91.79%	0.070%	100.00%	30 days
	Tata																		
30	Teleservices	6.30	99.53%	10.77	0.00%	0.00%	0.00%	0.76%	0.34%	0.34%	0.87%	96.45%	100.00%	100.00%	95.00%	97.00%	0.100%	100.00%	30 days
	B' Circle																		
vi	Kerala																		
	IDEA																		
31	Cellular	21.57		13.87					2.22%		0.77%	99.03%	96.00%	99.00%		94.00%		100.00%	30 days
32	Hutch Essar	15.10		14.27			0.79%			0.42%		98.89%	100.00%	100.00%	90.04%	99.99%	0.081%	100.00%	15 days
33	BSNL	21.29	99.03%	4.26	0.60%	0.20%	0.20%	1.60%	2.20%	1.70%	1.47%	98.26%	99.33%	99.67%	80.42%	86.17%	0.000%	100.00%	30 days
0.4	Bharti Airtel	4 4 00	00 450/	40.00	0.000/	0.4407	0.040/	0 4 407	0.070/	0.000/	4 ====(00.000/	400.000/	400 000/	00 = 40/	00 700/	0.0500/	400.000/	
34	Limited	14.00	99.45%	12.83	0.09%	0.11%	0.21%	0.14%	0.87%	0.33%	1.57%	98.36%	100.00%	100.00%	99.51%	99.76%	0.050%	100.00%	30 days
35	Tata Teleservices	0.00	00 030/	17.66	0.009/	0 000/	0.000/	0.000/	0.00%	0.000/	0 570/	06 00%	100.009/	100.00%	98.00%	98.00%	0.100%	100 000/	20 days
33	Reliance	0.00	99.93%	17.00	0.00%	0.00%	0.00%	0.00%	0.00%	0.00%	0.57%	96.00%	100.00%	100.00%	96.00%	96.00%	0.100%	100.00%	30 days
36	Comm	N 19	99.40%	4.07	0.00%	n nn%	0.00%	n nn%	0.00%	0.00%	በ 76%	99.90%	99.50%	99.50%	86.90%	91.79%	0.080%	100.00%	30 days
		0.10	00.1070	1.07	0.0070	0.0070	0.0070	0.0070	0.0070	0.0070	0.7070	00.0070	00.0070	00.0070	00.0070	01.7070	0.00070	100.0070	oo aayo
vii	Plinian																		
vii	Punjab Spice																		
vii 37	Spice Comm.	5.70	97.45%	10.55	0.26%	0.25%	0.24%	1.65%	1.67%	1.59%	1.37%	96.80%	100.00%	100.00%	94.00%	96.00%	0.034%	100.00%	07 davs
	Spice	5.70	97.45%	10.55	0.26%	0.25%	0.24%	1.65%	1.67%	1.59%	1.37%	96.80%	100.00%	100.00%	94.00%	96.00%	0.034%	100.00%	07 days
	Spice Comm.		97.45%	10.55 13.10			0.24%				1.37% 0.63%	96.80% 98.78%	100.00%	100.00%		96.00% 97.00%		100.00%	07 days
37	Spice Comm. HFCL - CDMA Bharti Airtel																		
37	Spice Comm. HFCL - CDMA		97.69%		0.00%	0.00%		0.00%	0.00%	0.00%									
37	Spice Comm. HFCL - CDMA Bharti Airtel	3.11	97.69% 99.13%	13.10	0.00%	0.00% 0.70%	0.00%	0.00% 0.31%	0.00%	0.00%	0.63%	98.78%	100.00%	100.00%	97.00% 97.91%	97.00%	0.000%	100.00%	NA
37 38 39 40	Spice Comm. HFCL - CDMA Bharti Airtel Limited Hutch Essar	3.11 4.10 2.00	97.69% 99.13% 99.31%	13.10 3.15 10.00	0.00% 0.26% 0.09%	0.00% 0.70% 0.08%	0.00% 0.16% 0.06%	0.00% 0.31% 0.10%	0.00% 0.14% 0.09%	0.00% 0.05% 0.10%	0.63% 1.89% 1.45%	98.78% 99.70% 98.91% 100.00	98.73% 98.99%	99.99% 99.12%	97.00% 97.91% 95.12%	97.00% 98.99% 98.72%	0.000% 0.090% 0.027%	100.00% 100.00% 100.00%	NA 30 days 15 days
37 38 39	Spice Comm. HFCL - CDMA Bharti Airtel Limited Hutch Essar BSNL	3.11 4.10	97.69% 99.13% 99.31%	13.10 3.15	0.00% 0.26% 0.09%	0.00% 0.70% 0.08%	0.00% 0.16% 0.06%	0.00% 0.31% 0.10%	0.00%	0.00%	0.63% 1.89% 1.45%	98.78% 99.70% 98.91%	100.00% 98.73%	100.00% 99.99%	97.00% 97.91%	97.00% 98.99%	0.000%	100.00%	NA 30 days
37 38 39 40 41	Spice Comm. HFCL - CDMA Bharti Airtel Limited Hutch Essar BSNL Reliance	3.11 4.10 2.00 2.03	97.69% 99.13% 99.31% 98.80%	13.10 3.15 10.00 3.70	0.00% 0.26% 0.09% 0.10%	0.00% 0.70% 0.08% 0.20%	0.00% 0.16% 0.06% 0.20%	0.00% 0.31% 0.10% 0.40%	0.00% 0.14% 0.09% 1.80%	0.00% 0.05% 0.10% 0.60%	0.63% 1.89% 1.45% 1.47%	98.78% 99.70% 98.91% 100.00 %	98.73% 98.99% 96.70%	100.00% 99.99% 99.12% 97.60%	97.00% 97.91% 95.12% 93.30%	97.00% 98.99% 98.72% 97.30%	0.000% 0.090% 0.027% 0.050%	100.00% 100.00% 100.00%	NA 30 days 15 days 30 days
37 38 39 40	Spice Comm. HFCL - CDMA Bharti Airtel Limited Hutch Essar BSNL Reliance Comm	3.11 4.10 2.00 2.03	97.69% 99.13% 99.31%	13.10 3.15 10.00	0.00% 0.26% 0.09% 0.10%	0.00% 0.70% 0.08% 0.20%	0.00% 0.16% 0.06%	0.00% 0.31% 0.10% 0.40%	0.00% 0.14% 0.09% 1.80%	0.00% 0.05% 0.10%	0.63% 1.89% 1.45% 1.47%	98.78% 99.70% 98.91% 100.00	98.73% 98.99%	99.99% 99.12%	97.00% 97.91% 95.12%	97.00% 98.99% 98.72%	0.000% 0.090% 0.027% 0.050%	100.00% 100.00% 100.00%	NA 30 days 15 days
37 38 39 40 41 42	Spice Comm. HFCL - CDMA Bharti Airtel Limited Hutch Essar BSNL Reliance Comm Tata	3.11 4.10 2.00 2.03 0.13	97.69% 99.13% 99.31% 98.80% 99.66%	13.10 3.15 10.00 3.70 4.20	0.00% 0.26% 0.09% 0.10% 0.00%	0.00% 0.70% 0.08% 0.20%	0.00% 0.16% 0.06% 0.20%	0.00% 0.31% 0.10% 0.40% 0.00%	0.00% 0.14% 0.09% 1.80% 0.00%	0.00% 0.05% 0.10% 0.60%	0.63% 1.89% 1.45% 1.47% 0.89%	98.78% 99.70% 98.91% 100.00 % 99.55%	98.73% 98.99% 96.70% 99.50%	99.99% 99.12% 97.60% 99.50%	97.00% 97.91% 95.12% 93.30% 86.90%	97.00% 98.99% 98.72% 97.30% 91.79%	0.000% 0.090% 0.027% 0.050% 0.070%	100.00% 100.00% 100.00% 100.00%	NA 30 days 15 days 30 days
37 38 39 40 41 42 43	Spice Comm. HFCL - CDMA Bharti Airtel Limited Hutch Essar BSNL Reliance Comm Tata Teleservices	3.11 4.10 2.00 2.03 0.13	97.69% 99.13% 99.31% 98.80%	13.10 3.15 10.00 3.70 4.20	0.00% 0.26% 0.09% 0.10%	0.00% 0.70% 0.08% 0.20%	0.00% 0.16% 0.06% 0.20%	0.00% 0.31% 0.10% 0.40% 0.00%	0.00% 0.14% 0.09% 1.80% 0.00%	0.00% 0.05% 0.10% 0.60%	0.63% 1.89% 1.45% 1.47%	98.78% 99.70% 98.91% 100.00 % 99.55%	98.73% 98.99% 96.70%	100.00% 99.99% 99.12% 97.60%	97.00% 97.91% 95.12% 93.30% 86.90%	97.00% 98.99% 98.72% 97.30% 91.79%	0.000% 0.090% 0.027% 0.050%	100.00% 100.00% 100.00% 100.00%	NA 30 days 15 days 30 days
37 38 39 40 41 42	Spice Comm. HFCL - CDMA Bharti Airtel Limited Hutch Essar BSNL Reliance Comm Tata Teleservices Haryana	3.11 4.10 2.00 2.03 0.13	97.69% 99.13% 99.31% 98.80% 99.66%	13.10 3.15 10.00 3.70 4.20	0.00% 0.26% 0.09% 0.10% 0.00%	0.00% 0.70% 0.08% 0.20%	0.00% 0.16% 0.06% 0.20%	0.00% 0.31% 0.10% 0.40% 0.00%	0.00% 0.14% 0.09% 1.80% 0.00%	0.00% 0.05% 0.10% 0.60%	0.63% 1.89% 1.45% 1.47% 0.89%	98.78% 99.70% 98.91% 100.00 % 99.55%	98.73% 98.99% 96.70% 99.50%	99.99% 99.12% 97.60% 99.50%	97.00% 97.91% 95.12% 93.30% 86.90%	97.00% 98.99% 98.72% 97.30% 91.79%	0.000% 0.090% 0.027% 0.050% 0.070%	100.00% 100.00% 100.00% 100.00%	NA 30 days 15 days 30 days
37 38 39 40 41 42 43 viii	Spice Comm. HFCL - CDMA Bharti Airtel Limited Hutch Essar BSNL Reliance Comm Tata Teleservices Haryana IDEA	3.11 4.10 2.00 2.03 0.13 0.00	97.69% 99.13% 99.31% 98.80% 99.66% 98.41%	13.10 3.15 10.00 3.70 4.20 8.00	0.00% 0.26% 0.09% 0.10% 0.00%	0.00% 0.70% 0.08% 0.20% 0.00%	0.00% 0.16% 0.06% 0.20% 0.00%	0.00% 0.31% 0.10% 0.40% 0.00%	0.00% 0.14% 0.09% 1.80% 0.00% 0.02%	0.00% 0.05% 0.10% 0.60% 0.00% 0.02%	0.63% 1.89% 1.45% 0.89% 0.72%	98.78% 99.70% 98.91% 100.00 % 99.55% 98.39%	98.73% 98.99% 96.70% 99.50%	99.99% 99.12% 97.60% 99.50%	97.00% 97.91% 95.12% 93.30% 86.90% 87.00%	97.00% 98.99% 98.72% 97.30% 91.79% 90.00%	0.000% 0.090% 0.027% 0.050% 0.070% 0.200%	100.00% 100.00% 100.00% 100.00% 100.00%	NA 30 days 15 days 30 days 30 days 30 days
37 38 39 40 41 42 43 viii	Spice Comm. HFCL - CDMA Bharti Airtel Limited Hutch Essar BSNL Reliance Comm Tata Teleservices Haryana IDEA Cellular	3.11 4.10 2.00 2.03 0.13 0.00	97.69% 99.13% 99.31% 98.80% 99.66% 98.41% 99.97%	13.10 3.15 10.00 3.70 4.20 8.00	0.00% 0.26% 0.09% 0.10% 0.00% 0.00%	0.00% 0.70% 0.08% 0.20% 0.00% 0.00%	0.00% 0.16% 0.06% 0.20% 0.00% 0.00%	0.00% 0.31% 0.10% 0.40% 0.00% 1.26%	0.00% 0.14% 0.09% 1.80% 0.00% 0.02%	0.00% 0.05% 0.10% 0.60% 0.00% 0.02%	0.63% 1.89% 1.45% 0.89% 0.72%	98.78% 99.70% 98.91% 100.00 % 99.55% 98.39% 99.31%	98.73% 98.99% 96.70% 99.50% 100.00%	99.99% 99.12% 97.60% 99.50% 100.00%	97.00% 97.91% 95.12% 93.30% 86.90% 87.00%	97.00% 98.99% 98.72% 97.30% 91.79% 90.00%	0.000% 0.090% 0.027% 0.050% 0.070% 0.200%	100.00% 100.00% 100.00% 100.00% 100.00%	NA 30 days 15 days 30 days 30 days 30 days
37 38 39 40 41 42 43 viii	Spice Comm. HFCL - CDMA Bharti Airtel Limited Hutch Essar BSNL Reliance Comm Tata Teleservices Haryana IDEA	3.11 4.10 2.00 2.03 0.13 0.00 6.00 3.59	97.69% 99.13% 99.31% 98.80% 99.66% 98.41%	13.10 3.15 10.00 3.70 4.20 8.00	0.00% 0.26% 0.09% 0.10% 0.00% 0.80% 0.11%	0.00% 0.70% 0.08% 0.20% 0.00% 0.00% 0.50% 0.09%	0.00% 0.16% 0.06% 0.20% 0.00% 0.00% 0.60% 0.06%	0.00% 0.31% 0.10% 0.40% 0.00% 1.26% 1.93%	0.00% 0.14% 0.09% 1.80% 0.00% 0.02%	0.00% 0.05% 0.10% 0.60% 0.02% 0.90% 1.31%	0.63% 1.89% 1.45% 0.89% 0.72%	98.78% 99.70% 98.91% 100.00 % 99.55% 98.39%	98.73% 98.99% 96.70% 99.50%	99.99% 99.12% 97.60% 99.50%	97.00% 97.91% 95.12% 93.30% 86.90% 87.00% 95.00% 85.20%	97.00% 98.99% 98.72% 97.30% 91.79% 90.00%	0.000% 0.090% 0.027% 0.050% 0.070% 0.200% 0.067% 0.089%	100.00% 100.00% 100.00% 100.00% 100.00%	NA 30 days 15 days 30 days 30 days 30 days

	Bharti Airtel																		
47	Limited	20.30	99.20%	2.90	0.22%	0.56%	0.14%	0.77%	0.18%	0.16%	1.53%	98.42%	98.00%	98.00%	92.00%	95.00%	0.090%	100.00%	30 days
	Reliance																		
48	Comm	1.11	99.29%	4.52	0.00%	0.00%	0.00%	0.00%	0.00%	0.00%	0.91%	99.91%	99.50%	99.50%	86.90%	91.79%	0.070%	100.00%	30 days
	Tata																		
49	Teleservices	8.46	99.96%	8.00	0.00%	0.00%	0.00%	0.50%	0.10%	0.10%	1.04%	97.55%	100.00%	100.00%	86.00%	89.00%	0.100%	100.00%	30 days
ix	UP - W																		
50	Hutch Essar	0.00	99.85%	9.50	0.46%	0.66%	0.51%	0.64%	0.60%	0.50%	1.98%	96.00%	99.23%	99.23%	96.94%	98.99%	0.075%	100.00%	15 days
	IDEA																		
51	Cellular	8.58	99.66%	11.20	0.95%	0.83%	0.88%	1.93%	1.87%	1.86%	1.49%	97.20%	100.00%	100.00%	90.00%	95.00%	0.059%	100.00%	30 days
52	BSNL	0.00	99.00%	14.00	0.80%	0.90%	0.80%	1.40%	1.90%	1.30%	2.90%	98.00%	100.00%	100.00%	90.00%	98.00%	0.000%	NA	NA
	Bharti Airtel																		
53	Limited	21.60	99.10%	8.40	0.38%	0.57%	0.87%	0.91%	0.59%	1.30%	1.57%	96.13%	99.67%	99.74%	95.68%	96.72%	0.100%	100.00%	30 days
	Reliance																		
54	Comm	0.14	99.56%	4.23	0.00%	0.00%	0.00%	0.00%	0.00%	0.00%	0.83%	99.00%	99.50%	99.50%	86.90%	91.79%	0.080%	100.00%	30 days
	Tata																		
55	Teleservices	12.19	97.30%	13.77	0.00%	0.00%	0.00%	0.00%	0.42%	0.42%	1.41%	99.08%	100.00%	100.00%	88.00%	92.00%	0.100%	100.00%	30 days
Х	UP -E																		
	Bharti Airtel																		
56	Limited	8.00		6.39				0.57%			1.91%		99.71%	99.99%	95.01%	96.06%		100.00%	30 days
57	Hutch Essar	0.00	96.82%	9.00	NA	NA	0.38%	NA	NA	1.58%	2.14%	96.61%	99.99%	99.99%	81.86%	95.09%	0.001%	100.00%	15 days
	IDEA																		
58	Cellular	0.00		12.00			0.52%			1.95%	0.37%	99.00%	NA	NA	90.00%	95.00%		100.00%	30 days
59	BSNL	19.00	97.00%	14.00	0.90%	0.80%	0.80%	1.90%	1.80%	1.70%	2.60%	97.00%	84.00%	98.00%	85.00%	96.00%	0.100%	100.00%	30 days
	Reliance																		
60	Comm	0.71	99.52%	4.35	0.00%	0.00%	0.00%	0.00%	0.00%	0.00%	0.94%	98.55%	99.50%	99.50%	86.90%	91.79%	0.050%	100.00%	30 days
	Tata																		
61	Teleservices	3.50	99.76%	9.29	0.00%	0.00%	0.00%	0.00%	0.09%	0.09%	0.19%	98.65%	100.00%	100.00%	91.00%	93.00%	0.200%	100.00%	30 days
хi	Rajasthan																		
62	Hutch Essar	23.16	97.33%	9.81	0.94%	0.89%	0.79%	1.89%	1.78%	1.67%	2.54%	96.77%	98.03%	98.18%	86.25%	97.09%	0.096%	100.00%	15 days
63	BSNL	22.14	97.50%	6.30	0.30%	0.30%	0.40%	1.60%	1.70%	1.60%	2.50%	97.20%	99.70%	100.00%	85.30%	96.30%	0.080%	100.00%	30 days
	IDEA																		
64	Cellular	22.10	98.42%	6.43	NA	0.23%	0.91%	NA	1.18%	1.54%	2.12%	98.11%	NA	NA	87.00%	92.00%	NA	NA	NA
	Bharti Airtel																		
65	Limited	23.20	98.16%	9.00	1.03%	0.67%	0.69%	1.95%	1.60%	1.70%	1.30%	98.31%	99.98%	99.99%	95.75%	97.22%	0.050%	100.00%	30 days
	Reliance																		
66	Comm	0.60	99.52%	4.16	0.00%	0.00%	0.00%	0.00%	0.00%	0.00%	0.90%	98.95%	99.50%	99.50%	86.90%	91.79%	0.060%	100.00%	30 days

	Tata																		
67	Teleservices	8.13	98.10%	4.00	0.00%	0.00%	0.00%	0.53%	0.01%	0.01%	0.89%	97.30%	100.00%	100.00%	92.00%	96.00%	0.100%	100.00%	30 days
68	Shyam Telelink Ltd	0.07	00.000/	6.00	NIA	NIA	0.070/	NIA	NIA	4.000/	0.070/	07.000/	NIA	NA	00 000/	NA	0.0000/	400.000/	NIA
68	Madhya	6.27	98.90%	6.00	NA	NA	0.87%	NA	NA	1.90%	0.87%	97.00%	NA	INA	86.00%	INA	0.090%	100.00%	NA
xii	Pradesh																		
	IDEA																		
69	Cellular	18.36	98.35%	0.62	0.66%	0.66%	1.58%	1.45%	1.41%	8.18%	1.20%	99.10%	100.00%	100.00%	98.53%	99.44%	0.014%	100.00%	30 days
	Reliance		100.00					11.81											
70	Telecom	18.18	%	7.66	0.40%	0.66%	0.21%	%	9.73%	5.34%	1.56%	97.03%	NA	NA	100.00%	100.00%	0.010%	100.00%	1 day
71	BSNL	6.90	97.86%	9.80	0.30%	0.30%	0.30%	0.90%	0.90%	1.10%	1.88%	97.27%	100.00%	100.00%	99.89%	99.27%	0.010%	100.00%	21 days
	Bharti Airtel																		
72	Limited	22.60	96.99%	12.72	0.43%	0.69%	0.64%	1.73%	1.79%	1.01%	1.39%	96.40%	100.00%	100.00%	98.73%	99.31%	0.010%	100.00%	30 days
73	Reliance Comm	0.57	99.57%	4.19	0.00%	0.00%	0.00%	0 00%	0.00%	0.00%	0.97%	99.38%	99.50%	99.50%	86.90%	91.79%	0.080%	100.00%	30 days
70	Tata	0.07	33.07 70	7.10	0.0070	0.00 /0	0.0070	0.0070	0.0070	0.0070	0.57 70	33.3070	33.3070	33.3070	00.0070	31.7370	0.00070	100.0070	oo days
74	Teleservices	1.00	98.11%	4.43	0.00%	0.00%	0.00%	0.00%	0.00%	0.00%	0.82%	99.07%	100.00%	100.00%	94.00%	99.00%	0.170%	100.00%	30 days
	West																		•
xiii	Bengal																		
	Bharti Airtel											100.00							
75	Limited	0.00	95.56%	9.00	3.15%	2.21%	2.30%		1.95%	1.44%	1.75%	%	89.99%	93.45%	86.00%	88.00%	0.120%	100.00%	30 days
70	Reliance	00.50	00.000/	0.50	4.500/	4 500/	0.000/	34.67	00.000/	40.000/	4 000/	00.450/		.	100 000/	400.000/	0.0000/	400.000/	04 1
76	Telecom	23.56			1.50%				20.83%				NA		100.00%			100.00%	01 day
77	BSNL	0.00	98.40%	5.94	0.80%	0.80%	0.80%	1.70%	1.60%	1.70%	2.55%	98.75%	91.00%	98.00%	82.00%	96.00%	0.050%	100.00%	7 days
78	Tata Teleservices	21 12	97.75%	14.03	0.00%	0 00%	0.00%	0.58%	0.70%	0.70%	1.32%	98.57%	94.00%	94.00%	82.00%	82 00%	0.100%	100.00%	30 days
70	Reliance	21.10	31.1370	14.00	0.0070	0.00 /0	0.0070	0.5070	0.7070	0.7070	1.52 /0	30.37 /0	34.0070	34.0070	02.0070	02.0070	0.10076	100.0070	30 days
79	Comm	0.90	99.59%	4.11	0.00%	0.00%	0.00%	0.00%	0.00%	0.00%	1.19%	98.58%	99.50%	99.50%	86.90%	91.79%	0.050%	100.00%	30 days
80	Hutch Essar	0.00	99.97%	14.50			0.48%		0.84%	0.76%	0.82%	96.00%	100.00%	100.00%	93.67%	98.76%	0.087%	100.00%	15 days
81	Dishnet	0.00		8.00			0.95%		0.98%		0.67%	99.67%	88.00%	NA	97.00%	NA		100.00%	30 days
	C' Circle																		
	Himachal																		
xiv	Pradesh																		
	Bharti Airtel																		
82	Limited	6.90	98.93%	3.07	0.25%	0.43%	0.16%	1.41%	0.15%	0.12%	1.83%	97.78%	98.30%	98.40%	99.50%	99.90%	0.020%	100.00%	30 days
00	IDEA	0.00	00.4004	0.00	0.0001	0.0001	0.000/	0.000	0.0701	4.0707	4 0001	00 000/			05.0007	00.000/			
83	Cellular	0.00		9.80			0.20%				1.36%		NA	NA	95.00%	99.00%	NA	NA	NA
84	Reliance	7.25	98.30%	8.01	1.01%	1.00%	1.01%	7.18%	5.00%	4.37%	2.44%	96.45%	NA	NA	98.00%	100.00%	Nil	NA	NA

	Telecom																		
85	BSNL	2.80	97.40%	5.60	0.70%	0.80%	0.60%	1.70%	1.80%	1.90%	2.00%	97.30%	99.20%	99.40%	80.40%	95.20%	0.000%	NA	NA
	Reliance																		
86	Comm	0.77	99.15%	4.15	0.00%	0.00%	0.00%	0.00%	0.00%	0.00%	0.81%	99.33%	99.50%	99.50%	86.90%	91.79%	0.020%	100.00%	30 days
	Tata																		
87	Teleservices	3.40	98.34%	12.00	0.00%	0.00%	0.00%	0.02%	0.02%	0.02%	0.84%	97.47%	100.00%	100.00%	92.00%	93.00%	0.100%	100.00%	30 days
χv	Bihar																		
	Reliance							17.47											
88	Telecom	18.47		7.91			0.98%		15.88%		1.73%		NA	NA	80.00%	95.00%		NA	NA
89	BSNL	21.00	98.00%	10.50	0.80%	0.80%	0.70%	1.40%	1.50%	1.50%	1.50%	98.50%	88.00%	96.00%	88.00%	96.00%	0.050%	100.00%	30 days
	Reliance																		
90	Comm	0.71	99.64%	4.31	0.00%	0.00%	0.00%	0.00%	0.00%	0.00%	0.79%	99.05%	99.50%	99.50%	86.90%	91.79%	0.050%	100.00%	30 days
0.4	Bharti Airtel		00 000/	40.00		. =00/	0.040/	4 700/	0.000/	4 500/	4 000/	00 000/	00 700/	00.000/	00 000/	00.070/	0.0700/	400.000/	00.1
91	Limited	9.25	98.20%	13.00	7.55%	3.79%	3.91%	4.79%	2.22%	1.58%	1.90%	98.23%	93.70%	98.99%	92.20%	93.97%	0.070%	100.00%	30 days
92	Tata Teleservices	23.00	96.58%	12.53	0.009/	0.000/	0.00%	0.000/	0.00%	0.009/	0.65%	96.15%	95.00%	95.00%	84.00%	94.000/	0.100%	100.00%	30 days
	Orissa	23.00	90.5676	12.00	0.00 /6	0.00 /6	0.00 /6	0.00 /6	0.00 /6	0.00 /6	0.05 /6	90.1370	95.00 /6	95.0076	04.00 /6	04.00 /6	0.10076	100.00 /6	30 days
xvi	Reliance							40.00											
93	Telecom	6.01	99.17%	7.31	1 15%	0 66%	0.21%	19.33 %		2 78%	2.14%	99.06%	NA	NA	95.67%	100.00%	0.000%	100.00%	NA
94	BSNL	6.00	98.00%	11.00				1.90%	2.00%		1.86%	97.00%	97.00%	98.00%	96.00%	99.00%	0.030%	100.00%	Nil
34	Bharti Airtel	0.00	30.0070	11.00	1.0070	1.00 /0	0.3070	1.30 /0	2.0070	1.30 /6	1.0070	37.0070	37.0070	30.0070	30.0070	33.0070	0.03070	100.0076	1411
95	Limited	0.00	98.10%	9.00	2.98%	1.99%	0.99%	1.57%	1.06%	1.15%	0.96%	96.80%	96.80%	100.00%	95.28%	97.41%	0.040%	100.00%	30 days
	Reliance			3100						1110,0	010010		0010070				0101070	10010070	55 333,5
96	Comm	0.50	99.73%	4.42	0.00%	0.00%	0.00%	0.00%	0.00%	0.00%	0.88%	99.68%	99.50%	99.50%	86.90%	91.79%	0.090%	100.00%	30 days
	Tata																		
97	Teleservices	0.00	97.68%	13.00	0.00%	0.00%	0.00%	0.51%	0.42%	0.42%	1.12%	97.81%	95.00%	95.00%	83.00%	83.00%	0.100%	100.00%	30 days
98	Dishnet	0.00	98.51%	8.00	0.98%	0.99%	0.99%	0.99%	0.99%	0.99%	0.75%	99.70%	94.00%	NA	92.00%	NA	0.000%	100.00%	NA
xvii	Assam																		
	Bharti Airtel																		
99	Limited	2.06	96.80%	8.00	0.96%	0.66%	0.66%	0.91%	0.88%	0.90%	0.88%	96.00%	100.00%	100.00%	83.00%	97.00%	0.010%	100.00%	30 days
100	BSNL	3.25	98.00%	13.00	0.50%	0.90%	0.80%	1.80%	1.80%	1.80%	2.80%	98.00%	98.00%	100.00%	81.00%	95.00%	0.010%	100.00%	30 days
	Reliance																		
101	Telecom	12.80	96.70%	7.54	0.97%	0.46%	0.61%	4.70%	4.14%	3.63%	0.81%	95.10%	NA	NA	80.00%	95.00%	0.020%	100.00%	NA
102	Dishnet	0.00	98.19%	8.00	0.77%	0.80%	0.66%	0.75%	0.83%	0.75%	0.67%	99.75%	96.00%	NA	97.00%	NA	0.010%	100.00%	30 days
xviii	J & K																		
103	BSNL	0.00	98.00%	10.00	0.80%	0.90%	0.80%	1.80%	1.80%	1.80%	1.30%	98.00%	82.00%	95.00%	80.50%	96.00%	0.050%	100.00%	27 days
104	Bharti Airtel	14.50	98.70%	3.00	0.93%	0.35%	0.60%	0.48%	0.37%	0.73%	1.68%	96.82%	99.99%	100.00%	95.87%	97.85%	0.070%	100.00%	30 days

	Limited																		
105	Dishnet	0.00	97.61%	8.00	0.96%	0.80%	0.95%	0.99%	0.98%	1.00%	0.77%	99.80%	100.00%	100.00%	98.00%	NA	0.080%	100.00%	30 days
xix	NE																		
106	BSNL	13.00	96.00%	13.00	0.40%	0.50%	0.80%	1.50%	1.40%	1.50%	2.00%	96.00%	84.00%	95.00%	86.00%	96.00%	0.000%	100.00%	30 days
107	Bharti Airtel Limited	2.40	97.13%	8.00	0.91%	0.73%	0.93%	0.72%	0.72%	0.92%	1.20%	97.30%	98.00%	100.00%	100.00%	100.00%	0.010%	100.00%	30 days
108	Reliance Telecom	0.00	98.00%	7.73	1.67%	1.00%	3.08%	7.30%	6.79%	7.79%	1.64%	96.92%	NA	NA	80.00%	95.00%	0.030%	100.00%	NA
109	Dishnet	0.00	97.95%	8.00	0.77%	0.82%	0.82%	0.84%	0.88%	0.79%	0.65%	99.30%	100.00%	100.00%	100.00%	100.00%	0.000%	100.00%	NA
	METRO																		
XX	Delhi																		
110	Bharti Airtel Limited	0.00	98.74%	13.70	0.31%	0.39%	0.28%	0.05%	0.08%	0.05%	1.29%	98.32%	99.98%	99.99%	95.99%	97.36%	0.080%	100.00%	30 days
111	Hutch Essar	0.00	99.00%	8.04	0.01%	0.01%	0.01%	0.03%	0.03%	0.03%	1.19%	97.59%	99.71%	99.81%	78.77%	90.91%	0.070%	100.00%	15 days
112	MTNL	0.00	95.50%	13.00	NA	1.63%	1.71%	NA	1.53%	1.43%	2.00%	96.09%	99.00%	99.00%	91.80%	94.40%	0.090%	100.00%	30 days
113	IDEA Cellular	0.00	98.98%	8.00	0.58%	0.88%	0.71%	1.91%	1.86%	1.79%	0.70%	97.10%	100.00%	100.00%	92.00%	97.00%	0.004%	100.00%	30 days
114	Tata Teleservices	0.00	98.10%	10.39	0.00%	0.00%	0.00%	0.15%	0.05%	0.05%	0.63%	96.01%	100.00%	100.00%	86.00%	90.00%	0.200%	100.00%	30 days
115	Reliance Comm	0.00	99.78%	4.25	0.00%	0.00%	0.00%	0.00%	0.00%	0.00%	0.54%	99.09%	99.50%	99.50%	86.90%	91.79%	0.060%	100.00%	30 days
xxi	Mumbai																		
116	BPL Mobile	1.52	99.36%	11.03	0.87%	0.33%	0.46%	3.13%	3.54%	3.22%	1.58%	98.94%	99.04%	NA	86.26%	89.77%	0.090%	100.00%	40 days
117	Hutch Essar	0.00	98.10%	10.00	0.63%	0.80%	0.83%	1.47%	1.87%	1.57%	1.87%	95.58%	99.80%	99.76%	93.24%	97.40%	0.018%	100.00%	15 days
118	MTNL	0.00	96.38%	10.00	0.85%	0.88%	0.91%	1.79%	1.89%	1.91%	1.86%	96.19%	83.00%	97.00%	84.00%	97.00%	0.048%	100.00%	30 days
119	Bharti Airtel Limited	0.00	99.24%	2.90	0.36%	0.26%	0.43%	0.82%	0.72%	0.77%	1.10%	95.03%	99.97%	99.99%	96.86%	98.57%	0.020%	100.00%	30 days
120	Reliance Comm	0.00	99.50%	3.88	0.00%	0.00%	0.00%	0.00%	0.00%	0.00%	0.76%	99.43%	99.50%	99.50%	86.90%	91.79%	0.080%	100.00%	30 days
121	Tata Teleservices	14.53	98.49%	13.00	0.00%	0.00%	0.00%	0.00%	0.00%	0.00%	0.32%	95.89%	100.00%	100.00%	67.33%	72.33%	0.480%	97.96%	NA
xxii	Chennai																		
122	Aircel Cellular Ltd	0.00	98.40%	13.50	1.00%	0.90%	0.30%	2.00%	1.90%	2.00%	0.77%	95.00%	95.00%	100.00%	84.00%	100.00%	0.100%	100.00%	30 days
123	Bharti Airtel Limited	0.00	98.76%	14.44	0.23%	0.20%	0.25%	0.30%	0.41%	0.15%	0.52%	95.21%	99.96%	99.99%	92.00%	98.00%	0.090%	100.00%	30 days
124	Hutch Essar	0.00	99.80%	11.11	0.03%	0.05%	0.06%	0.92%	0.99%	1.01%	0.95%	99.50%	100.00%	100.00%	98.82%	99.27%	0.023%	100.00%	15 days

Ì			1									100.00		ĺ					
125	BSNL	0.00	98.70%	10.00	0.10%	0.20%	0.20%	1.10%	1.50%	1.20%	0.90%	%	100.00%	100.00%	73.00%	80.00%	0.010%	100.00%	30 days
	Reliance																		
126	Comm	0.00	99.64%	3.85	0.00%	0.00%	0.00%	0.00%	0.00%	0.00%	0.49%	99.51%	99.50%	99.50%	86.90%	91.79%	0.060%	100.00%	30 days
	Tata																		
127	Teleservices	0.00	99.69%	13.17	0.00%	0.00%	0.00%	0.02%	0.00%	0.00%	0.67%	96.19%	100.00%	100.00%	95.00%	97.00%	0.100%	100.00%	30 days
xxiii	Kolkatta																		
	Bharti Airtel																		
128	Limited	0.70	96.31%	9.00	0.20%	0.25%	0.32%	0.30%	0.29%	0.29%	1.00%	96.76%	93.34%	94.87%	85.49%	87.83%	0.010%	100.00%	30 days
129	Hutch Essar	0.00	99.87%	14.50	0.41%	0.38%	0.42%	0.52%	1.16%	1.44%	0.85%	97.83%	100.00%	100.00%	87.00%	97.76%	0.079%	100.00%	15 days
130	BSNL	0.00	96.60%	11.10	0.40%	0.70%	0.70%	1.70%	1.90%	1.70%	0.20%	98.70%	95.00%	99.00%	64.00%	78.00%	0.040%	100.00%	30 days
	Reliable																		
131	Internet. Ser.	0.00	99.33%	8.17	0.60%	0.80%	0.30%	2.80%	2.10%	0.40%	1.22%	98.40%	NA	94.30%	98.80%	NA	0.000%	NA	NA
	Tata																		
132	Teleservices	17.00	97.30%	8.73	0.00%	0.00%	0.00%	0.14%	0.07%	0.07%	0.63%	96.71%	94.00%	94.00%	87.00%	87.00%	0.100%	100.00%	30 days
	Reliance																		
133	Comm	0.00	99.52%	3.86	0.00%	0.00%	0.00%	0.00%	0.00%	0.00%	0.59%	99.32%	99.50%	99.50%	86.90%	91.79%	0.070%	100.00%	30 days
	Service Providers	not me	eting the be	enchmarks	NA=D	ata not a	available	N/A	p = Not Ap	plicable									

Annex 5.3

Quality of Service Performance for ISPs

S. No.	Name of the Service Provider		Service Activation time	Time to Access	Access Probability in 1 st attempt (in %)	Access Probability in 2 nd attempt (in %)	Access Probability in 3rd attempt (in %)	ISP Node unavailability	Grade of Service (QoS)	Mean time to Restore of faults resulting as per subscriber complaints	
	TRAI Benchmarks		6 hrs	30 sec	80	90	99	30 min	1:100	3 days	
1	Bharat Sanchar Nigam Ltd.		0-4 hrs	15-30 sec	90	95	100	Nil	1:100	0-4 hrs	
	Delhi		Online	30 sec	99.69	99.99		N.R.	0.01	5 min	
2	MTNL	Mumbai	Immediate	26 sec	100			N.R.	0.005	15 min	
3	Sify Ltd.		3 mins	30 sec	90	95	99	20 min	0.005	4 hrs	
4	Bharti Airtel Ltd. (Bharti Televentures Ltd.)		5 min (online)	30-35 sec	99.8	100	100	Nil	1:100	2 hrs	
5	Reliance Communications Infrastructure Ltd.		Online	<25 sec	98	100		N.R.	N.R.	<45 mins	
6	VSNL		2-4 hrs	30 sec	80	90	99	Nil	Not provided by BSO	10-15 min	
7	YOU Telecom India Pvt. Ltd. (BG Broadband)		2 min (Online)	20 sec	98	99	100	Nil	Not provided by BSO	28 hrs	
8	Hathway Cable & Datacom Pvt. Ltd.*		-	-	-	-	-	-	-	-	
9	Data Infosys		2-3 min	20-25 sec	95	97	99	30 min	1:100	15 min	
10	HCL Infinet	HCL Infinet Ltd.		26 sec	99.4	99.2	99.5	26 min	1:200	17-19 hrs	
11	Asianet Sat Communica		Immediate	10 sec	98	99	100	<1 Hr	1 in 500	2:05 Hrs	
12	HFCL Infot	Infotel Ltd. N.R.		30 sec	98.2	99.2	100	-	0.85 in 100	6.2 min	
13	IceNet.Net.	let.Net.Ltd. 2 hrs		20 sec	85	95	100	Nil	1:100	1 hr	
14	Tata Telese (Maharasht (Hughes Te	ra) Ltd.	-	25 sec	99	Nil	Nil	N.R.	1:1000	1 hr	
15	Shyam Inte Services P		5 min	20 sec	98.5	99.5	99.99	15 min	1%	1.5 hrs	
16	Fascel Ltd.	*	-	-	-	-	-	-	-	-	
17	Hughes Es		-	-	-	-	-	-	-	148.5 min	
18	WWW Communications Ltd.		4-5 mins		87	96	99	190 min	N.R.	10-15 min	
19	Spectra Net Ltd.*		-	-	-	-	-	-	-	3 hrs	
20	Broadband (I) Pvt. Ltd.		-	-	-	-	-	-	-	3 hrs	

NOTE:

*are not providing Internet Access on Dial Up. The Internet Access is provided through Cable TV/OFC (Hathway Cable & Data Pvt. Ltd.), Mobile via WAP setup (Fascal Ltd), on VSAT (Hughes Escorts), OFC (Spectra Net Ltd), and Cable TV (Broadband Pacenet (I) Pvt. Ltd.These ISPs have been included in Top 20 on the basis of Total Number of Subscribers.

N.R.: Not Reported

The parameters, which are below the benchmarks, are indicated in the bold and shaded. Information regarding QoS of ISP has been received from all top 20 ISPs. It is observed that most of the ISPs are able to meet the benchmarks, barring one or two cases.